

Lane County

Tax Distribution Detail

For June 16-30, 2023

Funds Distributed on July 14, 2023





To all Lane County Taxing Districts:

Below is a summary, and detailed documents, showing the amount paid to your district either by LGIP deposit or by ACH on July 14, 2023 for taxes collected 6-16-23 through 6-30-23.

The summary sheets are in alphabetical order however you may notice we have combined information for those of you who collect for multiple districts.

To find your detailed Fund Revenue Distribution sheet(s), please do a search (**Ctrl+F**) for your specific identifying fund-code located to the left of your district name. If you need to search for multiple districts, utilize Adobe's prior screen navigation keyboard shortcut (**Alt + Left Arrow**) which acts as a browser "back" button.

These reports are also available on our website at https://lanecounty.org/cms/One.aspx?
portalId=3585881&pageId=4082568

If you have any questions please contact:

- Kozue Perrault at kozue.perrault@lanecountyor.gov
- Seth Tilton at seth.m.tilton@lanecountyor.gov

^{*}Please note: Since early 2017, Lane County has posted all tax distribution reports online. Please note that Lane County will no longer be providing year end summary reports. All distribution information will be available at our website anytime. Please contact us if you need any assistance navigating to our website or obtaining your districts detailed information.



Fund-Code 45-4114	<u>District Name</u> Alsea School District 7J	Tax Distribution 7.45	CG UR Taxes	Total 7.45
60-6004	Bailey Spencer Rural Fire Protection District	87.51		87.51
45-4052 47-4521	Bethel School District Bethel School District 52 Bond	11,268.41 3,537.90		11,268.41 3,537.90
45-4090	Blachly School District	210.48		210.48
67-6705	Blue River Water District	12.10		12.10
50-5005	City of Coburg	485.37		485.37
50-5006	Coburg Urban Renewal	233.69		233.69
50-5010	City of Cottage Grove	3,014.75	0.05	3,014.80
50-5015 50-5160	City of Creswell Creswell Urban Renewal	642.72 15.02		642.72 15.02
50-5030	City of Eugene	77,841.57		77,841.57
50-5031	Eugene Urban Renewal Downtown	1,513.64		1,513.64
50-5033	Eugene Urban Renewal Riverfront	1,696.62		1,696.62
50-5035	City of Florence	1,732.68		1,732.68
50-5040	City of Junction City	1,751.77		1,751.77
50-5045	City of Lowell	97.29		97.29
50-5050	City of Oakridge	680.73		680.73
50-5055	City of Springfield	20,942.92		20,942.92
50-5057	Glenwood Urban Renewal Dist.	654.75		654.75
50-5056	Springfield Downtown UR	532.37		532.37
81-8101	LC Metropolitan WW Service District	0.10		0.10
50-5060	City of Veneta	1,032.67		1,032.67
50-5065	City of Westfir	80.84		80.84
60-6008	Coburg Rural Fire Protection District	416.77		416.77
62-6008	Coburg Rural Fire Protection District - BOND	3.77		3.77
45-4040	Creswell School District 40	3,306.61		3,306.61
67-6707	Creswell Water Control District	2.32		2.32
45-4066	Crow-Applegate-Lorane School District 66	1,188.22		1,188.22
05-0000	Lane Education Service District	4,975.73	0.00	4,975.73
45-4071	Lowell School District 71	983.41		983.41
45-4079	Marcola School District 79J	843.14		843.14
68-9010	Dearborn Island Water Control	1.69		1.69
60-6020	Dexter Rural Fire Protection District	236.01		236.01
74-0000	Dexter Sanitary Dist.	7.94		7.94



45-4004 Eugene School District 4J 81,709.30 81,70 69-6925 Fern Ridge Library District 430.14 43 45-4028 Fern Ridge School District 28J 4,348.81 4,34 68-6830 Fertile District Improvement 0.81 50-5043 Florence Urban Renewal 343.79 34 67-6710 Glenwood Water District 108.62 10 60-6032 Goshen Rural Fire Protection District 250.79 25 60-6048 Pleasant Hill Rural Fire Protection District 250.79 25 45-4155 Harrisburg School District 7 126.56 12 47-4111 HARRISBURG SCHOOL DISTRICT 37.63 3 60-6034 Hazeldell Fire District 99.73 9 67-6715 Heceta Water District 43.00 60-6034 Junction City Rural Fire Protection District 853.73 85 45-4069 Junction City School District 69 4,719.79 4,71 68-6835 Junction City Water Control District 59ECIAL 21.22 2 69-6039	Fund-Code	District Name	Tax Distribution	CG UR Taxes	<u>Total</u>
69-6925 Fern Ridge Library District 430.14 43 45-4028 Fern Ridge School District 28J 4,348.81 4,34 68-6830 Fertile District Improvement 0.81 50-5043 Florence Urban Renewal 343.79 34 67-6710 Glenwood Water District 108.62 10 60-6032 Goshen Rural Fire Protection District 361.82 36 60-6048 Pleasant Hill Rural Fire Protection District 250.79 25 45-4155 Harrisburg School District 7 126.56 12 47-4111 HARRISBURG SCHOOL DISTRICT 37.63 3 60-6034 Hazeldell Fire District 99.73 9 67-6715 Heceta Water District 853.73 85 45-4069 Junction City Rural Fire Protection District 853.73 85 45-409 Junction City Water Control District 175.83 17 68-6835 Junction City Water Control District 175.83 17 48-4180 Lane Community College 20,696.03 0.00 20,696	60-6028	Eugene Rural Fire Protection District	238.04		238.04
45-4028 Fern Ridge School District 28J 4,348.81 4,34 68-6830 Fertile District Improvement 0.81 50-5043 Florence Urban Renewal 343.79 34 67-6710 Glenwood Water District 108.62 10 60-6032 Goshen Rural Fire Protection District 361.82 36 60-6048 Pleasant Hill Rural Fire Protection District 250.79 25 45-4155 Harrisburg School District 37.63 3 47-4111 HARRISBURG SCHOOL DISTRICT 37.63 3 60-6034 Hazeldell Fire District 99.73 9 60-67-6715 Heceta Water District 4.30 60-6034 Hazeldell Fire District 853.73 85 45-4069 Junction City Rural Fire Protection District 853.73 85 45-4069 Junction City Water Control District 175.83 17 68-6835 Junction City Water Control District 175.83 17 68-6836 Junction City Water Control District 74.64 7 48-4180 <t< td=""><td>45-4004</td><td>Eugene School District 4J</td><td>81,709.30</td><td></td><td>81,709.30</td></t<>	45-4004	Eugene School District 4J	81,709.30		81,709.30
68-6830 Fertile District Improvement 0.81 50-5043 Florence Urban Renewal 343.79 34 67-6710 Glenwood Water District 108.62 10 60-6032 Goshen Rural Fire Protection District 361.82 36 60-6048 Pleasant Hill Rural Fire Protection District 250.79 25 45-4155 Harrisburg School District 37.63 3 60-6034 Hazeldell Fire District 99.73 9 67-6715 Heceta Water District 4.30 60-6036 Junction City Rural Fire Protection District 853.73 85 45-4069 Junction City School District 69 4,719.79 4,71 68-6835 Junction City Water Control District 175.83 17 68-6836 Junction City Water Control District 74.64 7 48-4180 Lane Community College 20,696.03 0.00 20,69 24-1789 LANE COUNTY General Fund 2,866.30 0.02 2,8,86 24-1900 LANE COUNTY General Fund (Late file penalty) 265.12	69-6925	Fern Ridge Library District	430.14		430.14
50-5043 Florence Urban Renewal 343.79 34 67-6710 Glenwood Water District 108.62 10 60-6032 Goshen Rural Fire Protection District 361.82 36 60-6048 Pleasant Hill Rural Fire Protection District 250.79 25 45-4155 Harrisburg School District 7 126.56 12 47-4111 HARRISBURG SCHOOL DISTRICT 37.63 3 60-6034 Hazeldell Fire District 99.73 9 67-6715 Heceta Water District 4.30 60-6036 Junction City Rural Fire Protection District 853.73 85 45-4069 Junction City School District 69 4,719.79 4,71 68-6835 Junction City Water Control District 175.83 17 68-6836 Junction City Water Control District 74.64 7 48-4180 Lane Corea Rural Fire Protection District 74.64 7 48-4180 Lane County General Fund 28,863.00 0.00 20,69 24-1789 LANE COUNTY General Fund 28,863.00 0.02 </td <td>45-4028</td> <td>Fern Ridge School District 28J</td> <td>4,348.81</td> <td></td> <td>4,348.81</td>	45-4028	Fern Ridge School District 28J	4,348.81		4,348.81
67-6710 Glenwood Water District 108.62 10 60-6032 Goshen Rural Fire Protection District 361.82 36 60-6048 Pleasant Hill Rural Fire Protection District 250.79 25 45-4155 Harrisburg School District 7 126.56 12 47-4111 HARRISBURG SCHOOL DISTRICT 37.63 3 60-6034 Hazeldell Fire District 99.73 9 67-6715 Heceta Water District 4.30 60-6036 Junction City Rural Fire Protection District 853.73 85 45-4069 Junction City Water Control District 175.83 17 68-6835 Junction City Water Control District 175.83 17 68-6836 Junction City Water Control District 21.22 2 60-6039 Lake Creek Rural Fire Protection District 74.64 7 48-4180 Lane Community College 20,696.03 0.00 20,696 24-1789 LANE COUNTY General Fund 28,863.00 0.02 28,86 24-1900 LANE COUNTY General Fund (Late file penalty) </td <td>68-6830</td> <td>Fertile District Improvement</td> <td>0.81</td> <td></td> <td>0.81</td>	68-6830	Fertile District Improvement	0.81		0.81
60-6032 Goshen Rural Fire Protection District 361.82 36 60-6048 Pleasant Hill Rural Fire Protection District 250.79 25 45-4155 Harrisburg School District 126.56 12 47-4111 HARRISBURG SCHOOL DISTRICT 37.63 3 60-6034 Hazeldell Fire District 99.73 9 67-6715 Heceta Water District 4.30 60-6036 Junction City Rural Fire Protection District 853.73 85 45-4069 Junction City School District 69 4,719.79 4,71 68-6835 Junction City Water Control District 175.83 17 68-6836 Junction City Water Control District 7 48-4180 21.22 2 60-6039 Lake Creek Rural Fire Protection District 74.64 7 7 48-4180 Lane Community College 20,696.03 0.00 20,69 24-1789 LANE COUNTY General Fund 28,863.00 0.02 28,86 290-1706 Lane County Local Option 11,786.37 11,78 36-	50-5043	Florence Urban Renewal	343.79		343.79
60-6048 Pleasant Hill Rural Fire Protection District 250.79 25 45-4155 Harrisburg School District 7 126.56 12 47-4111 HARRISBURG SCHOOL DISTRICT 37.63 3 60-6034 Hazeldell Fire District 99.73 9 67-6715 Heceta Water District 4.30 60-6036 Junction City Rural Fire Protection District 853.73 85 45-4069 Junction City School District 69 4,719.79 4,71 68-6835 Junction City Water Control District 175.83 17 68-6836 Junction City Water Control District 74.64 7 48-4180 Lane Community College 20,696.03 0.00 20,69 24-1789 LANE COUNTY General Fund 28,863.00 0.02 28,86 24-1900 LANE COUNTY General Fund (Late file penalty) 265.12 26 290-1706 Lane County Local Option 11,786.37 11,78 36-1076 Lane County General Obligation Bonds 172.14 17 56-0000 CAFR Interest Tier 1 <	67-6710	Glenwood Water District	108.62		108.62
45-4155 Harrisburg School District 7 126.56 12 47-4111 HARRISBURG SCHOOL DISTRICT 37.63 3 60-6034 Hazeldell Fire District 99.73 9 67-6715 Heceta Water District 4.30 85 60-6036 Junction City Rural Fire Protection District 853.73 85 45-4069 Junction City School District 69 4,719.79 4,71 68-6835 Junction City Water Control District 175.83 17 68-6836 Junction City Water Control District 21.22 2 60-6039 Lake Creek Rural Fire Protection District 74.64 7 48-4180 Lane Community College 20,696.03 0.00 20,69 24-1789 LANE COUNTY General Fund 28,863.00 0.02 28,86 24-1900 LANE COUNTY General Fund (Late file penalty) 265.12 26 24-1901 Lane County Local Option 11,786.37 11,78 36-1706 Lane County General Obligation Bonds 172.14 117 56-0001 CAFR Interest Tier 1	60-6032	Goshen Rural Fire Protection District	361.82		361.82
47-4111 HARRISBURG SCHOOL DISTRICT 37.63 3 60-6034 Hazeldell Fire District 99.73 9 67-6715 Heceta Water District 4.30	60-6048	Pleasant Hill Rural Fire Protection District	250.79		250.79
60-6034 Hazeldell Fire District 99.73 9 67-6715 Heceta Water District 4.30 60-6036 Junction City Rural Fire Protection District 853.73 85 45-4069 Junction City School District 69 4,719.79 4,71 68-6835 Junction City Water Control District 175.83 17 68-6836 Junction City Water Control District 21.22 2 60-6039 Lake Creek Rural Fire Protection District 74.64 7 48-4180 Lane Community College 20,696.03 0.00 20,696 24-1789 LANE COUNTY General Fund 28,863.00 0.02 28,86 24-1900 LANE COUNTY General Fund (Late file penalty) 265.12 26 290-1706 Lane County Local Option 11,786.37 11,78 36-1706 Lane County General Obligation Bonds 172.14 17 56-0001 CAFR Interest Tier 1 36,586.53 36,56 56-0001 CAFR Interest Tier 2 12,470.73 12,47 24-1001 REFUNDS & OVER/SHORT 3	45-4155	Harrisburg School District 7	126.56		126.56
67-6715 Heceta Water District 4.30 60-6036 Junction City Rural Fire Protection District 853.73 85 45-4069 Junction City School District 69 4,719.79 4,71 68-6835 Junction City Water Control District 175.83 17 68-6836 Junction City Water Control District-SPECIAL 21.22 2 60-6039 Lake Creek Rural Fire Protection District 74.64 7 48-4180 Lane Community College 20,696.03 0.00 20,69 24-1789 LANE COUNTY General Fund 28,863.00 0.02 28,86 24-1900 LANE COUNTY General Fund (Late file penalty) 265.12 26 290-1706 Lane County Local Option 11,786.37 11,78 36-1706 Lane County General Obligation Bonds 172.14 17 56-0000 CAFR Interest Tier 1 36,568.53 36,56 56-0001 CAFR Interest Tier 2 12,470.73 12,47 24-1000 PREPAYMENTS 17,892.90 17,89 24-1001 REFUNDS & OVER/SHORT <t< td=""><td>47-4111</td><td>HARRISBURG SCHOOL DISTRICT</td><td>37.63</td><td></td><td>37.63</td></t<>	47-4111	HARRISBURG SCHOOL DISTRICT	37.63		37.63
60-6036 Junction City Rural Fire Protection District 853.73 85 45-4069 Junction City School District 69 4,719.79 4,71 68-6835 Junction City Water Control District 175.83 17 68-6836 Junction City Water Control District 21.22 2 60-6039 Lake Creek Rural Fire Protection District 74.64 7 48-4180 Lane Community College 20,696.03 0.00 20,69 24-1789 LANE COUNTY General Fund 28,863.00 0.02 28,86 24-1900 LANE COUNTY General Fund (Late file penalty) 265.12 26 290-1706 Lane County Local Option 11,786.37 11,78 36-1706 Lane County General Obligation Bonds 172.14 17 56-0000 CAFR Interest Tier 1 36,568.53 36,56 56-0001 CAFR Interest Tier 2 12,470.73 12,47 24-1000 PREPAYMENTS 17,892.90 17,89 24-0000 LC - REVENUE 3,648.60 3,648.60 24-0010 Lane County Misc Fees </td <td>60-6034</td> <td>Hazeldell Fire District</td> <td>99.73</td> <td></td> <td>99.73</td>	60-6034	Hazeldell Fire District	99.73		99.73
45-4069 Junction City School District 69 4,719.79 4,71 68-6835 Junction City Water Control District 175.83 17 68-6836 Junction City Water Control District 21.22 2 60-6039 Lake Creek Rural Fire Protection District 74.64 7 48-4180 Lane Community College 20,696.03 0.00 20,69 24-1789 LANE COUNTY General Fund 28,863.00 0.02 28,86 24-1900 LANE COUNTY General Fund (Late file penalty) 265.12 26 290-1706 Lane County Local Option 11,786.37 11,78 36-1706 Lane County General Obligation Bonds 17.214 17 56-0000 CAFR Interest Tier 1 36,568.53 36,56 56-0001 CAFR Interest Tier 2 12,470.73 12,47 24-1000 PREPAYMENTS 17,892.90 17,89 24-1001 REFUNDS & OVER/SHORT 380,429.05 380,42 24-0000 LC - REVENUE 3,648.60 3,64 24-0109 Lane County Misc Fees 4,58	67-6715	Heceta Water District	4.30		4.30
68-6835 Junction City Water Control District 175.83 17 68-6836 Junction City Water Control District-SPECIAL 21.22 2 60-6039 Lake Creek Rural Fire Protection District 74.64 7 48-4180 Lane Community College 20,696.03 0.00 20,69 24-1789 LANE COUNTY General Fund 28,863.00 0.02 28,86 24-1900 LANE COUNTY General Fund (Late file penalty) 265.12 26 290-1706 Lane County Local Option 11,786.37 11,78 36-1706 Lane County General Obligation Bonds 172.14 17 56-0000 CAFR Interest Tier 1 36,568.53 36,56 56-0001 CAFR Interest Tier 2 12,470.73 12,47 24-1000 PREPAYMENTS 17,892.90 17,89 24-1001 REFUNDS & OVER/SHORT 380,429.05 380,42 24-0000 LC - REVENUE 3,648.60 3,64 24-0109 Lane County Misc Fees 4,580.08 4,58 60-6040 Lane Fire Authority 3,198.28<	60-6036	Junction City Rural Fire Protection District	853.73		853.73
68-6836 Junction City Water Control District-SPECIAL 21.22 2 60-6039 Lake Creek Rural Fire Protection District 74.64 7 48-4180 Lane Community College 20,696.03 0.00 20,696 24-1789 LANE COUNTY General Fund 28,863.00 0.02 28,86 24-1900 LANE COUNTY General Fund (Late file penalty) 265.12 26 290-1706 Lane County Local Option 11,786.37 11,78 36-1706 Lane County General Obligation Bonds 172.14 17 56-0000 CAFR Interest Tier 1 36,568.53 36,56 56-0001 CAFR Interest Tier 2 12,470.73 12,47 24-1000 PREPAYMENTS 17,892.90 17,89 24-1001 REFUNDS & OVER/SHORT 380,429.05 380,42 24-0000 LC - REVENUE 3,648.60 3,64 24-0109 Lane County Misc Fees 4,580.08 4,58 60-6040 Lane Fire Authority 3,198.28 9 69-6950 Lane Library District 266.89 <t< td=""><td>45-4069</td><td>Junction City School District 69</td><td>4,719.79</td><td></td><td>4,719.79</td></t<>	45-4069	Junction City School District 69	4,719.79		4,719.79
60-6039 Lake Creek Rural Fire Protection District 74.64 7 48-4180 Lane Community College 20,696.03 0.00 20,69 24-1789 LANE COUNTY General Fund 28,863.00 0.02 28,86 24-1900 LANE COUNTY General Fund (Late file penalty) 265.12 26 290-1706 Lane County Local Option 11,786.37 11,78 36-1706 Lane County General Obligation Bonds 172.14 17 56-0000 CAFR Interest Tier 1 36,568.53 36,56 56-0001 CAFR Interest Tier 2 12,470.73 12,47 24-1000 PREPAYMENTS 17,892.90 17,89 24-1001 REFUNDS & OVER/SHORT 380,429.05 380,42 24-0000 LC - REVENUE 3,648.60 3,64 24-0109 Lane County Misc Fees 4,580.08 4,58 60-6040 Lane Fire Authority 3,198.28 3,19 60-6030 Lane Library District 266.89 26 45-4143 Lincoln County School District 143 166.53 16 </td <td></td> <td>· · · · · · · · · · · · · · · · · · ·</td> <td></td> <td></td> <td>175.83</td>		· · · · · · · · · · · · · · · · · · ·			175.83
48-4180 Lane Community College 20,696.03 0.00 20,69 24-1789 LANE COUNTY General Fund 28,863.00 0.02 28,86 24-1900 LANE COUNTY General Fund (Late file penalty) 265.12 26 290-1706 Lane County Local Option 11,786.37 11,78 36-1706 Lane County General Obligation Bonds 172.14 17 56-0000 CAFR Interest Tier 1 36,568.53 36,56 56-0001 CAFR Interest Tier 2 12,470.73 12,47 24-1000 PREPAYMENTS 17,892.90 17,89 24-1001 REFUNDS & OVER/SHORT 380,429.05 380,42 24-000 LC - REVENUE 3,648.60 3,64 24-0109 Lane County Misc Fees 4,580.08 4,58 60-6040 Lane Fire Authority 3,198.28 3,19 60-6030 Lane County Fire District #1 98.28 9 69-6950 Lane Library District 266.89 26 45-4143 Lincoln County School District 143 166.53 16					21.22
24-1789 LANE COUNTY General Fund 28,863.00 0.02 28,86 24-1900 LANE COUNTY General Fund (Late file penalty) 265.12 26 290-1706 Lane County Local Option 11,786.37 11,78 36-1706 Lane County General Obligation Bonds 172.14 17 56-0000 CAFR Interest Tier 1 36,568.53 36,56 56-0001 CAFR Interest Tier 2 12,470.73 12,47 24-1000 PREPAYMENTS 17,892.90 17,89 24-1001 REFUNDS & OVER/SHORT 380,429.05 380,429 24-0000 LC - REVENUE 3,648.60 3,64 24-0109 Lane County Misc Fees 4,580.08 4,58 60-6040 Lane Fire Authority 3,198.28 3,19 60-6030 Lane County Fire District #1 98.28 9 69-6950 Lane Library District 266.89 26 45-4143 Lincoln County School District 143 166.53 16		Lake Creek Rural Fire Protection District			74.64
24-1900 LANE COUNTY General Fund (Late file penalty) 265.12 26 290-1706 Lane County Local Option 11,786.37 11,78 36-1706 Lane County General Obligation Bonds 172.14 17 56-0000 CAFR Interest Tier 1 36,568.53 36,56 56-0001 CAFR Interest Tier 2 12,470.73 12,47 24-1000 PREPAYMENTS 17,892.90 17,89 24-1001 REFUNDS & OVER/SHORT 380,429.05 380,42 24-0000 LC - REVENUE 3,648.60 3,64 24-0109 Lane County Misc Fees 4,580.08 4,58 60-6040 Lane Fire Authority 3,198.28 3,19 60-6030 Lane County Fire District #1 98.28 9 69-6950 Lane Library District 266.89 26 45-4143 Lincoln County School District 143 166.53 16	48-4180	Lane Community College	20,696.03	0.00	20,696.03
290-1706 Lane County Local Option 11,786.37 11,78 36-1706 Lane County General Obligation Bonds 172.14 17 56-0000 CAFR Interest Tier 1 36,568.53 36,56 56-0001 CAFR Interest Tier 2 12,470.73 12,47 24-1000 PREPAYMENTS 17,892.90 17,89 24-1001 REFUNDS & OVER/SHORT 380,429.05 380,42 24-0000 LC - REVENUE 3,648.60 3,64 24-0109 Lane County Misc Fees 4,580.08 4,58 60-6040 Lane Fire Authority 3,198.28 3,19 60-6030 Lane County Fire District #1 98.28 9 69-6950 Lane Library District 266.89 26 45-4143 Lincoln County School District 143 166.53 16				0.02	28,863.02
36-1706 Lane County General Obligation Bonds 172.14 17 56-0000 CAFR Interest Tier 1 36,568.53 36,56 56-0001 CAFR Interest Tier 2 12,470.73 12,47 24-1000 PREPAYMENTS 17,892.90 17,89 24-1001 REFUNDS & OVER/SHORT 380,429.05 380,42 24-0000 LC - REVENUE 3,648.60 3,64 24-0109 Lane County Misc Fees 4,580.08 4,58 60-6040 Lane Fire Authority 3,198.28 3,19 60-6030 Lane County Fire District #1 98.28 9 69-6950 Lane Library District 266.89 26 45-4143 Lincoln County School District 143 166.53 16					265.12
56-0000 CAFR Interest Tier 1 36,568.53 36,56 56-0001 CAFR Interest Tier 2 12,470.73 12,47 24-1000 PREPAYMENTS 17,892.90 17,89 24-1001 REFUNDS & OVER/SHORT 380,429.05 380,42 24-0000 LC - REVENUE 3,648.60 3,64 24-0109 Lane County Misc Fees 4,580.08 4,58 60-6040 Lane Fire Authority 3,198.28 3,19 60-6030 Lane County Fire District #1 98.28 9 69-6950 Lane Library District 266.89 26 45-4143 Lincoln County School District 143 166.53 16					11,786.37 172.14
56-0001 CAFR Interest Tier 2 12,470.73 12,47 24-1000 PREPAYMENTS 17,892.90 17,89 24-1001 REFUNDS & OVER/SHORT 380,429.05 380,42 24-0000 LC - REVENUE 3,648.60 3,64 24-0109 Lane County Misc Fees 4,580.08 4,58 60-6040 Lane Fire Authority 3,198.28 3,19 60-6030 Lane County Fire District #1 98.28 9 69-6950 Lane Library District 266.89 26 45-4143 Lincoln County School District 143 166.53 16					36,568.53
24-1000 PREPAYMENTS 17,892.90 17,89 24-1001 REFUNDS & OVER/SHORT 380,429.05 380,42 24-0000 LC - REVENUE 3,648.60 3,64 24-0109 Lane County Misc Fees 4,580.08 4,58 60-6040 Lane Fire Authority 3,198.28 3,19 60-6030 Lane County Fire District #1 98.28 9 69-6950 Lane Library District 266.89 26 45-4143 Lincoln County School District 143 166.53 16					12,470.73
24-1001 REFUNDS & OVER/SHORT 380,429.05 380,42 24-0000 LC - REVENUE 3,648.60 3,64 24-0109 Lane County Misc Fees 4,580.08 4,58 60-6040 Lane Fire Authority 3,198.28 3,19 60-6030 Lane County Fire District #1 98.28 9 69-6950 Lane Library District 266.89 26 45-4143 Lincoln County School District 143 166.53 16					17,892.90
24-0000 LC - REVENUE 3,648.60 3,64 24-0109 Lane County Misc Fees 4,580.08 4,58 60-6040 Lane Fire Authority 3,198.28 3,19 60-6030 Lane County Fire District #1 98.28 9 69-6950 Lane Library District 266.89 26 45-4143 Lincoln County School District 143 166.53 16					•
24-0109 Lane County Misc Fees 4,580.08 4,58 60-6040 Lane Fire Authority 3,198.28 3,19 60-6030 Lane County Fire District #1 98.28 9 69-6950 Lane Library District 266.89 26 45-4143 Lincoln County School District 143 166.53 16			·		3,648.60
60-6040 Lane Fire Authority 3,198.28 3,19 60-6030 Lane County Fire District #1 98.28 9 69-6950 Lane Library District 266.89 26 45-4143 Lincoln County School District 143 166.53 16			·		4,580.08
60-6030 Lane County Fire District #1 98.28 9 69-6950 Lane Library District 266.89 26 45-4143 Lincoln County School District 143 166.53 16					
69-6950 Lane Library District 266.89 26 45-4143 Lincoln County School District 143 166.53 16			3,198.28		3,198.28
45-4143 Lincoln County School District 143 166.53	60-6030	Lane County Fire District #1	98.28		98.28
	69-6950	Lane Library District	266.89		266.89
45-4170 Linn-Benton-Lincoln ESD 20.02	45-4143	Lincoln County School District 143	166.53		166.53
	45-4170	Linn-Benton-Lincoln ESD	20.02		20.02
60-6042 Lorane Rural Fire Protection District 67.35	60-6042	Lorane Rural Fire Protection District	67.35		67.35



Fund-Code 60-6044	<u>District Name</u> Lowell Rural Fire Protection District	Tax Distribution 314.05	CG UR Taxes	<u>Total</u> 314.05
60-6060	Mapleton Fire Department	57.51		57.51
45-4032	Mapleton School District 32	574.57		574.57
67-6725	Marcola Water District	7.68		7.68
60-6072	McKenzie Fire & Rescue	928.35		928.35
67-6727	McKenzie Palisades Water Supply Corp	3.72		3.72
45-4068	McKenzie School District 68	1,199.90		1,199.90
60-6045	Mohawk Valley Rural Fire Protection District	491.92		491.92
60-6046	Monroe Rural Fire Protection District	18.34		18.34
45-4102	Monroe School District 1J	51.94		51.94
64-0000	Noti Lighting	0.03		0.03
45-4076	Oakridge School District 76	1,083.18		1,083.18
55-0000 55-0001 55-0002 55-0003	Oregon Dept. of Forestry Oregon Dept. of Forestry Oregon Dept. of Forestry Oregon Dept. of Forestry	171.77 196.30 294.99 367.15		171.77 196.30 294.99 367.15
57-0000	Manufactured Structure Ombudsman Fee	28.53		28.53
242-5766	Lane County Ext Svc Local Option - OSU	453.22		453.22
45-4001	Pleasant Hill School District 1	2,929.01		2,929.01
75-0000	Port of Siuslaw	202.24		202.24
67-6735	Rainbow Water & Fire District	932.16		932.16
70-7010	River Road Park & Rec District	1,204.78		1,204.78
68-6845	River Road Water Control Subdistrict 1	8.25		8.25
67-6740	River Road Water District	624.90		624.90
60-6052	Santa Clara Rural Fire Protection District	661.22		661.22
67-6900	Shangri La Water District	33.17		33.17
69-6975	Siuslaw Public Library District	622.65		622.65
60-6056	Siuslaw Rural Fire Protection District	1,611.36		1,611.36
45-4097	Siuslaw School District 97J	6,027.89		6,027.89
60-6065 60-6064 60-6012	South Lane Co. Fire & Rescue South Lane Co. Fire Protection District South Lane Co. Fire & Rescue(Creswell RFPD)	2,049.89 0.08 0.07	0.01	2,049.90 0.08 0.07
45-4045	South Lane School District 45J	6,691.48	0.04	6,691.52



<u>Fund-Code</u> 45-4019	<u>District Name</u> Springfield School District 19	Tax Distribution 22,640.72	CG UR Taxes	<u>Total</u> 22,640.72
60-6068	Swisshome Deadwood Rural Fire Protection District	46.76		46.76
60-6075	Upper McKenzie Rural Fire Protection District	139.54		139.54
68-6885	Upper Willamette Soil and Water District	623.21		623.21
50-5061	Veneta Urban Renewal Agency	491.80		491.80
65-0000	Western Lane Ambulance District	967.27		967.27
60-6080	Willakenzie Rural Fire Protection District	356.77		356.77
70-7020	Willamalane Park & Rec District	6,921.46		6,921.46
60-6084	Zumwalt Rural Fire Protection District	197.54		197.54
<u>Total</u>		\$ 817,361.78	\$ 0.12	817,361.90

City of Cottage Grove Urban Renewal Distribution

Taxing District		Percent of Total	Amount stributed
Lane County	24-1789	7.7604103%	\$ 0.02
Lane County Bond	24-1709	0.9488338%	-
City of Cottage Grove	50-5010	37.6645500%	0.05
Lane Community College	48-4180	3.7800708%	-
LCC Bond	40-4100	1.5868848%	-
Lane ESD	05-0000	1.3628038%	-
South Lane School Dist.	45-4045	29.0218586%	0.03
South Lane SD Bond	43-4043	11.5642936%	0.01
South Lane RFPD	60-6065	6.3102943%	0.01
			\$ 0.12

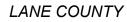
Any amount collected for the Row River Urban Renewal that pertains to your district Has been added to the Fund Revenue Distribution for your LGP or Bank Deposit Total.



District	Fund	Account	Description	Year	Period Revenue
LANE C	OUNTY				
	24-1789	LANE COUNTY			
		24-1789-27101	Revenue	2022	\$3,354.77
				2021	\$7,469.04
				2020	\$4,918.77
				2019	\$4,522.94
				2018	\$812.88
				2017	\$57.48
				2016	\$6.03
				2015	\$0.48
				2014	\$0.47
				2013	\$176.46
				2012	\$188.46
				2011	\$171.00
				2010	\$163.72
				2009	\$156.44
				2001	\$1.91
		24-1789-27102	Interest Revenue	2022	\$1,161.50
				2021	\$1,145.75
				2020	\$1,320.46
				2019	\$1,702.21
				2018	\$412.40
				2017	\$31.78
				2016	\$4.16
				2015	\$0.40
				2014	\$0.44
				2013	\$184.22
				2012	\$218.27
				2011	\$216.78
				2010	\$225.86
				2009	\$233.32
				2001	\$4.60
		24-1789-27103	Refund Interest Revenue	2023	\$0.00
				Fund Total:	\$28,863.00
	24-1900	LATE FILING PENALTIES			
		24-1900-27101	Revenue	2022	\$34.35
				2021	\$65.08
				2020	\$49.58
				2019	\$39.43
				2018	\$6.59
				2017	\$0.40
				2016	\$0.05
				2013	\$1.24
				2012	\$1.38
				2011	\$1.46
				2010	\$1.47
				2009	\$1.47
				2001	\$0.02
		24-1900-27102	Interest Revenue	2022	\$11.87
				2021	\$9.98
				2020	\$13.30
				2020 2019 2018	\$13.30 \$14.84 \$3.33



District	Fund	Account	Description	Year	Period Revenue
		24-1900-27102	Interest Revenue	2017	\$0.22
				2016	\$0.03
				2013	\$1.30
				2012	\$1.61
				2011	\$1.85
				2010	\$2.03
				2009	\$2.19
				2001	\$0.05
		24-1900-27103	Refund Interest Revenue	2023	\$0.00
				Fund Total:	\$265.12
	242-57	66015 LANE COUNTY EXT SVC LO	OCAL OPTION		
		242-5766015-27101	Revenue	2022	\$74.20
				2021	\$164.84
				2020	\$58.23
				2019	\$53.52
				2018	\$9.62
				2017	\$0.68
				2016	\$0.07
		242-5766015-27102	Interest Revenue	2022	\$25.70
				2021	\$25.29
				2020	\$15.65
				2019	\$20.13
				2018	\$4.87
				2017	\$0.37
				2016	\$0.05
		242-5766015-27103	Refund Interest Revenue	2023	\$0.00
				Fund Total:	\$453.22
	290-17				
		290-1706-27101	Revenue	2022	\$1,457.05
				2021	\$3,238.20
				2020	\$2,134.99
				2019	\$1,961.83
				2018	\$330.01
				2017	\$17.25
				2016	\$1.81
				2015	\$0.21
				2014	\$0.20
				2013	\$75.11
		290-1706-27102	Interest Revenue	2022	\$504.49
				2021	\$496.73
				2020	\$573.16
				2019	\$738.35
				2018	\$167.42
				2017	\$9.54
				2016	\$1.25
				2015	\$0.17
				2014	\$0.19
				2013	\$78.41
		290-1706-27103	Refund Interest Revenue	2023	\$0.00
				Fund Total:	\$11,786.37
	36-170			2211	***
		36-1706-27101	Revenue	2014	\$0.04





Fund Revenue Distribution For Period

From 06-16-2023 To 06-30-2023

District	Fund	Account	Description	Year	Period Revenue
		36-1706-27101	Revenue	2013	\$14.95
				2012	\$16.44
				2011	\$15.37
				2010	\$14.44
				2009	\$14.41
				2001	\$0.27
		36-1706-27102	Interest Revenue	2014	\$0.04
				2013	\$15.61
				2012	\$19.04
				2011	\$19.48
				2010	\$19.92
				2009	\$21.49
				2001	\$0.64
				Fund Total:	\$172.14
	64-0000	NOTI LIGHTING 64-0000-27101	Revenue	2018	\$0.01
		64-0000-27102	Interest Revenue	2012	\$0.01
		04-0000-27 102	interest Nevenue	2012	\$0.01
				Fund Total:	\$0.03
				District Total:	\$41,539.88
				Totals by Year: 2023	\$0.00
				2022	\$6,623.93
				2021	\$12,614.91
				2020	\$9,084.14
				2019	\$9,053.25
				2018	\$1,747.13
				2017	\$117.72
				2016	\$13.45
				2015	\$1.26
				2014	\$1.38
				2013	\$547.30
				2012	\$445.21
				2012	\$425.95
				2010	\$427.44
				2009	\$429.32
				2001	\$7.49



Fund Revenue Distribution For Period

From 06-16-2023 To 06-30-2023

District	Fund	Account	Description	Year	Period Revenue
LANE C	OUNTY	- MISCELLANEOUS REVENUE			
	01-900	00 PREPAYMENTS			
		01-9000-27101-011	Prepay Suspense	2023	(\$197.07)
		01-9000-27101-025	Prepay Farm Deferrals	2023	\$8,367.29
		01-9000-27101-032	Prepay Forest	2023	\$2,722.68
		01-9000-27101-033	Prepay Clerical Error	2023	\$7,000.00
				Fund Total:	\$17,892.90
	1001	REFUNDS & OVER/SHORT			
		01-0000-11002	Over and Short	2023	\$20.34
		01-0000-27105	Refund	2023	\$380,408.71
				Fund Total:	\$380,429.05
	24-000	00 LC - REVENUE			
		24-0000-27101	Revenue	2022	\$180.00
				2021	\$120.00
				2020	\$40.00
				2019	\$40.00
				2018	\$2,726.87
				2017	\$20.00
				2012	\$12.27
		24-2710450-46652	Warrant Recording Fee Revenue	2022	\$96.00
			_	2021	\$192.00
				2020	\$64.00
				2019	\$64.00
				2018	\$32.00
				2017	\$32.00
				2012	\$19.64
		24-2710460-46652	HCSD Recording Fee Revenue	2012	\$9.82
				Fund Total:	\$3,648.60
	24-010	9 LC - MISC FEES			
		24-0109-43350-020	Late Filing Fees	2023	\$3,470.08
		24-0109-43370-040	Foreclosure Fee	2018	\$225.00
		24-0109-44450-020	Public Information(PTM)	2023	\$120.00
		24-0109-46684-020	AT Application Fee	2023	\$730.00
		24-0109-48985-040	Bank Return Item Fee	2022	\$35.00
				Fund Total:	\$4,580.08
				District Total:	\$406,550.63
				Totals by Year: 2023	\$402,642.03
				2022	\$311.00
				2021	\$312.00
				2020	\$104.00
				2019	\$104.00
				2018	\$2,983.87
				2017	\$52.00
				2012	\$41.73



District	Fund	Account	Description	Year	Period Revenue
STATE (OF OREG	ON			
	56-0000	CAFR INTEREST TIER 1			
		56-0000-27102	Interest Revenue	2022	\$6,602.43
				2021	\$6,059.76
				2020	\$7,095.26
				2019	\$9,121.41
				2018	\$1,849.18
				2017	\$160.01
				2016	\$22.38
				2015	\$2.16
				2014	\$2.43
				2013	\$987.93
				2012	\$1,107.71
				2011	\$1,114.31
				2010	\$1,178.25
				2009	\$1,241.97
				2001	\$23.34
				Fund Total:	\$36,568.53
	56-0001				
		56-0001-27102	Interest Revenue	2022	\$2,214.15
				2021	\$2,077.12
				2020	\$2,382.71
				2019	\$3,097.40
				2018	\$635.28
				2017	\$55.12
				2016	\$7.73
				2015	\$0.73
				2014	\$0.82
				2013	\$343.20
				2012	\$399.16
				2011	\$394.20
				2010	\$418.87
				2009	\$436.14
				2001	\$8.10
				Fund Total:	\$12,470.73



District Fund Account Description Year **Period Revenue District Total:** \$49,039.26 2022 Totals by Year: \$8,816.58 2021 \$8,136.88 2020 \$9,477.97 2019 \$12,218.81 2018 \$2,484.46 2017 \$215.13 2016 \$30.11 2015 \$2.89 2014 \$3.25 2013 \$1,331.13 2012 \$1,506.87 2011 \$1,508.51 2010 \$1,597.12

2009

2001

\$1,678.11

\$31.44



District	Fund	Account	Description	Year	Period Revenue
CITY OF	COBUR				
	50-5005				
		50-5005-27101	Revenue	2022	\$62.42
				2021	\$139.82
				2020	\$92.09
				2019	\$82.50
				2018	\$13.75
				2017	\$0.93
				2016	\$0.10
				2015	\$0.01
				2014	\$0.01
				2013	\$2.39
				2012	\$2.88
				2011	\$2.65
				2010	\$2.62
				2009	\$2.47
		50 5005 07400	Internet December	2001	\$0.03
		50-5005-27102	Interest Revenue	2022	\$13.89
				2021	\$14.16
				2020	\$16.31
				2019	\$20.39
				2018	\$4.93
				2017	\$0.34 \$0.04
				2016 2013	\$0.04 \$1.60
				2013	\$1.60 \$2.14
				2012	\$2.14 \$2.16
				2010	\$2.32
				2009	\$2.37
				2003	\$0.05
		50-5005-27103	Refund Interest Revenue	2023	\$0.00
		00 0000 27 100	rtorana miorost rtovonas	Fund Total:	\$485.37
				District Total:	\$485.37
				Totals by Year: 2023	\$0.00
				2022	\$76.31
				2021	\$153.98
				2020	\$108.40
				2019	\$102.89
				2018	\$18.68
				2017	\$1.27
				2016	\$0.14
				2015	\$0.01
				2014	\$0.01
				2013	\$3.99
				2012	\$5.02
				2011	\$4.81
				2010	\$4.94
				2010	\$4.84
				2001	\$0.08



LANE COUNTY

District Fu	nd Account	Description	Year	Period Revenue
CITY OF CO	TTAGE GROVE			
50	-5010 CITY OF COTTAGE GROVE			
	50-5010-27101	Revenue	2022	\$383.34
			2021	\$853.45
			2020	\$557.56
			2019	\$509.77
			2018	\$91.51
			2017	\$6.46
			2016	\$0.68
			2015	\$0.05
			2014	\$0.05
			2013	\$20.13
			2012	\$21.55
			2011	\$20.17
			2010	\$19.23
			2009	\$18.02
		<u>-</u>	2001	\$0.20
	50-5010-27102	Interest Revenue	2022	\$85.26
			2021	\$86.40
			2020	\$98.72
			2019	\$126.05
			2018	\$32.83
			2017	\$2.37
			2016	\$0.30
			2015	\$0.03
			2014	\$0.03
			2013	\$13.50
			2012	\$16.05
			2011	\$16.42
			2010	\$17.04
			2009	\$17.27
	50 5040 07400	Defend by the sect December	2001	\$0.31
	50-5010-27103	Refund Interest Revenue	2023	\$0.00
			Fund Total:	\$3,014.75
			District Total:	\$3,014.75
			Totals by Year: 2023	\$0.00
			2022	\$468.60
			2021	\$939.85
			2020	\$656.28
			2019	\$635.82
			2018	\$124.34
			2017	\$8.83
			2016	\$0.98
			2015	\$0.08
			2013	\$0.08
			2013	\$33.63
			2012	\$37.60
			2011	\$36.59
			2010	\$36.27
			2009	\$35.29
			2001	\$0.51



Fund Revenue Distribution For Period

From 06-16-2023 To 06-30-2023

District	Fund	Account	Description		Year	Period Revenue
CITY OF	CRESW	ELL				_
	50-5015					
		50-5015-27101	Revenue		2022	\$80.80
					2021	\$180.85
					2020	\$119.65
					2019	\$111.09
					2018	\$19.74
					2017	\$1.37
					2016	\$0.14
					2015	\$0.01
					2014	\$0.01
					2013	\$4.22
					2012 2011	\$4.52 \$4.03
					2011	\$3.84
					2010	\$3.55
					2009	\$0.03
		50-5015-27102	Interest Revenue		2022	\$17.96
		30-3013-27102	interest ivevenue		2022	\$18.30
					2021	\$10.30
					2019	\$27.47
					2018	\$7.08
					2017	\$0.51
					2016	\$0.06
					2015	\$0.01
					2014	\$0.01
					2013	\$2.83
					2012	\$3.35
					2011	\$3.29
					2010	\$3.40
					2009	\$3.40
					2001	\$0.04
		50-5015-27103	Refund Interest Revenue		2023	\$0.00
				Fund	H Total:	\$642.72
				Distric		\$642.72
				Totals by Year:		\$0.00
					2022	\$98.76
					2021	\$199.15
					2020	\$140.81
					2019	\$138.56
					2018	\$26.82
					2017	\$1.88
					2016	\$0.20
					2015	\$0.02
					2014	\$0.02
					2013	\$7.05
					2012	\$7.87
					2011	\$7.32
					2010	\$7.24
					2009	\$6.95
					2001	\$0.07
					2001	φο.στ



District	Fund	Account	Description		Year	Period Revenue
CITY OF	EUGEN	E				
	50-5030	CITY OF EUGENE				
		50-5030-27101	Revenue		2022	\$9,729.54
					2021	\$21,990.52
					2020	\$14,515.61
					2019	\$13,289.01
					2018	\$2,407.02
					2017	\$166.34
					2016	\$17.55
					2015	\$1.45
					2014	\$1.38
					2013	\$507.87
					2012	\$541.39
					2011	\$490.61
					2010	\$487.25
					2009 2001	\$473.52 \$5.64
		50-5030-27102	Interest Revenue		2022	\$2,164.00
		30-3030-27 102	interest Nevertue		2022	\$2,104.00
					2020	\$2,569.99
					2019	\$3,286.11
					2018	\$863.40
					2017	\$61.01
					2016	\$7.76
					2015	\$0.73
					2014	\$0.81
					2013	\$340.57
					2012	\$402.71
					2011	\$399.55
					2010	\$431.83
					2009	\$453.68
					2001	\$8.73
		50-5030-27103	Refund Interest Revenue		2023	(\$0.03)
				Fund	d Total:	\$77,841.57
				Distric	t Total:	\$77,841.57
				Totals by Year:	2023	(\$0.03)
					2022	\$11,893.54
					2021	\$24,216.54
					2020	\$17,085.60
					2019	\$16,575.12
					2018	\$3,270.42
					2017	\$227.35
					2016	\$25.31
					2015	\$2.18
					2014	\$2.19
					2013	\$848.44
					2012	\$944.10
					2011	\$890.16
					2010	\$919.08
					2009	\$927.20
					2001	\$14.37
					2001	ψ17.01



District	Fund	Account	Description		Year	Period Revenue
CITY OF	FLORE					_
	50-5035		D		0000	*
		50-5035-27101	Revenue		2022	\$209.39
					2021	\$487.18
					2020 2019	\$322.36 \$306.73
					2019	\$296.72 \$53.30
					2017	\$3.80
					2016	\$0.40
					2015	\$0.03
					2014	\$0.03
					2013	\$13.33
					2012	\$12.52
					2011	\$11.56
					2010	\$12.58
					2009	\$11.85
					2001	\$0.15
		50-5035-27102	Interest Revenue		2022	\$46.56
					2021	\$49.32
					2020	\$57.08
					2019	\$73.37
					2018	\$19.12
					2017	\$1.40
					2016	\$0.18
					2015	\$0.02
					2014	\$0.02
					2013	\$8.94
					2012	\$9.32
					2011	\$9.41
					2010	\$11.15
					2009	\$11.36
		FO FOOF 07400	Defined Interest Devenue		2001	\$0.23
		50-5035-27103	Refund Interest Revenue		2023	\$0.00
				Fund	d Total:	\$1,732.68
				Distric	t Total:	\$1,732.68
				Totals by Year:	2023	\$0.00
					2022	\$255.95
					2021	\$536.50
					2020	\$379.44
					2019	\$370.09
					2018	\$72.42
					2017	\$5.20
					2016	\$0.58
					2015	\$0.05
					2014	\$0.05
					2013	\$22.27
					2012	\$21.84
					2011	\$20.97
					2010	\$23.73
					2009	\$23.21
					2001	\$0.38
						Ψ0.00



LANE COUNTY

District Fund	Account	Description	Year	Period Revenue
CITY OF JUNCTI	ION CITY			
50-504				
	50-5040-27101	Revenue	2022	\$223.18
			2021	\$506.90
			2020	\$321.67
			2019	\$299.07
			2018	\$52.06
			2017	
			2016	
			2015	
			2014	
			2013	
			2012	
			2011	
			2010	
			2009	
	FO FO40 07400	Interest Devenue	2001	
	50-5040-27102	Interest Revenue	2022	
			2021	
			2020 2019	
			2019	
			2016	
			2017	
			2015	
			2013	
			2013	
			2012	
			2011	
			2010	
			2009	
			2001	
	50-5040-27103	Refund Interest Revenue	2023	
			Fund Tota	\$1,751.77
			District Tota	\$1,751.77
			Totals by Year: 2023	(\$0.01)
			2022	
			2021	
			2020	
			2019	
			2018	
			2017	
			2016	
			2015	
			2014	
			2013	
			2013	
			2012	
			2010	
			2009	
			2001	\$0.26



Fund Revenue Distribution For Period

From 06-16-2023 To 06-30-2023

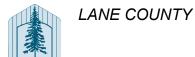
District	Fund	Account	Description		Year	Period Revenue
CITY OF	OAKRIE	OGE				
	50-5050					
		50-5050-27101	Revenue		2022	\$86.28
					2021	\$190.35
					2020	\$124.65
					2019	\$115.64
					2018 2017	\$20.54 \$1.46
					2017	\$1.46 \$0.15
					2015	\$0.01
					2014	\$0.01
					2013	\$4.93
					2012	\$5.35
					2011	\$4.94
					2010	\$4.78
					2009	\$4.52
					2001	\$0.06
		50-5050-27102	Interest Revenue		2022	\$19.17
					2021	\$19.28
					2020	\$22.07
					2019	\$28.59
					2018	\$7.36
					2017	\$0.53
					2016	\$0.07
					2015	\$0.01
					2014	\$0.01
					2013	\$3.31
					2012	\$3.98
					2011	\$4.02
					2010	\$4.24
					2009	\$4.33
					2001	\$0.09
		50-5050-27103	Refund Interest Revenue		2023	\$0.00
				Fund	d Total:	\$680.73
				Distric	t Total:	\$680.73
				Totals by Year:	2023	\$0.00
					2022	\$105.45
					2021	\$209.63
					2020	\$146.72
					2019	\$144.23
					2018	\$27.90
					2017	\$1.99
					2016	\$0.22
					2015	\$0.02
					2014	\$0.02
					2013	\$8.24
					2012	\$9.33
					2011	\$8.96
					2010	\$9.02
					2009	\$8.85
					2009	\$0.03 \$0.15
					2001	Ψ0.13



District	Fund	Account	Description		Year	Period Revenue
CITY OF						
	50-5055					
		50-5055-27101	Revenue		2022	\$2,657.20
					2021	\$5,858.49
					2020	\$3,868.16
					2019	\$3,639.40
					2018	\$613.60
					2017	\$42.83
					2016	\$4.59
					2015	\$0.36
					2014	\$0.38
					2013	\$142.58
					2012	\$151.84
					2011	\$137.46
					2010	\$131.36
					2009	\$126.53
					2001	\$1.09
		50-5055-27102	Interest Revenue		2022	\$591.01
					2021	\$593.05
					2020	\$684.90
					2019	\$899.96
					2018	\$220.10
					2017	\$15.72
					2016	\$2.03
					2015	\$0.19
					2014	\$0.23
					2013	\$95.62
					2012	\$112.98
					2011	\$111.95
					2010	\$116.41
					2009	\$121.23
		FO FOFF 07402	Defined Interest Devenue		2001	\$1.69
		50-5055-27103	Refund Interest Revenue		2023	(\$0.02)
				Fund	d Total:	\$20,942.92
				Distric	t Total:	\$20,942.92
				Totals by Year:	2023	(\$0.02)
					2022	\$3,248.21
					2021	\$6,451.54
					2020	\$4,553.06
					2019	\$4,539.36
					2018	\$833.70
					2017	\$58.55
					2016	\$6.62
					2015	\$0.55
					2014	\$0.61
					2014	\$238.20
					2012	\$264.82 \$240.44
					2011	\$249.41
					2010	\$247.77
					2009	\$247.76
					2001	\$2.78



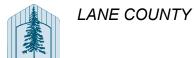
District	Fund	Account	Description		Year	Period Revenue
CITY OF	VENETA					
	50-5060	CITY OF VENETA				
		50-5060-27101	Revenue		2022	\$130.44
					2021	\$295.60
					2020	\$190.12
					2019	\$174.15
					2018	\$31.29
					2017	\$2.26
					2016	\$0.23
					2015	\$0.02
					2014	\$0.02
					2013	\$6.67
					2012	\$7.56
					2011	\$6.94
					2010	\$6.55
					2009	\$5.79
					2001	\$0.05
		50-5060-27102	Interest Revenue		2022	\$28.99
					2021	\$29.92
					2020	\$33.68
					2019	\$43.07
					2018	\$11.22
					2017	\$0.82
					2016	\$0.10
					2015	\$0.01
					2014	\$0.01
					2013	\$4.47
					2012	\$5.62
					2011	\$5.65
					2010	\$5.80
					2009	\$5.55
		50 5000 07400	Defend between December		2001	\$0.07
		50-5060-27103	Refund Interest Revenue		2023	\$0.00
				Fund	Total:	\$1,032.67
				District	t Total:	\$1,032.67
			7	Totals by Year:	2023	\$0.00
					2022	\$159.43
					2021	\$325.52
					2020	\$223.80
					2019	\$217.22
					2018	\$42.51
					2017	\$3.08
					2016	\$0.33
					2015	\$0.03
					2013	\$0.03
					2014	
						\$11.14 \$12.19
					2012	\$13.18 \$13.50
					2011	\$12.59
					2010	\$12.35
					2009	\$11.34
					2001	\$0.12



District	Fund	Account	Description		Year	Period Revenue
CITY OF	WESTF	IR				
	50-5065	5 CITY OF WESTFIR				
		50-5065-27101	Revenue		2022	\$10.16
					2021	\$22.64
					2020	\$14.96
					2019	\$13.92
					2018	\$2.49
					2017	\$0.18
					2016	\$0.02
					2013	\$0.56
					2012	\$0.57
					2011	\$0.54
					2010	\$0.51
					2009	\$0.48
					2001	\$0.01
		50-5065-27102	Interest Revenue		2022	\$2.27
					2021	\$2.29
					2020	\$2.65
					2019	\$3.44
					2018	\$0.90
					2017	\$0.07
					2016	\$0.01
					2013	\$0.37
					2012	\$0.43
					2011	\$0.44
					2010	\$0.46
					2009	\$0.46
					2001	\$0.01
				Fund	d Total:	\$80.84
				Distric	t Total:	\$80.84
				Totals by Year:	2022	\$12.43
					2021	\$24.93
					2020	\$17.61
					2019	\$17.36
					2018	\$3.39
					2017	\$0.25
					2016	\$0.03
					2013	\$0.93
					2012	\$1.00
					2011	\$0.98
					2010	\$0.97
					2009	\$0.94
					2003	\$0.02
					200 I	φυ.υ2



District	Fund	Account	Description		Year	Period Revenue
LOWELL	INVEST	MENT PROPERTIES LLC				_
	50-5045	CITY OF LOWELL				
		50-5045-27101	Revenue		2022	\$12.83
					2021	\$29.48
					2020	\$16.93
					2019	\$15.74
					2018	\$2.82
					2017	\$0.20
					2016	\$0.02
					2013	\$0.63
					2012	\$0.68
					2011	\$0.61
					2010	\$0.58
					2009	\$0.51
					2001	\$0.01
		50-5045-27102	Interest Revenue		2022	\$2.85
					2021	\$2.98
					2020	\$2.99
					2019	\$3.89
					2018	\$1.02
					2017	\$0.07
					2016	\$0.01
					2013	\$0.42
					2012	\$0.51
					2011	\$0.50
					2010	\$0.51
					2009	\$0.49
					2001	\$0.01
				Fund	Total:	\$97.29
				District	Total:	\$97.29
			Tot	tals by Year:	2022	\$15.68
					2021	\$32.46
					2020	\$19.92
					2019	\$19.63
					2018	\$3.84
					2017	\$0.27
					2016	\$0.03
					2013	\$1.05
					2012	\$1.19
					2012	\$1.13
						\$1.09
					2010	
					2009	\$1.00
					2001	\$0.02



District	Fund	Account	Description		Year	Period Revenue
BAILEY		R RURAL FIRE PROTECTION DIS				_
	60-6004	BAILEY SPENCER RFPD				
		60-6004-27101	Revenue		2022	\$10.99
					2021	\$24.65
					2020	\$16.23
					2019	\$15.08
					2018	\$2.73
					2017	\$0.19
					2016	\$0.02
					2013	\$0.59
					2012	\$0.62
					2011	\$0.55
					2010	\$0.52
					2009	\$0.49
					2001	\$0.01
		60-6004-27102	Interest Revenue		2022	\$2.45
					2021	\$2.48
					2020	\$2.88
					2019	\$3.72
					2018	\$0.99
					2017	\$0.07
					2016	\$0.01
					2013	\$0.39
					2012	\$0.46
					2011	\$0.45
					2010	\$0.46
					2009	\$0.47
					2001	\$0.01
				Fund	d Total:	\$87.51
				Distric	t Total:	\$87.51
				Totals by Year:	2022	\$13.44
					2021	\$27.13
					2020	\$19.11
					2019	\$18.80
					2018	\$3.72
					2017	\$0.26
					2016	\$0.03
					2013	\$0.98
					2012	\$1.08
					2012	\$1.00
					2010	\$0.98
					2009	\$0.96
					2001	\$0.02



District	Fund	Account	Description	Year	Period Revenue
COBURG	G RURAL	FIRE PROTECTION DISTRICT			_
	60-6008	COBURG RFPD			
		60-6008-27101	Revenue	2022	\$53.58
				2021	\$120.23
				2020	\$78.85
				2019	\$71.35
				2018	\$12.33
				2017	\$0.74
				2016	\$0.08
				2015	\$0.01
				2014	\$0.01
				2013	\$2.04
				2012	\$2.35
				2011	\$2.13
				2010	\$2.09
				2009	\$1.96
				2001	\$0.02
		60-6008-27102	Interest Revenue	2022	\$11.90
				2021	\$12.16
				2020	\$13.96
				2019	\$17.64
				2018	\$4.42
				2017	\$0.27
				2016	\$0.03
				2013	\$1.36
				2012	\$1.75
				2011	\$1.74
				2010	\$1.85
				2009	\$1.88
				2001	\$0.04
		60-6008-27103	Refund Interest Revenue	2023	\$0.00
				Fund Total:	\$416.77
	62-6008				
		62-6008-27101	Revenue	2017	\$0.09
				2016	\$0.01
				2013	\$0.34
				2012	\$0.43
				2011	\$0.41
				2010	\$0.41
				2009	\$0.41
		62-6008-27102	Interest Revenue	2017	\$0.02
				2013	\$0.23
				2012	\$0.33
				2011	\$0.33
				2010	\$0.36
				2009	\$0.40
				Fund Total:	\$3.77



District Fund Period Revenue Account Description Year \$420.54 **District Total:** 2023 \$0.00 Totals by Year: 2022 \$65.48 2021 \$132.39 2020 \$92.81 2019 \$88.99 2018 \$16.75 2017 \$1.12 2016 \$0.12 2015 \$0.01 2014 \$0.01 2013 \$3.97 2012 \$4.86 2011 \$4.61 2010 \$4.71

2009

2001

\$4.65

\$0.06



Fund Revenue Distribution For Period

From 06-16-2023 To 06-30-2023

District Fund	Account	Description	Year	Period Revenue
CRESWELL RUF	RAL FIRE PROTECTION DISTRICT			_
60-6012	2 CRESWELL RFPD			
	60-6012-27101	Revenue	2001	\$0.03
	60-6012-27102	Interest Revenue	2001	\$0.04
			Fund Total:	\$0.07
			District Total:	\$0.07
			Totals by Year: 2001	\$0.07

Page 1



District	Fund	Account	Description		Year	Period Revenue
DEXTER	RURAL	FIRE PROTECTION DISTRICT				_
	60-6020	DEXTER RFPD				
		60-6020-27101	Revenue		2022	\$36.03
					2021	\$63.59
					2020	\$41.78
					2019	\$38.08
					2018	\$6.82
					2017	\$0.49
					2016	\$0.05
					2013	\$1.50
					2012	\$1.61
					2011	\$1.84
					2010	\$1.76
					2009	\$1.66
					2001	\$0.01
		60-6020-27102	Interest Revenue		2022	\$8.00
					2021	\$6.45
					2020	\$7.40
					2019	\$9.42
					2018	\$2.45
					2017	\$0.18
					2016	\$0.02
					2013	\$1.01
					2012	\$1.19
					2011	\$1.50
					2010	\$1.56
					2009	\$1.59
			5.6.11.6.15		2001	\$0.02
		60-6020-27103	Refund Interest Revenue		2023	\$0.00
				Fund	l Total:	\$236.01
				District	t Total:	\$236.01
				Totals by Year:	2023	\$0.00
					2022	\$44.03
					2021	\$70.04
					2020	\$49.18
					2019	\$47.50
					2018	\$9.27
					2017	\$0.67
					2016	\$0.07
					2013	\$2.51
					2012	\$2.80
					2011	\$3.34
					2010	\$3.32
					2009	\$3.25
					2009	\$0.03
					200 I	\$0.03



District	Fund	Account	Description		Year	Period Revenue
EUGENE	RURAL	FIRE PROTECTION DISTRICT 1				
	60-602	8 EUGENE RFPD 1				
		60-6028-27101	Revenue		2022	\$30.24
					2021	\$67.45
					2020	\$45.20
					2019	\$41.36
					2018	\$7.47
					2017	\$0.51
					2016	\$0.06
					2013	\$1.46
					2012	\$1.35
					2011	\$1.10
					2010	\$1.05
					2009	\$1.11
					2001	\$0.02
		60-6028-27102	Interest Revenue		2022	\$6.74
					2021	\$6.84
					2020	\$8.01
					2019	\$10.26
					2018	\$2.68
					2017	\$0.20
					2016	\$0.02
					2013	\$0.98
					2012	\$1.00
					2011	\$0.90
					2010	\$0.93
					2009	\$1.07
					2001	\$0.03
		60-6028-27103	Refund Interest Revenue		2023	\$0.00
				Fund	d Total:	\$238.04
					t Total:	\$238.04
				Totals by Year:		\$0.00
					2022	\$36.98
					2021	\$74.29
					2020	\$53.21
					2019	\$51.62
					2018	\$10.15
					2017	\$0.71
					2016	\$0.08
					2013	\$2.44
					2012	\$2.35
					2011	\$2.00
					2010	\$1.98
					2009	\$2.18
					2001	\$0.05



District	Fund	Account	Description	Year	Period Revenue
GOSHEN		FIRE PROTECTION DISTRICT			
	60-6032				
		60-6032-27101	Revenue	2022	\$43.11
				2021	\$94.88
				2020	\$62.46
				2019	\$72.29
				2018	\$13.02
				2017	\$0.93
				2016	\$0.10
				2015	\$0.01
				2014	\$0.01
				2013	\$2.90
				2012	\$3.09
				2011	\$2.14
				2010	\$2.04
				2009	\$1.95
				2001	\$0.02
		60-6032-27102	Interest Revenue	2022	\$9.59
				2021	\$9.61
				2020	\$11.04
				2019	\$17.88
				2018	\$4.67
				2017	\$0.34
				2016	\$0.04
				2013	\$1.94
				2012	\$2.30
				2011	\$1.74
				2010	\$1.81
				2009	\$1.87
				2001	\$0.04
		60-6032-27103	Refund Interest Revenue	2023	\$0.00
				Fund Total:	\$361.82
				District Total:	\$361.82
				Totals by Year: 2023	\$0.00
				2022	\$52.70
				2021	\$104.49
				2020	\$73.50
				2019	\$90.17
				2018	\$17.69
				2017	\$1.27
				2016	\$0.14
				2015	\$0.01
				2014	\$0.01
				2013	\$4.84
				2012	\$5.39
				2011	\$3.88
				2010	\$3.85
				2009	\$3.82



District	Fund	Account	Description	Year	Period Revenue
HAZELD	DELL RU	RAL FIRE PROTECTION DISTRICT			
	60-6034	4 HAZELDELL RFPD			
		60-6034-27101	Revenue	2022	\$12.40
				2021	\$28.32
				2020	\$18.60
				2019	\$16.95
				2018	\$3.05
				2017	\$0.21
				2016	\$0.02
				2013	\$0.66
				2012	\$0.71
				2011	\$0.66
				2010	\$0.63
				2009	\$0.59
		60-6034-27102	Interest Revenue	2022	\$2.77
				2021	\$2.84
				2020	\$3.29
				2019	\$4.20
				2018	\$1.10
				2017	\$0.07
				2016	\$0.01
				2013	\$0.45
				2012	\$0.53
				2011	\$0.54
				2010	\$0.56
				2009	\$0.57
				Fund Total:	\$99.73
				District Total:	\$99.73
				Totals by Year: 2022	\$15.17
				2021	\$31.16
				2020	\$21.89
				2019	\$21.15
				2018	\$4.15
				2017	\$0.28
				2016	\$0.03
				2013	\$1.11
				2012	\$1.24
				2012	\$1.20
				2010	\$1.19
				2009	\$1.16



District	Fund Account		Description		Year	Period Revenue
JUNCTI		RE PROTECTION DIST				
		ON CITY RFPD				
	60-6036-2	7101	Revenue		2022	\$108.25
					2021	\$243.30
					2020	\$157.12
					2019	\$145.31
					2018	\$25.55
					2017	\$1.79
					2016	\$0.19
					2015	\$0.01
					2014	\$0.02
					2013	\$6.81
					2012	\$7.49
					2011	\$4.68
					2010	\$4.44
					2009	\$4.32
			_		2001	\$0.02
	60-6036-2	27102	Interest Revenue		2022	\$24.06
					2021	\$24.64
					2020	\$27.81
					2019	\$35.93
					2018	\$9.16
					2017	\$0.66
					2016	\$0.08
					2015	\$0.01
					2014	\$0.01
					2013	\$4.57
					2012	\$5.58
					2011	\$3.81
					2010	\$3.94
					2009	\$4.14
	22 2222	7400	56 114 15		2001	\$0.03
	60-6036-2	2/103	Refund Interest Revenue		2023	\$0.00
				Fund	l Total:	\$853.73
				District	Total:	\$853.73
				Totals by Year:	2023	\$0.00
					2022	\$132.31
					2021	\$267.94
					2020	\$184.93
					2019	\$181.24
					2018	\$34.71
					2017	\$2.45
					2016	\$0.27
					2015	\$0.02
					2013	\$0.02
					2013	\$11.38 \$13.07
					2012	\$13.07
					2011	\$8.49
					2010	\$8.38
					2009	\$8.46
				(2001	\$0.05



District	Fund	Account	Description		Year	Period Revenue
LAKE C	REEK RU	IRAL FIRE PROTECTION DIST				
	60-6039	LAKE CREEK RFPD				
		60-6039-27101	Revenue		2022	\$9.45
					2021	\$21.11
					2020	\$13.72
					2019	\$12.71
					2018	\$2.26
					2017	\$0.16
					2016	\$0.02
					2013	\$0.50
					2012	\$0.56
					2011	\$0.48
					2010	\$0.48
					2009	\$0.45
			_		2001	\$0.01
		60-6039-27102	Interest Revenue		2022	\$2.10
					2021	\$2.14
					2020	\$2.45
					2019	\$3.14
					2018	\$0.82
					2017	\$0.06
					2016	\$0.01
					2013	\$0.34
					2012	\$0.42
					2011	\$0.39
					2010	\$0.42
					2009	\$0.43
					2001	\$0.01
				Fund	d Total:	\$74.64
				Distric	t Total:	\$74.64
				Totals by Year:	2022	\$11.55
					2021	\$23.25
					2020	\$16.17
					2019	\$15.85
					2018	\$3.08
					2017	\$0.22
					2016	\$0.03
					2013	\$0.84
					2012	\$0.98
					2011	\$0.87
					2010	\$0.90
					2009	\$0.88
					2001	\$0.02



LANE COUNTY

District	Fund	Account	Description	Year	Period Revenue
LANE FI	RE AUTH	IORITY			
	60-6030	LANE COUNTY FIRE DISTRICT #1			
		60-6030-27101	Revenue	2016	\$0.38
				2015	\$0.03
				2014	\$0.03
				2013	\$11.13
				2012	\$11.80
				2011	\$10.85
				2010	\$10.35
				2009	\$9.69
		00 0000 07400	Internal December	2001	\$0.11
		60-6030-27102	Interest Revenue	2016	\$0.17
				2015	\$0.02
				2014	\$0.02
				2013	\$7.46
				2012	\$8.78
				2011	\$8.83
				2010	\$9.18
				2009	\$9.28
				2001	\$0.17
	CO CO 40	A LANE FIRE AUTHORITY		Fund Total:	\$98.28
	60-6040	60-6040-27101	Revenue	2022	\$437.27
		00-0040-27 10 1	Revenue	2022	\$1,118.24
				2021	\$1,116.24 \$541.62
				2019	\$499.89
				2019	\$90.16
				2017	\$6.43
				2016	\$0.28
				2015	\$0.02
				2014	\$0.02
				2013	\$7.73
				2012	\$8.10
				2011	\$7.32
				2010	\$7.17
				2009	\$6.88
				2001	\$0.08
		60-6040-27102	Interest Revenue	2022	\$97.25
				2021	\$85.20
				2020	\$95.89
				2019	\$123.61
				2018	\$32.34
				2017	\$2.36
				2016	\$0.13
				2015	\$0.01
				2014	\$0.01
				2013	\$5.19
				2012	\$6.03
				2011	\$5.96
				2010	\$6.36
				2009	\$6.60
				2001	\$0.13
		60-6040-27103	Refund Interest Revenue	2023	\$0.00



District	Fund	Account	Description	Year	Period Revenue
				Fund Total:	\$3,198.28
				District Total:	\$3,296.56
				Totals by Year: 2023	\$0.00
				2022	\$534.52
				2021	\$1,203.44
				2020	\$637.51
				2019	\$623.50
				2018	\$122.50
				2017	\$8.79
				2016	\$0.96
				2015	\$0.08
				2014	\$0.08
				2013	\$31.51
				2012	\$34.71
				2011	\$32.96
				2010	\$33.06
				2009	\$32.45

2001

\$0.49




District	Fund	Account	Description		Year	Period Revenue
LORANE	RURAL	FIRE PROTECTION DISTRICT				
	60-6042	2 LORANE RFPD				
		60-6042-27101	Revenue		2022	\$8.34
					2021	\$18.68
					2020	\$12.30
					2019	\$11.34
					2018	\$2.08
					2017	\$0.14
					2016	\$0.02
					2013	\$0.54
					2012	\$0.57
					2011	\$0.57
					2010	\$0.53
					2009	\$0.51
					2001	\$0.01
		60-6042-27102	Interest Revenue		2022	\$1.85
					2021	\$1.89
					2020	\$2.17
					2019	\$2.80
					2018	\$0.75
					2017	\$0.04
					2016	\$0.01
					2013	\$0.36
					2012	\$0.42
					2011	\$0.46
					2010	\$0.47
					2009	\$0.49
					2001	\$0.01
				Fund	l Total:	\$67.35
				Distric	t Total:	\$67.35
				Totals by Year:	2022	\$10.19
					2021	\$20.57
					2020	\$14.47
					2019	\$14.14
					2018	\$2.83
					2017	\$0.18
					2016	\$0.03
					2013	\$0.90
					2012	\$0.99
					2012	\$1.03
					2010	\$1.00
					2009	\$1.00
					2001	\$0.02



District Fund Account	<u>t</u>	Description	Year	Period Revenue
LOWELL RURAL FIRE PRO				
	LL RFPD			
60-6044-	-27101	Revenue	2022	\$40.48
			2021	\$90.77
			2020	\$56.95
			2019	\$52.25
			2018	\$9.32
			2017	\$0.66
			2016	\$0.07
			2015	\$0.01
			2014	\$0.01
			2013	\$1.99
			2012	\$2.18
			2011	\$2.00
			2010 2009	\$2.07 \$2.01
			2009	\$0.03
60-6044-	27102	Interest Revenue	2022	\$9.01
00-0044-	-27 102	interest Nevende	2021	\$9.18
			2020	\$10.08
			2019	\$12.95
			2018	\$3.36
			2017	\$0.25
			2016	\$0.03
			2013	\$1.33
			2012	\$1.63
			2011	\$1.63
			2010	\$1.84
			2009	\$1.92
			2001	\$0.04
60-6044-	-27103	Refund Interest Revenue	2023	\$0.00
			Fund Total:	\$314.05
			District Total:	\$314.05
			Totals by Year: 2023	\$0.00
			2022	\$49.49
			2021	\$99.95
			2020	\$67.03
			2019	\$65.20
			2018	\$12.68
			2017	\$0.91
			2016	\$0.10
			2015	\$0.01
			2014	\$0.01
			2013	\$3.32
			2012	\$3.81
			2011	\$3.63
			2010	\$3.91
			2009	\$3.93
			2001	\$0.07



District	Fund	Account	Description	Year	Period Revenue
MAPLET	ON FIRE	DEPARTMENT			
	60-606	MAPLETON FIRE DISTRICT			
		60-6060-27101	Revenue	2022	\$6.93
				2021	\$15.50
				2020	\$10.31
				2019	\$9.60
				2018	\$1.77
				2017	\$0.19
				2016	\$0.02
				2013	\$0.57
				2012	\$0.63
				2011	\$0.57
				2010 2009	\$0.56 \$0.53
		60-6060-27102	Interest Revenue	2009	\$0.53 \$1.54
		00-0000-27 102	interest Nevertue	2022	\$1.55
				2020	\$1.82
				2019	\$2.38
				2018	\$0.63
				2017	\$0.07
				2016	\$0.01
				2013	\$0.39
				2012	\$0.47
				2011	\$0.46
				2010	\$0.50
				2009	\$0.50
				2001	\$0.01
				Fund Total:	\$57.51
				District Total:	\$57.51
				Totals by Year: 2022	\$8.47
				2021	\$17.05
				2020	\$12.13
				2019	\$11.98
				2018	\$2.40
				2017	\$0.26
				2016	\$0.03
				2013	\$0.96
				2012	\$1.10
				2011	\$1.03
				2010	\$1.06
				2009	\$1.03
				2001	\$0.01



District	Fund	Account	Description		Year	Period Revenue
MCKENZ		AL FIRE PROTECTION DISTRICT				
	60-6072					
		60-6072-27101	Revenue		2022	\$112.95
					2021	\$254.21
					2020	\$183.81
					2019	\$157.24
					2018	\$28.41
					2017	\$2.01
					2016	\$0.21
					2015	\$0.02
					2014	\$0.02
					2013	\$6.26
					2012	\$6.68
					2011	\$6.13
					2010	\$5.79
					2009	\$6.03
		00 0070 07400			2001	\$0.07
		60-6072-27102	Interest Revenue		2022	\$25.10
					2021	\$25.72
					2020	\$32.55
					2019	\$38.90
					2018	\$10.20
					2017	\$0.74
					2016	\$0.09
					2015	\$0.01
					2014	\$0.01
					2013	\$4.20
					2012	\$4.97
					2011	\$4.99
					2010	\$5.13
					2009	\$5.78
		00 0070 07400	Defend later at December		2001	\$0.12
		60-6072-27103	Refund Interest Revenue		2023	\$0.00
				Fund	l Total:	\$928.35
				Distric	t Total:	\$928.35
				Totals by Year:	2023	\$0.00
					2022	\$138.05
					2021	\$279.93
					2020	\$216.36
					2019	\$196.14
					2018	\$38.61
					2017	\$2.75
					2016	\$0.30
					2015	\$0.03
					2013	\$0.03
					2014	\$10.46
					2012	\$11.65
					2011	\$11.12
					2010	\$10.92
					2009	\$11.81
					2001	\$0.19



District	Fund	Account	Description	Year	Period Revenue
MOHAW		EY RURAL FIRE PROTECTION DIST			
	60-6045				
		60-6045-27101	Revenue	2022	\$62.93
				2021	\$140.60
				2020	\$92.31
				2019	\$85.18
				2018	\$15.21
				2017	\$0.90
				2016	\$0.09
				2015	\$0.01
				2014	\$0.01
				2013	\$2.66
				2012	\$2.83
				2011	\$2.58
				2010	\$2.44 \$2.27
				2009 2001	\$2.27 \$0.04
		60-6045-27102	Interest Revenue	2022	\$0.04 \$14.00
		00-0043-27102	interest Revenue	2022	\$14.00 \$14.22
				2020	\$16.35
				2019	\$21.06
				2018	\$5.47
				2017	\$0.33
				2016	\$0.04
				2013	\$1.78
				2012	\$2.11
				2011	\$2.10
				2010	\$2.16
				2009	\$2.17
				2001	\$0.07
		60-6045-27103	Refund Interest Revenue	2023	\$0.00
				Fund Total:	\$491.92
				District Total:	\$491.92
				Totals by Year: 2023	\$0.00
				2022	\$76.93
				2021	\$154.82
				2020	\$108.66
				2019	\$106.24
				2018	\$20.68
				2017	\$1.23
				2016	\$0.13
				2015	\$0.01
				2014	\$0.01
				2013	\$4.44
				2012	\$4.94
				2011	\$4.68
				2010	\$4.60
				2009	\$4.44
				2001	\$0.11



District	Fund	Account	Description	Y	'ear	Period Revenue
MONRO	E RURAI	L FIRE PROTECTION DISTRICT 5J				
	60-6046	6 MONROE RFPD				
		60-6046-27101	Revenue		022	\$2.25
					.021	\$5.16
					020	\$3.29
					019	\$3.20
					018	\$0.60
					017	\$0.05
					013	\$0.13
					012	\$0.14
					011	\$0.13
					010	\$0.13
					009	\$0.12
		60-6046-27102	Interest Revenue		022	\$0.50
					021	\$0.51
					020	\$0.57
					019	\$0.79
					018	\$0.22
					017	\$0.02
					013	\$0.09
					012	\$0.11
					011	\$0.11
					010	\$0.11
				2	.009	\$0.11
				Fund T	otal:	\$18.34
				District T	otal:	\$18.34
				Totals by Year: 2	.022	\$2.75
				2	021	\$5.67
				2	020	\$3.86
					019	\$3.99
					018	\$0.82
					017	\$0.07
					013	\$0.22
					012	\$0.25
					012	\$0.24
					010	\$0.24 \$0.24
				2	009	\$0.23



District	Fund	Account	Description	Year	Period Revenue
OREGO	N DEPT.	OF FORESTRY			
	55-0000	OREGON DEPT. OF FORESTRY			
		55-0000-27101	Revenue	2022	\$19.93
				2021	\$49.64
				2020	\$32.59
				2019	\$29.41
				2018	\$5.54
				2017	\$0.30
				2016	\$0.03
				2013	\$1.14
				2012	\$1.22
				2011	\$1.06
				2010	\$0.95
				2009	\$0.98
		EE 0000 27102	Interest Devenue	2001 2022	\$0.01 \$4.44
		55-0000-27102	Interest Revenue	2022	\$4.44 \$5.02
				2021	\$5.02 \$5.77
					\$5.77 \$7.27
				2019 2018	\$1.98
					\$1.96 \$0.12
				2017 2016	\$0.12 \$0.01
				2013	\$0.01 \$0.77
				2013	\$0.77 \$0.91
				2012	\$0.91 \$0.87
				2010	\$0.85
				2010	\$0.83 \$0.94
				2009	\$0.94 \$0.02
		55-0000-27103	Refund Interest Revenue	2023	\$0.02
		00 0000 27 100	Rolana morost Rovonac	Fund Total:	\$171.77
	55-0001	OREGON DEPT. OF FORESTRY		Fullu Total.	φ171.77
		55-0001-27101	Revenue	2022	\$22.91
				2021	\$53.45
				2020	\$37.93
				2019	\$35.97
				2018	\$6.71
				2017	\$0.32
				2016	\$0.04
				2013	\$1.14
				2012	\$1.23
				2011	\$1.14
				2010	\$1.11
				2009	\$1.06
				2001	\$0.01
		55-0001-27102	Interest Revenue	2022	\$5.10
				2021	\$5.40
				2020	\$6.72
				2019	\$8.89
				2018	\$2.39
				2017	\$0.12
				2016	\$0.02
				2013	\$0.76
				2012	\$0.92



Fund Revenue Distribution For Period

From 06-16-2023 To 06-30-2023

District	Fund	Account	Description	Year	Period Revenue
		55-0001-27102	Interest Revenue	2011	\$0.93
				2010	\$0.99
				2009	\$1.02
				2001	\$0.02
		55-0001-27103	Refund Interest Revenue	2023	\$0.00
				Fund Total:	\$196.30
	55-0002				
		55-0002-27101	Revenue	2022	\$38.06
				2021	\$84.86
				2020	\$53.49
				2019	\$50.01
				2018	\$8.08
				2017	\$0.65
				2016	\$0.07
				2015	\$0.01
				2014	\$0.01
				2013	\$2.06
				2012	\$2.14
				2011	\$1.94
				2010	\$1.80
				2009	\$1.82
				2001	\$0.03
		55-0002-27102	Interest Revenue	2022	\$8.47
				2021	\$8.58
				2020	\$9.46
				2019	\$12.36
				2018	\$2.90
				2017	\$0.23
				2016	\$0.03
				2013	\$1.38
				2012	\$1.59
				2012	\$1.58
				2010	\$1.60
				2009	\$1.74
				2009	\$0.04
		55-0002-27103	Refund Interest Revenue	2023	\$0.04
		33-0002-27 103	reduid interest revenue		
	55_0003	OREGON DEPT. OF FORESTRY		Fund Total:	\$294.99
	33-0003	55-0003-27101	Revenue	2022	\$43.77
		00 0000 21 101	Trovollad	2021	\$101.78
				2020	\$69.01
				2019	\$65.09
				2018	\$10.72
				2017	\$0.81
				2016	\$0.09
				2015	\$0.01
				2013	\$0.01
				2014	\$0.01 \$2.57
				2013	\$2.57 \$2.79
				2011	\$2.57
				2010	\$2.51
				2009	\$2.39
				2001	\$0.03



District	Fund	Account	Description		Year	Period Revenue
		55-0003-27102	Interest Revenue		2022	\$9.73
					2021	\$10.31
					2020	\$12.24
					2019	\$16.10
					2018	\$3.84
					2017	\$0.31
					2016	\$0.04
					2013	\$1.72
					2012	\$2.07
					2011	\$2.09
					2010	\$2.22
					2009	\$2.29
					2001	\$0.04
		55-0003-27103	Refund Interest Revenue		2023	\$0.00
				Fund	d Total:	\$367.15
				Distric	t Total:	\$1,030.21
				Totals by Year:	2023	\$0.00
					2022	\$152.4
					2021	\$319.04
					2020	\$227.2
					2019	\$225.10
					2018	\$42.16
					2017	\$2.86
					2016	\$0.33
					2015	\$0.02
					2014	\$0.02
					2013	\$11.54
					2012	\$12.87
					2011	\$12.18
					2010	\$12.03
					2009	\$12.24
					2001	\$0.20



District	Fund	Account	Description		Year	Period Revenue
PLEASA	NT HILL	RURAL FIRE PROTECTION DIST				
	60-6048	B PLEASANT HILL RFPD				
		60-6048-27101	Revenue		2022	\$32.03
					2021	\$70.88
					2020	\$46.62
					2019	\$42.46
					2018	\$7.64
					2017	\$0.55
					2016	\$0.06
					2013	\$1.70
					2012	\$1.78
					2011	\$1.60
					2010	\$1.51
					2009	\$1.40
					2001	\$0.02
		60-6048-27102	Interest Revenue		2022	\$7.11
					2021	\$7.18
					2020	\$8.28
					2019	\$10.52
					2018	\$2.75
					2017	\$0.21
					2016	\$0.03
					2013	\$1.14
					2012	\$1.32
					2011	\$1.30
					2010	\$1.33
					2009	\$1.34
					2001	\$0.03
		60-6048-27103	Refund Interest Revenue		2023	\$0.00
				Fund	l Total:	\$250.79
				Distric	t Total:	\$250.79
				Totals by Year:	2023	\$0.00
					2022	\$39.14
					2021	\$78.06
					2020	\$54.90
					2019	\$52.98
					2018	\$10.39
					2017	\$0.76
					2016	\$0.09
					2013	\$2.84
					2012	\$3.10
					2011	\$2.90
					2010	\$2.84
					2009	\$2.74
					2001	\$0.05



District F	und	Account	Description	Year	Period Revenue
SANTA CL	ARA R	URAL FIRE PROTECTION DIST			
6	0-6052	SANTA CLARA RFPD			
		60-6052-27101	Revenue	2022	\$81.80
				2021	\$183.87
				2020	\$122.15
				2019	\$112.94
				2018	\$20.41
				2017	\$1.45
				2016	\$0.15
				2015	\$0.01
				2014	\$0.01
				2013	\$5.06
				2012	\$5.35
				2011	\$4.88
				2010	\$4.70
				2009	\$4.35
				2001	\$0.04
		60-6052-27102	Interest Revenue	2022	\$18.19
				2021	\$18.62
				2020	\$21.62
				2019	\$27.94
				2018	\$7.32
				2017	\$0.53
				2016	\$0.07
				2015	\$0.01
				2014	\$0.01
				2013	\$3.40
				2012	\$3.97
				2011	\$3.98
				2010	\$4.16
				2009	\$4.17
				2001	\$0.06
		60-6052-27103	Refund Interest Revenue	2023	\$0.00
				Fund Total	\$661.22
				District Total	\$661.22
				Totals by Year: 2023	\$0.00
				2022	\$99.99
				2021	\$202.49
				2020	\$143.77
				2019	\$140.88
				2018	\$27.73
				2017	\$1.98
				2016	\$0.22
				2015	\$0.02
				2014	\$0.02
				2013	\$8.46
				2012	\$9.32
				2011	\$8.86
				2010	\$8.86
				2009	\$8.52
				2001	\$0.10



Fund Revenue Distribution For Period

From 06-16-2023 To 06-30-2023

District	Fund	Account	Description		Year	Period Revenue
SIUSLAV	W VALLE	Y FIRE & RESCUE				
	60-6056	S SIUSLAW VALLEY FIRE & RESCUE				
		60-6056-27101	Revenue		2022	\$210.60
					2021	\$474.68
					2020	\$310.34
					2019	\$285.69
					2018	\$37.85
					2017	\$2.67
					2016	\$0.28
					2015	\$0.02
					2014	\$0.02
					2013	\$6.94
					2012	\$7.05
					2011	\$6.43
					2010	\$4.93
					2009	\$4.60
					2001	\$0.06
		60-6056-27102	Interest Revenue		2022	\$46.84
					2021	\$48.05
					2020	\$54.95
					2019	\$70.65
					2018	\$13.57
					2017	\$0.99
					2016	\$0.13
					2015	\$0.01
					2014	\$0.01
					2013	\$4.65
					2012	\$5.25
					2011	\$5.24
					2010	\$4.37
					2009	\$4.40
					2001	\$0.09
		60-6056-27103	Refund Interest Revenue		2023	\$0.00
				Fund	l Total:	\$1,611.36
				Distric	t Total:	\$1,611.36
				Totals by Year:	2023	\$0.00
					2022	\$257.44
					2021	\$522.73
					2020	\$365.29
					2019	\$356.34
					2018	\$51.42
					2017	\$3.66
					2017	\$0.41
					2015	\$0.03
					2014	\$0.03
					2013	\$11.59
					2012	\$12.30
					2011	\$11.67
					2010	\$9.30
					2009	\$9.00
					2000	Ψ5.00



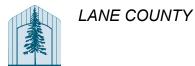
District	Fund	Account	Description		Year	Period Revenue
SOUTH		OUNTY FIRE & RESCUE				
	60-6065	SOUTH LANE COUN				
		60-6065-27101	Revenue		2022	\$243.26
					2021	\$540.68
					2020	\$418.73
					2019	\$383.76
					2018	\$69.78
					2017	\$4.97
					2016	\$0.52
					2015	\$0.03
					2014	\$0.03
					2013	\$12.46
					2012	\$9.38
					2011	\$8.53
					2010	\$8.16
					2009	\$7.69
		60-6065-27102	Interest Revenue		2022	\$54.11
					2021	\$54.73
					2020	\$74.14
					2019	\$94.91
					2018	\$25.04
					2017	\$1.82
					2016	\$0.23
					2015	\$0.02
					2014	\$0.02
					2013	\$8.36
					2012	\$6.98
					2011	\$6.95
					2010	\$7.23 \$7.27
		60-6065-27103	Refund Interest Revenue		2009 2023	\$7.37 \$0.00
		00-0003-27 103	Return miletest Revenue	From	_	\$2,049.89
					l Total:	
				Distric	t Total:	\$2,049.89
				Totals by Year:		\$0.00
					2022	\$297.37
					2021	\$595.41
					2020	\$492.87
					2019	\$478.67
					2018	\$94.82
					2017	\$6.79
					2016	\$0.75
					2015	\$0.05
					2014	\$0.05
					2013	\$20.82
					2012	\$16.36
					2012	\$15.48
					2010	\$15.46 \$15.39
					2010	
					2009	\$15.06



Fund Revenue Distribution For Period

From 06-16-2023 To 06-30-2023

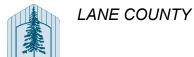
District	Fund	Account	Description	Year	Period Revenue
SOUTH	ERN LAN	E COUNTY FIRE PROTECTION DIS			
	60-6064	SOUTHERN LANE COUNTY FIRE PR	OTECTION DISTRICT		
		60-6064-27101	Revenue	2001	\$0.03
		60-6064-27102	Interest Revenue	2001	\$0.05
				Fund Total:	\$0.08
				District Total:	\$0.08
				Totals by Year: 2001	\$0.08



Fund Revenue Distribution For Period

From 06-16-2023 To 06-30-2023

District	Fund	Account	Description	Year	Period Revenue
SWISSH	IOME DE	ADWOOD RURAL FIRE PROTECTION			
	60-606	SWISSHOME DEADWOOD RFPD			
		60-6068-27101	Revenue	2022	\$6.00
				2021	\$13.38
				2020	\$8.86
				2019	\$8.17
				2018	\$1.14
				2017	\$0.08
				2016	\$0.01
				2013	\$0.26
				2012	\$0.29
				2011	\$0.26
				2010	\$0.25
		00 0000 07400		2009	\$0.24
		60-6068-27102	Interest Revenue	2022	\$1.35
				2021 2020	\$1.37 \$1.58
				2020	\$1.56 \$2.02
				2018	\$2.02 \$0.42
				2017	\$0.42 \$0.02
				2013	\$0.02 \$0.17
				2012	\$0.17
				2012	\$0.21
				2010	\$0.22
				2009	\$0.23
				2001	\$0.01
				Fund Total:	\$46.76
				District Total:	\$46.76
				Totals by Year: 2022	\$7.35
				2021	\$14.75
				2020	\$10.44
				2019	\$10.19
				2018	\$1.56
				2017	\$0.10
				2016	\$0.01
				2013	\$0.43
				2012	\$0.51
				2012	\$0.47
				2010	\$0.47
				2009	\$0.47
				2009	\$0.47 \$0.01
				2001	φυ.υ1



District	Fund	Account	Description		Year	Period Revenue
UPPER		ZIE RURAL FIRE PROTECTION DIS				
	60-607					
		60-6075-27101	Revenue		2022	\$16.70
					2021	\$36.83
					2020	\$28.41
					2019	\$25.47
					2018	\$4.57
					2017	\$0.33
					2016	\$0.04
					2013	\$1.05
					2012	\$0.80
					2011	\$0.72
					2010	\$0.58
					2009	\$0.53
					2001	\$0.01
		60-6075-27102	Interest Revenue		2022	\$3.72
					2021	\$3.76
					2020	\$5.01
					2019	\$6.30
					2018	\$1.64
					2017	\$0.12
					2016	\$0.02
					2013	\$0.71
					2012	\$0.60
					2011	\$0.58
					2010	\$0.52
					2009	\$0.51
					2001	\$0.01
				Fund	d Total:	\$139.54
				Distric	t Total:	\$139.54
				Totals by Year:	2022	\$20.42
					2021	\$40.59
					2020	\$33.42
					2019	\$31.77
					2018	\$6.21
					2017	\$0.45
					2016	\$0.06
					2013	\$1.76
					2012	\$1.40
					2012	\$1.30
					2010	\$1.10
					2009	\$1.04
					2001	\$0.02



District	Fund	Account	Description	Year	Period Revenue
WILLAK		URAL FIRE PROTECTION DIST			
	60-6080				
		60-6080-27101	Revenue	2022	\$44.13
				2021	\$97.96
				2020	\$66.68
				2019	\$61.60
				2018	\$11.12
				2017	\$0.79
				2016	\$0.08 \$0.01
				2015 2014	\$0.01
				2014	\$0.01 \$2.64
				2013	\$2.04 \$2.81
				2012	\$2.56
				2010	\$2.47
				2009	\$2.35
				2001	\$0.03
		60-6080-27102	Interest Revenue	2022	\$9.82
		00 0000 27 102	merestrevende	2021	\$9.94
				2020	\$11.80
				2019	\$15.22
				2018	\$3.98
				2017	\$0.30
				2016	\$0.04
				2013	\$1.77
				2012	\$2.09
				2011	\$2.08
				2010	\$2.19
				2009	\$2.25
				2001	\$0.05
		60-6080-27103	Refund Interest Revenue	2023	\$0.00
				Fund Total:	\$356.77
				District Total:	\$356.77
				Totals by Year: 2023	\$0.00
				2022	\$53.95
				2021	\$107.90
				2020	\$78.48
				2019	\$76.82
				2018	\$15.10
				2017	\$1.09
				2016	\$0.12
				2015	\$0.01 \$0.01
				2014	
				2013	\$4.41
				2012	\$4.90
				2011	\$4.64
				2010	\$4.66
				2009	\$4.60
				2001	\$0.08



District	Fund	Account	Description		Year	Period Revenue
ZUMWA	LT RURA	L FIRE PROTECTION DISTRICT				
	60-6084	ZUMWALT RFPD				
		60-6084-27101	Revenue		2022	\$24.60
					2021	\$56.26
					2020	\$36.44
					2019	\$33.76
					2018	\$6.24
					2017	\$0.44
					2016	\$0.05
					2013	\$1.32
					2012	\$1.37
					2011	\$1.25
					2010	\$1.19
					2009	\$1.13
					2001	\$0.02
		60-6084-27102	Interest Revenue		2022	\$5.46
					2021	\$5.71
					2020	\$6.44
					2019	\$8.35
					2018	\$2.23
					2017	\$0.15
					2016	\$0.02
					2013	\$0.89
					2012	\$1.03
					2011	\$1.02
					2010	\$1.06
					2009	\$1.09
					2001	\$0.02
		60-6084-27103	Refund Interest Revenue		2023	\$0.00
				Fund	d Total:	\$197.54
				Distric	t Total:	\$197.54
				Totals by Year:	2023	\$0.00
					2022	\$30.06
					2021	\$61.97
					2020	\$42.88
					2019	\$42.11
					2018	\$8.47
					2017	\$0.59
					2016	\$0.07
					2013	\$2.21
					2013	\$2.21 \$2.40
					2011	\$2.27
					2010	\$2.25
					2009	\$2.22
					2001	\$0.04

Page 1



District	Fund	Account	Description	Year	Period Revenue
FERN RI		RARY DISTRICT			
	69-6925	FERN RIDGE LIBRARY DISTRICT			
		69-6925-27101	Revenue	2022	\$55.55
				2021	\$123.23
				2020	\$80.29
				2019	\$73.48
				2018	\$13.17
				2017	\$0.94
				2016	\$0.08
				2015	\$0.01
				2014	\$0.01
				2013	\$2.30
				2012	\$2.50
				2011	\$2.35
				2010	\$2.29
				2009	\$2.15
				2001	\$0.02
		69-6925-27102	Interest Revenue	2022	\$12.35
				2021	\$12.48
				2020	\$14.22
				2019	\$18.17
				2018	\$4.73
				2017	\$0.35
				2016	\$0.04
				2013	\$1.54
				2012	\$1.86
				2011	\$1.91
				2010	\$2.03
				2009	\$2.06
				2001	\$0.03
		69-6925-27103	Refund Interest Revenue	2023	\$0.00
				Fund Total:	\$430.14
				District Total:	\$430.14
				Totals by Year: 2023	\$0.00
				2022	\$67.90
				2021	\$135.71
				2020	\$94.51
				2019	\$91.65
				2018	\$17.90
				2017	\$1.29
				2016	\$0.12
				2015	\$0.01
					\$0.01
				2014	
				2013	\$3.84
				2012	\$4.36
				2011	\$4.26
				2010	\$4.32
				2009	\$4.21
				2001	\$0.05



District	Fund	Account	Description		Year	Period Revenue
LANE LI	IBRARY I	DISTRICT				
	69-6950	LANE LIBRARY DISTRICT				
		69-6950-27101	Revenue		2022	\$33.69
					2021	\$75.25
					2020	\$49.63
					2019	\$45.82
					2018	\$8.20
					2017	\$0.56
					2016	\$0.06
					2013	\$1.76
					2012	\$1.88
					2011	\$1.68
					2010	\$1.62
			_		2009	\$1.48
		69-6950-27102	Interest Revenue		2022	\$7.51
					2021	\$7.63
					2020	\$8.79
					2019	\$11.34
					2018	\$2.94
					2017	\$0.21
					2016	\$0.03
					2013	\$1.19
					2012	\$1.40
					2011	\$1.37
					2010	\$1.43
		00 0050 07400	Defend by terror t December		2009	\$1.42
		69-6950-27103	Refund Interest Revenue		2023	\$0.00
				Fund	d Total:	\$266.89
				Distric	t Total:	\$266.89
				Totals by Year:	2023	\$0.00
					2022	\$41.20
					2021	\$82.88
					2020	\$58.42
					2019	\$57.16
					2018	\$11.14
					2017	\$0.77
					2016	\$0.09
					2013	\$2.95
					2012	\$3.28
					2012	\$3.05
					2010	\$3.05 \$3.05
					2009	\$2.90



Fund Revenue Distribution For Period

From 06-16-2023 To 06-30-2023 District Fund Year **Period Revenue** Account Description SIUSLAW PUBLIC LIBRARY DISTRICT 69-6975 SIUSLAW PUBLIC LIBRARY DISTRICT 69-6975-27101 Revenue 2022 \$78.43 2021 \$175.76 2020 \$114.94 2019 \$105.96 2018 \$18.95 2017 \$1.34 2016 \$0.14 2015 \$0.01 2014 \$0.01 2013 \$4.27 2012 \$4.58 2011 \$4.20 2010 \$4.06 2009 \$3.78 2001 \$0.05 69-6975-27102 Interest Revenue 2022 \$17.44 2021 \$17.80 2020 \$20.36 2019 \$26.21 2018 \$6.80 2017 \$0.50 2016 \$0.06 2015 \$0.01 2014 \$0.01 2013 \$2.86 2012 \$3.41 2011 \$3.42 2010 \$3.59 2009 \$3.62 2001 \$0.08 69-6975-27103 Refund Interest Revenue 2023 \$0.00 **Fund Total:** \$622.65 **District Total:** \$622.65 Totals by Year: 2023 \$0.00 2022 \$95.87 2021 \$193.56 2020 \$135.30 2019 \$132.17 2018 \$25.75 2017 \$1.84 2016 \$0.20 2015 \$0.02 2014 \$0.02 2013 \$7.13 2012 \$7.99 2011 \$7.62 2010 \$7.65 2009 \$7.40 2001 \$0.13



District	Fund	Account	Description	Year	Period Revenue
RIVER F		RK & RECREATION DISTRICT			
	70-7010		REATION DISTRICT		
		70-7010-27101	Revenue	2022	\$148.92
				2021	\$335.38
				2020	\$222.56
				2019	\$205.44
				2018	\$37.29
				2017	\$2.65
				2016	\$0.28
				2015	\$0.02
				2014	\$0.02
				2013	\$9.22
				2012	\$9.82
				2011	\$8.88
				2010	\$8.51
				2009	\$7.93
				2001	\$0.10
		70-7010-27102	Interest Revenue	2022	\$33.10
				2021	\$33.95
				2020	\$39.41
				2019	\$50.79
				2018	\$13.38
				2017	\$0.97
				2016	\$0.12
				2015	\$0.01
				2014	\$0.01
				2013	\$6.19
				2012	\$7.30
				2011	\$7.23
				2010	\$7.54
				2009	\$7.60
				2001	\$0.16
		70-7010-27103	Refund Interest Revenue	2023	\$0.00
				Fund Total:	\$1,204.78
				District Total:	\$1,204.78
				Totals by Year: 2023	\$0.00
				2022	\$182.02
				2021	\$369.33
				2020	\$261.97
				2019	\$256.23
				2018	\$50.67
				2017	\$3.62
				2016	\$0.40
				2015	\$0.03
				2014	\$0.03
				2013	\$15.41
				2012	\$17.12
				2011	\$16.11
				2010	\$16.05
				2009	\$15.53
				2001	\$0.26



District	Fund	Account	Description		Year	Period Revenue
WILLAN		ARK & RECREATION DISTRIC	Т			
	70-7020		CREATION DISTRICT			
		70-7020-27101	Revenue		2022	\$862.77
					2021	\$1,928.37
					2020	\$1,285.32
					2019	\$1,211.66
					2018	\$220.44
					2017	\$15.77
					2016	\$1.68
					2015	\$0.13
					2014	\$0.14
					2013	\$52.48
					2012	\$46.38
					2011	\$41.96 \$30.75
					2010 2009	\$39.75 \$37.80
					2009	\$0.55
		70-7020-27102	Interest Revenue		2001	\$0.55 \$191.92
		70-7020-27 102	iliterest Neveride		2022	\$195.21
					2021	\$227.59
					2019	\$299.63
					2018	\$79.08
					2017	\$5.79
					2016	\$0.74
					2015	\$0.07
					2014	\$0.08
					2013	\$35.19
					2012	\$34.51
					2011	\$34.17
					2010	\$35.22
					2009	\$36.22
					2001	\$0.84
		70-7020-27103	Refund Interest Revenue		2023	\$0.00
				Fund	d Total:	\$6,921.46
				Distric	t Total:	\$6,921.46
				Totals by Year:	2023	\$0.00
					2022	\$1,054.69
					2021	\$2,123.58
					2020	\$1,512.91
					2019	\$1,511.29
					2018	\$299.52
					2017	\$21.56
					2016	\$2.42
					2015	\$0.20
					2014	\$0.22
					2013	\$87.67
					2012	\$80.89
					2012	\$76.13
					2010	\$74.97
					2009	\$74.97 \$74.02
					2009	\$1.39
					2001	Ψ1.33



Alsea School District 73	District	Fund	Account	Description		Year	Period Revenue
45-4114-27101 Revenue 2022 \$0.92 2020 \$1.12 2019 \$1.02 2018 \$0.19 2017 \$0.01 2013 \$0.04 2011 \$0.04 2011 \$0.04 2011 \$0.04 2011 \$0.04 2011 \$0.04 2011 \$0.04 2011 \$0.04 2011 \$0.04 2011 \$0.04 2011 \$0.04 2011 \$0.04 2011 \$0.04 2011 \$0.04 2011 \$0.04 2011 \$0.04 2011 \$0.05 2020 \$0.03 2020 \$0.28 2019 \$0.40 2019 \$0.40 2019 \$0.40 2019 \$0.40 2019 \$0.06 2019 \$0.06 2019 \$0.06 2010 \$0.06 2011 \$0.09 2011 \$0.09 2011 \$0.09 2011 \$0.09 2011 \$0.09	ALSEA S	SCHOOL	DISTRICT 7J				
\$2.26 \$2.26 \$2.26 \$2.20 \$1.12 \$2.26 \$2.20 \$1.12 \$2.21 \$2.21 \$2.21 \$2.21 \$2.21 \$2.21 \$2.21 \$2.21 \$2.21 \$2.21 \$2.21 \$2.21 \$2.21 \$2.21 \$2.21 \$2.21 \$2.21 \$2.21 \$2.22 \$2.21 \$2.22 \$2.23 \$2.23 \$2.24 \$2.21 \$2.24 \$2.21 \$2.24 \$2.21 \$2.25		45-4114	4 ALSEA SCHOOL DISTRICT 7J				
\$1.12 2020 \$1.12 2019 \$1.02 2018 \$0.19 2017 \$0.01 2013 \$0.04 2012 \$0.04 2011 \$0.04 2010 \$0.04 45-4114-27102 Interest Revenue 2022 \$0.33 2020 \$0.28 2021 \$0.36 2020 \$0.28 2021 \$0.36 2020 \$0.28 2021 \$0.36 2020 \$0.28 2021 \$0.36 2021 \$0			45-4114-27101	Revenue		2022	\$0.92
Section Sect							
2018 \$0.19 2017 \$0.01 2013 \$0.04 2012 \$0.04 2011 \$0.04 2010 \$0.04 2010 \$0.04 2010 \$0.04 2010 \$0.04 2010 \$0.04 2010 \$0.04 2010 \$0.04 2010 \$0.04 2010 \$0.04 2010 \$0.04 2010 \$0.05 2020 \$0.33 2020 \$0.28 2010 \$0.40 2018 \$0.10 2013 \$0.06 2010 \$0.06 \$0							
2017 \$0.01 2013 \$0.04 2012 \$0.04 2011 \$0.04 2011 \$0.04 2010 \$0.04 2010 \$0.04 \$0.04 \$0.09 \$0.04 \$0.09 \$0.04 \$0.09 \$0.04 \$0.09 \$0.04 \$0.09 \$0.04 \$0.09 \$0.04 \$0.09 \$0.04 \$0.09 \$0.04 \$0.09 \$0.06 \$0.09 \$0.09 \$0.06 \$0.09 \$0.09 \$0.00 \$0.							
2013 \$0.04 2012 \$0.04 2011 \$0.04 2010 \$0.04 2010 \$0.04 2010 \$0.04 2010 \$0.04 2009 \$0.04 \$0.09 \$0.04 \$0.09 \$0.04 \$0.09 \$0.04 \$0.06 \$0.0							
2012 \$0.04 2011 \$0.04 2010 \$0.04 2010 \$0.04 2010 \$0.04 2009 \$0.04 2009 \$0.04 2009 \$0.04 2022 \$0.33 2021 \$0.36 2020 \$0.28 2019 \$0.40 2018 \$0.10 2013 \$0.04 2012 \$0.05 2010 \$0.06 2009 \$0.06							
Company Comp							
100 100							
Solition							
Interest Revenue 2022 \$0.33 2021 \$0.36 2020 \$0.28 2019 \$0.40 2018 \$0.10 2013 \$0.04 2012 \$0.05 2011 \$0.05 2010 \$0.06 2009 \$0.06 Fund Total: \$7.45 District Total: \$7.45 2021 \$2.62 2020 \$1.40 2019 \$1.42 2018 \$0.29 2017 \$0.01 2013 \$0.08 2012 \$0.09 2011 \$0.00 2011 \$0.00 2012 \$0.00 2013 \$0.00 2014 \$0.00 2015 \$0.00 2016 \$0.00 2017 \$0.00 2018 \$0.00 2019 \$0.00 2010 \$0.00 2010 \$0.00 2010 \$0.00 2010 \$0.00 2010 \$0.00 2010 \$0.00 2010 \$0.00 2010 \$0.00 2010 \$0.00 2010 \$0.00 2010 \$0.00 2010 \$0.00 2010 \$0.00 2010 \$0.00 2010 \$0.00 2010 \$0.00 2010 \$0.00 2010 \$0.00 2010 \$0.00 2							
2021 \$0.36 2020 \$0.28 2019 \$0.40 2018 \$0.10 2013 \$0.04 2012 \$0.05 2011 \$0.05 2010 \$0.06 2009 2009 \$0.06 2009							
2020 \$0.28 2019 \$0.40 2018 \$0.10 2013 \$0.04 2012 \$0.05 2011 \$0.05 2010 \$0.06 2009 \$0.06 Fund Total: \$7.45 District Total: \$7.45 Totals by Year: 2022 \$1.25 2021 \$2.62 2020 \$1.40 2019 \$1.42 2018 \$0.29 2017 \$0.01 2013 \$0.08 2012 \$0.09 2011 \$0.09 2011 \$0.09 2011 \$0.09 2010 \$0.10			45-4114-27102	Interest Revenue			
2019 \$0.40 2018 \$0.10 2013 \$0.04 2012 \$0.05 2011 \$0.05 2010 \$0.06 2009 \$0.06 \$0.							
2018 \$0.10							
2013 \$0.04 2012 \$0.05 2011 \$0.05 2010 \$0.06 2009 \$0.06 2009 \$0.06 Fund Total: \$7.45 District Total: \$7.45 Totals by Year: 2022 \$1.25 2021 \$2.62 2020 \$1.40 2019 \$1.42 2018 \$0.29 2017 \$0.01 2013 \$0.08 2012 \$0.09 2011 \$0.09 2011 \$0.09 2010 \$0.10							
2012 \$0.05							
2011 \$0.05							
2010 \$0.06 2009 \$0.06 Fund Total: \$7.45 District Total: \$7.45 Totals by Year: 2022 \$1.25 2021 \$2.62 2020 \$1.40 2019 \$1.42 2018 \$0.29 2017 \$0.01 2013 \$0.08 2012 \$0.09 2011 \$0.09 2010 \$0.10							
Totals by Year: 2009 \$0.06							
Fund Total: \$7.45 District Total: \$7.45 Totals by Year: 2022 \$1.25 2021 \$2.62 2020 \$1.40 2019 \$1.42 2018 \$0.29 2017 \$0.01 2013 \$0.08 2012 \$0.09 2011 \$0.09 2010 \$0.10							
District Total: \$7.45 Totals by Year: 2022 \$1.25 2021 \$2.62 2020 \$1.40 2019 \$1.42 2018 \$0.29 2017 \$0.01 2013 \$0.08 2012 \$0.09 2011 \$0.09 2010 \$0.10						2009	\$0.06
Totals by Year: 2022 \$1.25 2021 \$2.62 2020 \$1.40 2019 \$1.42 2018 \$0.29 2017 \$0.01 2013 \$0.08 2012 \$0.09 2011 \$0.09 2010 \$0.10					Fund	d Total:	\$7.45
2021 \$2.62 2020 \$1.40 2019 \$1.42 2018 \$0.29 2017 \$0.01 2013 \$0.08 2012 \$0.09 2011 \$0.09 2010 \$0.10					Distric	t Total:	\$7.45
2020 \$1.40 2019 \$1.42 2018 \$0.29 2017 \$0.01 2013 \$0.08 2012 \$0.09 2011 \$0.09 2010 \$0.10					Totals by Year:	2022	\$1.25
2019 \$1.42 2018 \$0.29 2017 \$0.01 2013 \$0.08 2012 \$0.09 2011 \$0.09 2010 \$0.10						2021	\$2.62
2018 \$0.29 2017 \$0.01 2013 \$0.08 2012 \$0.09 2011 \$0.09 2010 \$0.10						2020	\$1.40
2017 \$0.01 2013 \$0.08 2012 \$0.09 2011 \$0.09 2010 \$0.10						2019	\$1.42
2013 \$0.08 2012 \$0.09 2011 \$0.09 2010 \$0.10						2018	\$0.29
2012 \$0.09 2011 \$0.09 2010 \$0.10						2017	\$0.01
2012 \$0.09 2011 \$0.09 2010 \$0.10							
2011 \$0.09 2010 \$0.10							
2010 \$0.10							
						2009	\$0.10



District	Fund	Account	Description	Year	Period Revenue
BETHEL	SCHOO	L DISTRICT 52			
	45-4052	BETHEL SCHOOL DISTRICT 52			
		45-4052-27101	Revenue	2022	\$1,282.38
				2021	\$2,842.47
				2020	\$1,880.58
				2019	\$1,735.16
				2018	\$310.87
				2017	\$21.72
				2016	\$2.23
				2015	\$0.23
				2014	\$0.23
				2013	\$85.88
				2012	\$93.00
				2011	\$84.17
				2010	\$81.50
				2009	\$87.58
				2001	\$1.08
		45-4052-27102	Interest Revenue	2022	\$443.99
				2021	\$436.04
				2020	\$504.85
				2019	\$653.04
				2018	\$157.71
				2017	\$12.01
				2016	\$1.54
				2015	\$0.20
				2014	\$0.22
				2013	\$89.66
				2012	\$107.71
				2011	\$106.71
				2010	\$112.43
				2009	\$130.62
		4E 40E2 27402	Refund Interest Revenue	2001 2023	\$2.60
		45-4052-27103	Refund interest Revenue		\$0.00
	47-4521	BETHEL SCHOOL DISTRICT 52 BONI	1	Fund Total:	\$11,268.41
	47-4021	47-4521-27101	Revenue	2022	\$439.69
		77 4021 27 101	Toveride	2021	\$1,013.09
				2020	\$689.40
				2019	\$542.03
				2018	\$96.21
				2017	\$6.94
				2016	\$0.72
		47-4521-27102	Interest Revenue	2022	\$152.22
				2021	\$155.40
				2020	\$185.04
				2019	\$204.00
				2018	\$48.80
				2017	\$3.84
				2016	\$0.50
		47-4521-27103	Refund Interest Revenue	2023	\$0.02
				Fund Total:	\$3,537.90



District Fund Period Revenue Account Description Year **District Total:** \$14,806.31 2023 \$0.02 Totals by Year: 2022 \$2,318.28 2021 \$4,447.00 2020 \$3,259.87 2019 \$3,134.23 2018 \$613.59 2017 \$44.51 2016 \$4.99 2015 \$0.43 2014 \$0.45 2013 \$175.54 2012 \$200.71 2011 \$190.88 2010 \$193.93

2009

2001

\$218.20

\$3.68



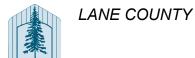
District	Fund	Account	Description	,	Year	Period Revenue
BLACHL	Y SCHO	OL DISTRICT 90				_
	45-4090	BLACHLY SCHOOL DISTRICT				
		45-4090-27101	Revenue	2	2022	\$24.87
				2	2021	\$55.10
				2	2020	\$35.37
				2	2019	\$32.76
					2018	\$5.79
					2017	\$0.40
					2016	\$0.04
					2013	\$1.24
					2012	\$1.38
					2011	\$1.22
					2010	\$1.22
					2009	\$1.16
					2001	\$0.01
		45-4090-27102	Interest Revenue		2022	\$8.58
					2021	\$8.44
					2020	\$9.49
					2019	\$12.34
					2018	\$2.94
					2017	\$0.22
					2016	\$0.03 \$1.30
					2013 2012	\$1.30 \$1.60
					2012	\$1.50 \$1.54
					2011	\$1.68
					2009	\$1.72
					2001	\$0.04
		45-4090-27103	Refund Interest Revenue		2023	\$0.00
				Fund 1		\$210.48
				District 1	ı otai:	\$210.48
					2023	\$0.00
				2	2022	\$33.45
				2	2021	\$63.54
				2	2020	\$44.86
				2	2019	\$45.10
				2	2018	\$8.73
				2	2017	\$0.62
				2	2016	\$0.07
					2013	\$2.54
					2012	\$2.98
					2011	\$2.76
					2010	\$2.90
					2009	\$2.88
					2001	\$0.05
						+



District	Fund	Account	Description		Year	Period Revenue
CRESW	ELL SCH	OOL DISTRICT 40				
	45-4040	CRESWELL SCHOOL DISTRICT 40				
		45-4040-27101	Revenue		2022	\$376.69
					2021	\$828.66
					2020	\$549.10
					2019	\$524.64
					2018	\$97.33
					2017	\$6.91
					2016	\$0.81
					2015	\$0.06
					2014	\$0.06
					2013	\$24.09
					2012	\$25.93
					2011	\$23.73
					2010	\$22.66
					2009	\$21.02
		45 40 40 05 400			2001	\$0.22
		45-4040-27102	Interest Revenue		2022	\$130.42
					2021	\$127.11
					2020	\$147.41
					2019	\$197.46
					2018	\$49.38
					2017	\$3.83
					2016	\$0.56
					2015	\$0.05
					2014	\$0.06
					2013	\$25.16
					2012	\$30.04
					2011	\$30.08
					2010	\$31.26
					2009	\$31.36 \$0.53
		45-4040-27103	Refund Interest Revenue		2001 2023	
		43-4040-27 103	Refulld Interest Revenue			(\$0.01)
				Fund	Total:	\$3,306.61
				District	Total:	\$3,306.61
				Totals by Year:	2023	(\$0.01)
					2022	\$507.11
					2021	\$955.77
					2020	\$696.51
					2019	\$722.10
					2018	\$146.71
					2017	\$10.74
					2016	\$1.37
					2015	\$0.11
					2013	\$0.12
					2014	\$49.25
					2012	\$55.97
					2011	\$53.81
					2010	\$53.92
					2009	\$52.38
					2001	\$0.75



District	Fund	Account	Description	Year	Period Revenue
CROW-A	APPLEGA	ATE-LORANE SCHOOL DISTRICT 66			
	45-4066	6 CROW-APPLEGATE-LORANE SCHO	OOL DISTRICT 66		
		45-4066-27101	Revenue	2022	\$143.91
				2021	\$316.30
				2020	\$203.59
				2019	\$183.33
				2018	\$32.79
				2017	\$2.25
				2016	\$0.20
				2015	\$0.02
				2014	\$0.01
				2013	\$5.53
				2012	\$5.89
				2011	\$5.91
				2010	\$5.83
				2009	\$5.68
				2001	\$0.09
		45-4066-27102	Interest Revenue	2022	\$49.85
				2021	\$48.53
				2020	\$54.66
				2019	\$69.00
				2018	\$16.64
				2017	\$1.24
				2016	\$0.14
				2015	\$0.01
				2014	\$0.01
				2013	\$5.78
				2012	\$6.82
				2011	\$7.49
				2010	\$8.04
				2009	\$8.47
				2001	\$0.21
		45-4066-27103	Refund Interest Revenue	2023	\$0.00
				Fund Total:	\$1,188.22
				District Total:	\$1,188.22
				Totals by Year: 2023	\$0.00
				2022	\$193.76
				2021	\$364.83
				2020	\$258.25
				2019	\$252.33
				2018	\$49.43
				2017	\$3.49
				2016	\$0.34
				2015	\$0.03
				2014	\$0.02
				2013	\$11.31
				2012	\$12.71
				2011	\$13.40
				2010	\$13.87
				2009	\$14.15
				2001	\$0.30



District F	und	Account	Description		Year	Period Revenue
EUGENE S	СНОО	L DISTRICT 4J				
4	5-4004	EUGENE SCHOOL DISTRICT 4J				
		45-4004-27101	Revenue		2022	\$10,043.93
					2021	\$20,279.99
					2020	\$14,413.54
					2019	\$13,191.69
					2018	\$2,176.45
					2017	\$151.13
					2016	\$15.63
					2015	\$1.22
					2014	\$1.19
					2013	\$437.01
					2012	\$435.30
					2011	\$417.05
					2010	\$411.12 \$417.53
					2009 2001	\$417.53 \$4.31
		45-4004-27102	Interest Revenue		2022	\$3,477.13
		43-4004-27 102	interest Nevende		2022	\$3,110.95
					2020	\$3,869.38
					2019	\$4,964.75
					2018	\$1,104.18
					2017	\$83.54
					2016	\$10.78
					2015	\$1.02
					2014	\$1.12
					2013	\$456.25
					2012	\$504.17
					2011	\$528.70
					2010	\$567.16
					2009	\$622.70
					2001	\$10.39
		45-4004-27103	Refund Interest Revenue		2023	(\$0.01)
				Fun	d Total:	\$81,709.30
				Distric	t Total:	\$81,709.30
				Totals by Year:	2023	(\$0.01)
					2022	\$13,521.06
					2021	\$23,390.94
					2020	\$18,282.92
					2019	\$18,156.44
					2018	\$3,280.63
					2017	\$234.67
					2016	\$26.41
					2015	\$2.24
					2014	\$2.31
					2013	\$893.26
					2012	\$939.47
					2011	\$945.75
					2010	\$978.28
					2010	\$1,040.23
					2009	\$1,040.23 \$14.70
					200 I	Φ14.7 U



District	Fund	Account	Description		Year	Period Revenue
FERN RI	IDGE SCI	HOOL DISTRICT 28J				
	45-4028	FERN RIDGE SCHOOL DISTRICT 28J				
		45-4028-27101	Revenue		2022	\$524.38
					2021	\$1,099.46
					2020	\$735.18
					2019	\$691.22
					2018	\$123.30
					2017	\$8.72
					2016	\$0.91
					2015	\$0.07
					2014	\$0.07
					2013	\$26.59
					2012	\$27.98
					2011	\$25.89
					2010	\$24.60
					2009	\$22.77
					2001	\$0.28
		45-4028-27102	Interest Revenue		2022	\$181.54
					2021	\$168.65
					2020	\$197.36
					2019	\$260.16
					2018	\$62.55
					2017	\$4.83
					2016	\$0.63
					2015	\$0.06
					2014	\$0.07
					2013	\$27.77
					2012	\$32.40
					2011	\$32.82
					2010	\$33.93
					2009	\$33.96
					2001	\$0.67
		45-4028-27103	Refund Interest Revenue		2023	(\$0.01)
				Fund	l Total:	\$4,348.81
				Distric	t Total:	\$4,348.81
				Totals by Year:	2023	(\$0.01)
					2022	\$705.92
					2021	\$1,268.11
					2020	\$932.54
					2019	\$951.38
					2018	\$185.85
					2017	\$13.55
					2017	\$1.54
					2015	\$1.54 \$0.13
					2014	\$0.14 \$54.36
					2013	\$54.36
					2012	\$60.38
					2011	\$58.71
					2010	\$58.53
					2009	\$56.73
					2001	\$0.95



District	Fund	Account	Description	Year	Period Revenue
HARRIS	BURG SC	CHOOL DISTRICT 7			
	45-4155	HARRISBURG SCHOOL DISTRICT			
		45-4155-27101	Revenue	2022	\$14.12
				2021	\$31.73
				2020	\$20.94
				2019	\$19.27
				2018	\$4.45
				2017	\$0.30
				2016	\$0.03
				2013	\$0.93
				2012	\$1.06
				2011	\$0.95
				2010	\$0.92
				2009	\$0.83
				2001	\$0.01
		45-4155-27102	Interest Revenue	2022	\$4.89
				2021	\$4.87
				2020	\$5.60
				2019	\$7.25
				2018	\$2.27
				2017	\$0.17
				2016	\$0.02
				2013	\$0.98
				2012	\$1.23
				2011	\$1.20
				2010	\$1.27
				2009	\$1.24
				2001	\$0.03
				Fund Total:	\$126.56
	47-4111	HARRISBURG SCHOOL DISTRICT			
		47-4111-27101	Revenue	2022	\$4.61
				2021	\$10.80
				2020	\$7.17
				2019	\$7.18
		47-4111-27102	Interest Revenue	2022	\$1.59
				2021	\$1.66
				2020	\$1.92
				2019	\$2.70
				Fund Total:	\$37.63

Page 1



District Fund Period Revenue Account Description Year \$164.19 **District Total:** 2022 \$25.21 Totals by Year: 2021 \$49.06 2020 \$35.63 2019 \$36.40 2018 \$6.72 2017 \$0.47 2016 \$0.05 2013 \$1.91 2012 \$2.29 2011 \$2.15 2010 \$2.19

2009

2001

\$2.07


\$0.04



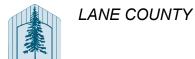
District	Fund	Account	Description		Year	Period Revenue
JUNCTIO	ON CITY	SCHOOL DISTRICT 69				
	45-4069	JUNCTION CITY SCHOOL	DISTRICT 69			
		45-4069-27101	Revenue		2022	\$547.89
					2021	\$1,264.09
					2020	\$816.71
					2019	\$756.18
					2018	\$134.68
					2017	\$9.50
					2016	\$0.99
					2015	\$0.06
					2014	\$0.06
					2013	\$20.63
					2012	\$21.95
					2011	\$20.07
					2010	\$19.32
					2009	\$18.39
					2001	\$0.29
		45-4069-27102	Interest Revenue		2022	\$189.70
					2021	\$193.90
					2020	\$219.25
					2019	\$284.60
					2018	\$68.32
					2017	\$5.25
					2016	\$0.69
					2015	\$0.05
					2014	\$0.05
					2013	\$21.54
					2012	\$25.42
					2011	\$25.44
					2010	\$26.65
					2009	\$27.42
					2001	\$0.70
		45-4069-27103	Refund Interest Revenue		2023	\$0.00
				Fund	d Total:	\$4,719.79
				Distric	t Total:	\$4,719.79
				Totals by Year:	2023	\$0.00
					2022	\$737.59
					2021	\$1,457.99
					2020	\$1,035.96
					2019	\$1,040.78
					2018	\$203.00
					2017	\$14.75
					2016	\$1.68
					2015	\$0.11
					2014	\$0.11 \$43.17
					2013	\$42.17
					2012	\$47.37
					2011	\$45.51
					2010	\$45.97
					2009	\$45.81
					2001	\$0.99



District I	Fund	Account	Description	Year	Period Revenue
LANE CO	MMUNI	TY COLLEGE			
4	48-4180	LANE COMMUNITY COLLEGE			
		48-4180-27101	Revenue	2022	\$2,487.13
				2021	\$5,572.55
				2020	\$3,691.22
				2019	\$2,959.12
				2018	\$534.06
				2017	\$37.79
				2016	\$3.93
				2015	\$0.30
				2014	\$0.31
				2013	\$117.01
				2012	\$124.96
				2011	\$116.07
				2010	\$108.92
				2009	\$103.65
				2001	\$1.28
		48-4180-27102	Interest Revenue	2022	\$861.12
				2021	\$854.84
				2020	\$990.93
				2019	\$1,113.69
				2018	\$270.94
				2017	\$20.90
				2016	\$2.71
				2015	\$0.25
				2014	\$0.29
				2013	\$122.16
				2012	\$144.74
				2011	\$147.15
				2010	\$150.27
				2009	\$154.59
				2001	\$3.08
		48-4180-27103	Refund Interest Revenue	2023	\$0.07
				Fund Total:	\$20,696.03
				District Total	\$20,696.03
				Totals by Year: 2023	\$0.07
				2022	\$3,348.25
				2021	\$6,427.39
				2020	\$4,682.15
				2019	\$4,072.81
				2018	\$805.00
				2017	\$58.69
				2016	\$6.64
				2015	\$0.55
				2014	\$0.60
				2013	\$239.17
				2012	\$269.70
				2011	\$263.22
				2010	\$259.19
				2009	\$258.24
				2001	\$4.36



District	Fund	Account	Description		Year	Period Revenue
LANE E	DUCATIO	N SERVICE DISTRICT				
	05-0000	LANE EDUCATION SERVICE DISTRI	СТ			
		05-0000-27101	Revenue		2022	\$579.43
					2021	\$1,288.88
					2020	\$848.10
					2019	\$779.99
					2018	\$140.08
					2017	\$9.90
					2016	\$1.03
					2015	\$0.08
					2014 2013	\$0.08 \$29.84
					2013	\$29.84 \$31.90
					2012	\$29.23
					2010	\$28.09
					2009	\$26.93
					2001	\$0.33
		05-0000-27102	Interest Revenue		2022	\$200.62
					2021	\$197.70
					2020	\$227.68
					2019	\$293.56
					2018	\$71.07
					2017	\$5.47
					2016	\$0.71
					2015	\$0.07
					2014	\$0.08
					2013	\$31.15
					2012	\$36.95
					2011	\$37.06
					2010	\$38.76
					2009	\$40.17
		05 0000 27102	Refund Interest Revenue		2001 2023	\$0.79 \$0.00
		05-0000-27103	Refund interest Revenue		-	\$0.00
					d Total:	\$4,975.73
				Distric	t Total:	\$4,975.73
				Totals by Year:	2023	\$0.00
					2022	\$780.05
					2021	\$1,486.58
					2020	\$1,075.78
					2019	\$1,073.55
					2018	\$211.15
					2017	\$15.37
					2016	\$1.74
					2015	\$0.15
					2014	\$0.16
					2013	\$60.99
					2012	\$68.85
					2011	\$66.29
					2010	\$66.85
					2009	\$67.10
					2001	\$1.12
					-	



	District	Fund	Account	Description		Year	Period Revenue
45-4143-27101 Revenue 2022 \$18.90 \$22.66 \$2.976 \$20.00 \$28.76 \$20.00 \$28.76 \$20.00 \$28.76 \$20.00 \$28.76 \$20.00 \$20.00 \$28.76 \$20.00 \$20	LINCOLI	N COUNT	TY SCHOOL DISTRICT 143				_
\$2,255 2020 \$28,76 2019 \$26,62 2018 \$4,75 2017 \$0,33 2016 \$0,04 2013 \$1,03 2012 \$1,10 2011 \$1,10 2011 \$1,10 2010 \$1,06 2009 \$1,00 2009 \$1,00 2009 \$1,00 2001 \$0,01 45,4143-27102 Interest Revenue 2022 \$6,56 2021 \$6,60 2020 \$7,77 2019 \$9,66 2018 \$2,42 2017 \$0,19 2016 \$0,002 2017 \$0,19 2016 \$0,002 2011 \$1,309 2016 \$1,006 \$2,009 \$1,40 2009 \$1,40 2009 \$1,40 2009 \$1,40 2009 \$1,40 2009 \$1,40 2009 \$1,40 2009 \$1,40 2009 \$1,40 2009 \$1,40 2009 \$1,40 2009 \$1,40 2009 \$1,40 2009 \$1,40 2009 \$1,40 2009 \$1,40 2009 \$1,40 2009 \$3,67 2011 \$1,30 2012 \$1,20 2013 \$1,00 2014 \$1,30 2019 \$1,40 2009 \$1,40 2009 \$1,40 2009 \$1,40 2009 \$3,67 2011 \$1,30 2011 \$1,30 2012 \$1,20 2013 \$3,17 2019 \$3,52 2010 \$3,67 2011 \$3,50 2011 \$3,50 2012 \$49,55 2020 \$3,64 2013 \$2,11 2016 \$0,006 2013 \$2,11 2016 \$2,20 2016 \$0,006 2013 \$2,11 2012 \$2,28 2011 \$2,29 2011 \$2,29 2012 \$2,25 2013 \$2,21 2011 \$2,29 2012 \$2,25 2014 2016 2016 2017 \$2,20 2017 \$2,20 2018 \$2,21 2011 \$2,29 2011 \$2,29		45-4143	LINCOLN COUNTY SCHOOL DISTRIC	т			
\$28.76 2019 \$25.62 2018 \$44.75 2017 \$0.33 2016 \$0.04 2013 \$1.03 2011 \$1.03 2011 \$1.10 2010 \$1.00 2011 \$1.10 2010 \$1.00 2011 \$1.00 2011 \$1.00 2011 \$1.00 2010 \$1.00 2011 \$0.01 \$1.00 2001 \$0.01 \$1.00 2001 \$0.01 \$1.00 2001 \$0.01 \$1.00 2001 \$0.01 \$1.00 2001 \$0.01 \$0.01 \$1.00 2001 \$0.01 \$0.01 \$1.00 2001 \$5.00 \$7.71 2019 \$9.66 2018 \$2.42 2021 \$8.60 2020 \$7.71 \$0.19 2016 \$0.02 2013 \$1.08 2012 \$1.28 2011 \$1.39 2016 \$0.02 2011 \$1.39 2016 \$0.02 2011 \$1.39 2016 \$0.02 2011 \$1.39 2016 \$0.02 2011 \$1.39 2016 \$0.02 2011 \$1.48 2009 \$1.48 2009 \$1.48 2000 \$1.48 2001 \$0.03 \$1.66.53 Totals by Year: 2022 \$2.546 2018 \$7.17 2017 \$0.55 2020 \$36.47 2019 \$36.28 2018 \$7.17 2017 \$0.55 2021 \$49.55 2021 \$49.55 2021 \$36.28 2018 \$7.17 2017 \$0.55 2018 \$7.17 2018 \$7.17 2018 \$7.17 2018 \$7.17 2018 \$7.17 2018 \$7.17 2018 \$7.17 2018 \$7.17 2018 \$7.17 2018 \$7.17 2018 \$7.17 2018 \$7.18 2018 \$7.17 2018 \$7.18 2018 2018 2018 2018 2018 2018 2018 20			45-4143-27101	Revenue		2022	\$18.90
\$26.62							
2018 \$4.75 2017 \$0.33 \$0.04 2013 \$1.03 2016 \$0.04 2013 \$1.03 2011 \$1.10 2011 \$1.10 2011 \$1.10 2011 \$1.00 \$1.00 \$0.01 \$0.01 \$0.01 \$0.01 \$0.01 \$0.01 \$0.01 \$0.01 \$0.02 \$6.56 \$0.02 \$7.71 \$0.19 \$0.05							
2017 \$0.33 2016 \$0.04 2013 \$1.03 2012 \$1.10 2011 \$1.10 2010 \$1.06 2009 \$1.00 2009 \$1.00 2001 \$0.01 45-4143-27102 Interest Revenue 2021 \$6.56 2020 \$6.56 2020 \$7.71 2018 \$2.42 2017 \$0.19 2016 \$0.02 2013 \$1.08 2018 \$2.42 2017 \$0.19 2016 \$0.02 2013 \$1.08 2012 \$1.28 2011 \$1.39 2010 \$1.46 2009 \$1.48 2001 \$0.03 Fund Total: \$166.53 District Total: \$166.53 Totals by Year: 2022 \$2.56 2020 \$36.47 2019 \$35.28 2011 \$49.55 2021 \$49.55 2020 \$36.47 2019 \$35.28 2011 \$0.52 2017 \$0.52 2020 \$36.47 2019 \$35.28 2011 \$0.52 2020 \$36.47 2019 \$35.28 2011 \$0.52 2016 \$0.06 2013 \$2.11 2012 \$2.38 2011 \$2.49 2016 \$0.06 2013 \$2.11 2012 \$2.38 2011 \$2.49 2010 \$3.52 2011 \$2.52 2016 \$0.06 2013 \$2.11 2012 \$2.38 2011 \$2.49							
2016 \$0.04 2017 \$1.10 2011 \$1.10 2010 \$1.06 2009 \$1.00 2009 \$1.00 2009 \$1.00 2009 \$1.00 2009 \$1.00 2009 \$1.00 2009 \$1.00 2001 \$0.01 \$0.01 \$0.01 \$0.01 \$0.01 \$0.02 \$6.56 \$0.02 \$7.71 \$0.19 \$9.66 \$0.02 \$0.02 \$1.28 \$0.02 \$0.03 \$1.09 \$0.02 \$0.03 \$0.02 \$0.03							
2013 \$1.03 2011 \$1.10 2011 \$1.10 2010 \$1.06 2009 \$1.00 2009 \$1.00 2009 \$1.00 2009 \$1.00 2001 \$0.01 \$0.01 \$0.01 \$0.01 \$0.01 \$0.01 \$0.01 \$0.01 \$0.02 \$6.50 \$0.02 \$6.50 \$0.02 \$7.71 \$0.19 \$0.16 \$0.02 \$0.18 \$2.42 \$0.17 \$0.19 \$0.16 \$0.02 \$0.13 \$1.08 \$0.10							
2012 \$1.10 2011 \$1.10 2010 \$1.06 2009 \$1.00 2001 \$0.01 \$0.01 \$0.01 \$0.01 \$0.01 \$0.01 \$0.02 \$6.60 \$0.02 \$6.66 \$0.02 \$0.02 \$0.02 \$0.02 \$0.02 \$0.03 \$0.02 \$0.04 \$0.05 \$							
St.							
2010 \$1.06 2009 \$1.00 \$1.06 2009 \$1.00 \$1.00 \$0.001 \$0.001 \$0.001 \$0.001 \$0.001 \$0.001 \$0.001 \$0.001 \$0.001 \$0.001 \$0.002 \$7.71 \$0.16 \$0.02 \$0.001 \$0.002 \$0.003							
100 100							
## State							
A5-4143-27102 Interest Revenue 2021 \$6.60 2021 \$6.60 2021 \$6.60 2020 \$7.71 2019 \$9.66 2018 \$2.42 2017 \$0.19 2016 \$0.02 2013 \$1.08 2012 \$1.28 2010 \$1.46 2009 \$1.48 2001 \$1.46 2009 \$1.48 2001 \$1.46 2009 \$1.48 2001 \$1.46 2009 \$1.48 2001 \$1.46 2009 \$1.48 2001 \$1.46 2009 \$1.48 2001 \$1.46 2009 \$1.48 2001 \$1.46 2009 \$1.48 2001 \$1.46 2009 \$1.48 2001 \$1.46 2009 \$1.48 2001 \$1.46 2009 \$1.48 2001 \$1.46 2009 \$1.48 2001 \$1.46 2009 \$1.48 2001 \$1.46 2009 \$1.48 2001 \$1.46 2009 \$1.48 2001 \$1.46 2009 \$1.48 2001 \$1.46							
2021 \$6.60			45 4440 07400	Internal December			
2020 \$7.71			45-4143-27102	Interest Revenue			
2019 \$9.66 2018 \$2.42 2017 \$0.19 2016 \$0.02 2013 \$1.08 2012 \$1.28 2011 \$1.39 2010 \$0.03 \$1.46 2009 \$1.48 2001 \$0.03 \$1.66.53 \$1.66							
2018 \$2.42 2017 \$0.19 2016 \$0.02 2013 \$1.08 2012 \$1.28 2011 \$1.39 2010 \$1.46 2009 \$1.48 2001 \$0.03 \$1.66.53 \$1.66.							
2017 \$0.19 2016 \$0.02 2013 \$1.08 2012 \$1.28 2011 \$1.39 2010 \$1.46 2009 \$1.48 2001 \$0.03 Fund Total:							
2016 \$0.02							
2013 \$1.08 2012 \$1.28 2011 \$1.39 2010 \$1.46 2009 \$1.48 2001 \$0.03 \$1.66.5							
2012 \$1.28 2011 \$1.39 2010 \$1.46 2009 \$1.48 2001 \$0.03 \$1.48 2001 \$0.03 \$1.48 2001 \$1.66.53 Totals by Year: 2022 \$25.46 2021 \$49.55 2020 \$36.47 2019 \$35.28 2018 \$7.17 2017 \$0.52 2016 \$0.06 2013 \$2.11 2012 \$2.38 2011 \$2.49 2010 \$2.52 2000 \$2.48 \$2.52 2009 \$2.48 \$2.52 2009 \$2.48 \$2.52 \$2.52 \$2.52 \$2.55							
2011 \$1.39 2010 \$1.46 2009 \$1.48 2001 \$0.03 \$0.03 \$1.48 2001 \$1.66.53 \$1.							
2010 \$1.46 2009 \$1.48 2001 \$0.03 \$1.48 2001 \$0.03 \$1.48 2001 \$166.53 \$							
## State							
Totals by Year: 2022 \$25.46							
District Total: \$166.53 Totals by Year: 2022 \$25.46 2021 \$49.55 2020 \$36.47 2019 \$35.28 2018 \$7.17 2017 \$0.52 2016 \$0.06 2013 \$2.11 2012 \$2.38 2011 \$2.49 2010 \$2.52 2009 \$2.48							
Totals by Year: 2022 \$25.46 2021 \$49.55 2020 \$36.47 2019 \$35.28 2018 \$7.17 2017 \$0.52 2016 \$0.06 2013 \$2.11 2012 \$2.38 2011 \$2.49 2010 \$2.52 2009 \$2.48					Fund	d Total:	\$166.53
2021 \$49.55 2020 \$36.47 2019 \$35.28 2018 \$7.17 2017 \$0.52 2016 \$0.06 2013 \$2.11 2012 \$2.38 2011 \$2.49 2010 \$2.52 2009 \$2.48					Distric	t Total:	\$166.53
2020 \$36.47 2019 \$35.28 2018 \$7.17 2017 \$0.52 2016 \$0.06 2013 \$2.11 2012 \$2.38 2011 \$2.49 2010 \$2.52 2009 \$2.48					Totals by Year:	2022	\$25.46
2019 \$35.28 2018 \$7.17 2017 \$0.52 2016 \$0.06 2013 \$2.11 2012 \$2.38 2011 \$2.49 2010 \$2.52 2009 \$2.48						2021	\$49.55
2018 \$7.17 2017 \$0.52 2016 \$0.06 2013 \$2.11 2012 \$2.38 2011 \$2.49 2010 \$2.52 2009 \$2.48						2020	\$36.47
2017 \$0.52 2016 \$0.06 2013 \$2.11 2012 \$2.38 2011 \$2.49 2010 \$2.52 2009 \$2.48						2019	\$35.28
2016 \$0.06 2013 \$2.11 2012 \$2.38 2011 \$2.49 2010 \$2.52 2009 \$2.48						2018	\$7.17
2016 \$0.06 2013 \$2.11 2012 \$2.38 2011 \$2.49 2010 \$2.52 2009 \$2.48						2017	\$0.52
2013 \$2.11 2012 \$2.38 2011 \$2.49 2010 \$2.52 2009 \$2.48							
2012 \$2.38 2011 \$2.49 2010 \$2.52 2009 \$2.48							
2011 \$2.49 2010 \$2.52 2009 \$2.48							
2010 \$2.52 2009 \$2.48							
2009 \$2.48							
1 2001 \$0.04						2001	\$0.04



Fund Revenue Distribution For Period

From 06-16-2023 To 06-30-2023


	OLN ESD LINN-BENTON-LINCOLN ESD 5-4170-27101			
48	5-4170-27101			
		Revenue	2022	\$2.29
			2021	\$5.22
			2020	\$3.39
			2019	\$3.13
			2018	\$0.57
			2017	\$0.04
			2013	\$0.12
			2012	\$0.13
			2011	\$0.13
			2010	\$0.12
			2009	\$0.11
45	5-4170-27102	Interest Revenue	2022	\$0.79
			2021	\$0.80
			2020	\$0.91
			2019	\$1.18
			2018	\$0.29
			2017	\$0.02
			2013	\$0.13
			2012	\$0.15
			2011	\$0.16
			2010	\$0.17
			2009	\$0.17
			Fund Total:	\$20.02
			District Total:	\$20.02
			Totals by Year: 2022	\$3.08
			2021	\$6.02
			2020	\$4.30
			2019	\$4.31
			2018	\$0.86
			2017	\$0.06
			2013	\$0.25
			2012	\$0.28
			2012	\$0.29
			2010	\$0.29
			2010	\$0.29 \$0.28



District Fund	Account	Description		Year	Period Revenue
LOWELL SCHOOL	OL DISTRICT 71				
45-407	1 LOWELL SCHOOL DISTRICT 71				
	45-4071-27101	Revenue		2022	\$118.78
				2021	\$264.48
				2020	\$167.07
				2019	\$153.83
				2018	\$27.38
				2017	\$1.60
				2016	\$0.16
				2015	\$0.01
				2014	\$0.01
				2013	\$4.40
				2012 2011	\$5.00 \$4.54
				2011	\$4.34 \$4.26
				2010	\$4.13
				2003	\$0.06
	45-4071-27102	Interest Revenue		2022	\$41.14
	40 407 1 27 102	merest nevende		2021	\$40.59
				2020	\$44.87
				2019	\$57.88
				2018	\$13.90
				2017	\$0.88
				2016	\$0.11
				2015	\$0.01
				2014	\$0.01
				2013	\$4.59
				2012	\$5.78
				2011	\$5.76
				2010	\$5.88
				2009	\$6.16
				2001	\$0.14
	45-4071-27103	Refund Interest Revenue		2023	\$0.00
			Fund	d Total:	\$983.41
			Distric	t Total:	\$983.41
			Totals by Year:	2023	\$0.00
				2022	\$159.92
				2021	\$305.07
				2020	\$211.94
				2019	\$211.71
				2018	\$41.28
				2017	\$2.48
				2016	\$0.27
				2015	\$0.02
				2014	\$0.02
				2013	\$8.99
				2012	\$10.78
				2011	\$10.30
				2010	\$10.14
				2009	\$10.29
				2001	\$0.20
			L		***-*



District Fun	d Account	Description	Year	Period Revenue
MAPLETON S	SCHOOL DISTRICT 32			
45-4	1032 MAPLETON SCHOOL DISTRIC	Т 32		
	45-4032-27101	Revenue	2022	\$67.89
			2021	\$150.08
			2020	\$98.40
			2019	\$91.91
			2018	\$16.38
			2017	\$1.17
			2016	\$0.12
			2015	\$0.01
			2014	\$0.01
			2013	\$2.77
			2012	\$3.05
			2011	\$2.78
			2010 2009	\$2.78
				\$2.68 \$0.04
	45-4032-27102	Interest Payonus	2001 2022	
	45-4032-27 102	Interest Revenue	2022	\$23.53 \$23.03
			2020	\$25.03 \$26.42
			2019	\$34.59
			2018	\$8.30
			2017	\$0.65
			2016	\$0.08
			2015	\$0.01
			2014	\$0.01
			2013	\$2.89
			2012	\$3.54
			2011	\$3.52
			2010	\$3.84
			2009	\$4.00
			2001	\$0.09
	45-4032-27103	Refund Interest Revenue	2023	\$0.00
			Fund Total:	\$574.57
			District Total:	\$574.57
			Totals by Year: 2023	\$0.00
			2022	\$91.42
			2021	\$173.11
			2020	\$124.82
			2019	\$126.50
			2018	\$24.68
			2017	\$1.82
			2016	\$0.20
			2015	\$0.02
			2014	\$0.02
			2013	\$5.66
			2012	\$6.59
			2012	\$6.30
			2010	\$6.62
			2009	\$6.68
			2001	\$0.13




District	Fund	Account	Description		Year	Period Revenue
MARCO	LA SCHO	OOL DISTRICT 79J				
	45-4079	MARCOLA SCHOOL DISTRICT 79J				
		45-4079-27101	Revenue		2022	\$99.74
					2021	\$223.29
					2020	\$147.25
					2019	\$135.73
					2018	\$24.21
					2017	\$1.69
					2016	\$0.18
					2015	\$0.01
					2014	\$0.01
					2013	\$3.48
					2012	\$3.75 \$3.38
					2011 2010	\$3.36 \$3.26
					2010	\$3.26 \$3.01
					2009	\$0.05
		45-4079-27102	Interest Revenue		2022	\$34.51
		43-4079-27102	interest ivevenue		2022	\$34.27
					2020	\$39.52
					2019	\$51.08
					2018	\$12.29
					2017	\$0.94
					2016	\$0.12
					2015	\$0.01
					2014	\$0.01
					2013	\$3.64
					2012	\$4.35
					2011	\$4.28
					2010	\$4.49
					2009	\$4.48
					2001	\$0.12
		45-4079-27103	Refund Interest Revenue		2023	(\$0.01)
				Fund	d Total:	\$843.14
				Distric	t Total:	\$843.14
				Totals by Year:	2023	(\$0.01)
					2022	\$134.25
					2021	\$257.56
					2020	\$186.77
					2019	\$186.81
					2018	\$36.50
					2017	\$2.63
					2016	\$0.30
					2015	\$0.02
					2014	\$0.02
					2013	\$7.12
					2012	\$8.10
					2012	\$7.66
					2010	\$7.00 \$7.75
					2010	\$7.75 \$7.49
					2001	\$0.17



District	Fund	Account	Description		Year	Period Revenue
MCKEN	ZIE SCHO	OOL DISTRICT 68				
	45-4068	MCKENZIE SCHOOL DISTRICT 68				
		45-4068-27101	Revenue		2022	\$126.95
					2021	\$275.48
					2020	\$210.13
					2019	\$193.24
					2018	\$34.98
					2017	\$2.48
					2016	\$0.37
					2015	\$0.03
					2014	\$0.03
					2013	\$11.10
					2012	\$12.01
					2011	\$10.63
					2010	\$10.25
					2009	\$9.60
		45 4000 07400			2001	\$0.13
		45-4068-27102	Interest Revenue		2022	\$43.94
					2021	\$42.25
					2020	\$56.41
					2019	\$72.72 \$47.75
					2018	\$17.75
					2017	\$1.36
					2016	\$0.26
					2015 2014	\$0.02
						\$0.03 \$11.50
					2013 2012	\$11.59 \$13.01
					2012	\$13.91 \$13.48
					2010	\$13.46 \$14.14
					2009	\$14.14 \$14.32
					2009	\$0.31
		45-4068-27103	Refund Interest Revenue		2023	\$0.00
				Fund	d Total:	\$1,199.90
				Distric	t Total:	\$1,199.90
				Totals by Year:	2023	\$0.00
				_	2022	\$170.89
					2021	\$317.73
					2020	\$266.54
					2019	\$265.96
					2018	\$52.73
					2017	\$3.84
					2016	\$0.63
					2015	\$0.05
					2013	\$0.06
					2014	\$0.00 \$22.69
					2012	\$25.92
					2011	\$24.11
					2010	\$24.39
					2009	\$23.92
					2001	\$0.44




District	Fund	Account	Description		Year	Period Revenue
MONRO	E SCHO	OL DISTRICT 1J				
	45-4102					
		45-4102-27101	Revenue		2022	\$5.99
					2021	\$13.40
					2020	\$8.84
					2019	\$8.28
					2018	\$1.83
					2017	\$0.09
					2016	\$0.01
					2013	\$0.26
					2012	\$0.27
					2011	\$0.26
					2010	\$0.25
					2009	\$0.24
		45-4102-27102	Interest Revenue		2022	\$2.08
					2021	\$2.04
					2020	\$2.36
					2019	\$3.12
					2018	\$0.94
					2017	\$0.04
					2016	\$0.01
					2013	\$0.28
					2012	\$0.31
					2011	\$0.33
					2010	\$0.34
					2009	\$0.36
					2001	\$0.01
				Fund	d Total:	\$51.94
				Distric	t Total:	\$51.94
				Totals by Year:	2022	\$8.07
					2021	\$15.44
					2020	\$11.20
					2019	\$11.40
					2018	\$2.77
					2017	\$0.13
					2016	\$0.02
					2013	\$0.54
					2012	\$0.58
					2011	\$0.59
					2010	\$0.59
					2009	\$0.60
					2001	\$0.01



District Fu	ınd	Account	Description		Year	Period Revenue
OAKRIDGE	scно	OL DISTRICT 76				
45	-4076	OAKRIDGE SCHOOL DISTRICT 76				
		45-4076-27101	Revenue		2022	\$127.59
					2021	\$279.42
					2020	\$184.49
					2019	\$170.32
					2018	\$29.72
					2017	\$2.13
					2016	\$0.23
					2015	\$0.02
					2014	\$0.02
					2013	\$6.49
					2012	\$7.09
					2011	\$6.01
					2010 2009	\$5.72 \$6.45
					2009	\$0.45 \$0.08
		45-4076-27102	Interest Revenue		2022	\$0.08 \$44.18
		43-4070-27102	interest Nevertue		2022	\$42.86
					2020	\$49.52
					2019	\$64.12
					2018	\$15.06
					2017	\$1.17
					2016	\$0.16
					2015	\$0.01
					2014	\$0.02
					2013	\$6.77
					2012	\$8.21
					2011	\$7.62
					2010	\$7.89
					2009	\$9.61
					2001	\$0.20
		45-4076-27103	Refund Interest Revenue		2023	\$0.00
				Fund	d Total:	\$1,083.18
				Distric	t Total:	\$1,083.18
				Totals by Year:	2023	\$0.00
					2022	\$171.77
					2021	\$322.28
					2020	\$234.01
					2019	\$234.44
					2018	\$44.78
					2017	\$3.30
					2016	\$0.39
					2015	\$0.03
					2014	\$0.04
					2013	\$13.26
					2012	\$15.30
					2011	\$13.63
					2010	\$13.61
					2009	\$16.06
					2001	\$0.28
					2001	Ψ0.20



District	Fund	Account	Description		Year	Period Revenue
PLEASA		SCHOOL DISTRICT 1				
	45-4001					
		45-4001-27101	Revenue		2022	\$350.10
					2021	\$773.46
					2020	\$497.83
					2019	\$442.75
					2018	\$83.62
					2017	\$5.81
					2016	\$0.60
					2015	\$0.05
					2014	\$0.04
					2013	\$16.55
					2012	\$17.59
					2011	\$16.21
					2010	\$16.27
					2009	\$16.24
					2001	\$0.20
		45-4001-27102	Interest Revenue		2022	\$121.22
					2021	\$118.65
					2020	\$133.68
					2019	\$166.64
					2018	\$42.43
					2017	\$3.20
					2016	\$0.42
					2015	\$0.04
					2014	\$0.04
					2013	\$17.29
					2012	\$20.38
					2011	\$20.54
					2010	\$22.45
					2009	\$24.22
					2001	\$0.49
		45-4001-27103	Refund Interest Revenue		2023	\$0.00
				Fund	d Total:	\$2,929.01
				Distric	t Total:	\$2,929.01
				Totals by Year:	2023	\$0.00
					2022	\$471.32
					2021	\$892.11
					2020	\$631.51
					2019	\$609.39
					2018	\$126.05
					2017	\$9.01
					2016	\$1.02
					2015	\$0.09
					2014	\$0.08
					2013	\$33.84
					2013	\$33.64 \$37.97
					2011	\$36.75
					2010	\$38.72
					2009	\$40.46
					2001	\$0.69



District Fund Account	Description	Year	Period Revenue
SIUSLAW SCHOOL DISTRICT 97J			
45-4097 SIUSLAW SCHOOL DISTRICT 97J			
45-4097-27101	Revenue	2022	\$684.84
		2021	\$1,531.17
		2020	\$997.58
		2019	\$917.99
		2018	\$194.87
		2017	\$13.94
		2016	\$1.46
		2015	\$0.11
		2014	\$0.11
		2013	\$43.11
		2012	\$46.34
		2011	\$43.10
		2010	\$43.56
		2009	\$40.80
45-4097-27102	Interest Revenue	2001 2022	\$0.45 \$237.13
45-4097-27102	interest Revenue	2022	\$234.88
		2020	\$254.86 \$267.82
		2019	\$345.50
		2018	\$98.86
		2017	\$7.72
		2016	\$1.01
		2015	\$0.09
		2014	\$0.11
		2013	\$45.01
		2012	\$53.68
		2011	\$54.63
		2010	\$60.09
		2009	\$60.85
		2001	\$1.08
45-4097-27103	Refund Interest Revenue	2023	\$0.00
		Fund Total:	\$6,027.89
		District Total:	\$6,027.89
		Totals by Year: 2023	\$0.00
		2022	\$921.97
		2021	\$1,766.05
		2020	\$1,265.40
		2019	\$1,263.49
		2018	\$293.73
		2017	\$21.66
		2016	\$2.47
		2015	\$0.20
		2014	\$0.22
		2013	\$88.12
		2012	\$100.02
		2011	\$97.73
		2010	\$103.65
		2009	\$101.65
		2001	\$1.53
		2001	ψ1.33



District	Fund	Account	Description		Year	Period Revenue
SOUTH	LANE SC	HOOL DISTRICT 45J				
	45-4045	SOUTH LANE SCHOOL DISTRICT 45J				
		45-4045-27101	Revenue		2022	\$789.70
					2021	\$1,758.25
					2020	\$1,155.40
					2019	\$1,003.01
					2018	\$190.38
					2017	\$13.58
					2016	\$1.49
					2015	\$0.10
					2014	\$0.10
					2013	\$40.20
					2012	\$41.62
					2011	\$39.10
					2010	\$38.22
					2009	\$36.18
					2001	\$0.46
		45-4045-27102	Interest Revenue		2022	\$273.43
					2021	\$269.73
					2020	\$310.17
					2019	\$377.49
					2018	\$96.59
					2017	\$7.52
					2016	\$1.03
					2015	\$0.09
					2014	\$0.10
					2013	\$41.97
					2012	\$48.21
					2011	\$49.57
					2010	\$52.73
					2009	\$53.95
					2001	\$1.10
		45-4045-27103	Refund Interest Revenue		2023	\$0.01
				Fund	l Total:	\$6,691.48
				Distric	t Total:	\$6,691.48
				Totals by Year:	2023	\$0.01
					2022	\$1,063.13
					2021	\$2,027.98
					2020	\$1,465.57
					2019	\$1,380.50
					2018	\$286.97
					2017	\$21.10
					2016	\$2.52
					2015	\$0.19
					2014	\$0.20
					2013	\$82.17
					2012	\$89.83
					2011	\$88.67
					2010	\$90.95
					2009	
					2009	\$90.13



District	Fund	Account	Description		Year	Period Revenue
SPRING	FIELD SC	CHOOL DISTRICT 19				
	45-4019	SPRINGFIELD SCHOOL DISTRICT 19				
		45-4019-27101	Revenue		2022	\$2,639.70
					2021	\$5,830.89
					2020	\$3,875.38
					2019	\$3,571.45
					2018	\$639.04
					2017	\$45.81
					2016	\$4.82
					2015	\$0.37
					2014	\$0.37
					2013	\$133.21
					2012	\$144.51
					2011	\$133.32
					2010	\$125.76
					2009	\$118.67
					2001	\$1.50
		45-4019-27102	Interest Revenue		2022	\$913.91
					2021	\$894.48
					2020	\$1,040.37
					2019	\$1,344.13
					2018	\$324.19
					2017	\$25.33
					2016	\$3.32
					2015	\$0.31
					2014	\$0.34
					2013	\$139.08
					2012	\$167.37
					2011	\$169.01
					2010	\$173.49
					2009	\$176.98
					2001	\$3.62
		45-4019-27103	Refund Interest Revenue		2023	(\$0.01)
				Fund	Total:	\$22,640.72
				District	Total:	\$22,640.72
				Totals by Year:	2023	(\$0.01)
					2022	\$3,553.61
					2021	\$6,725.37
					2020	\$4,915.75
					2019	\$4,915.58
					2018	\$963.23
					2017	\$71.14
					2016	\$8.14
					2015	\$0.68
					2013	\$0.08
					2013	\$272.29
					2012	\$311.88
					2011	\$302.33
					2010	\$299.25
					2009	\$295.65
					2001	\$5.12

Page 1



Fund Revenue Distribution For Period

From 06-16-2023 To 06-30-2023

District	Fund	Account	Description	Year	Period Revenue
LANE C	OUNTY I	METROPOLITAN WW SER DISTICT			
	81-810	LC METROPOLITAN WW SERVICE D	ISTRICT		
		81-8101-27101	Revenue	2001	\$0.04
		81-8101-27102	Interest Revenue	2001	\$0.06
				Fund Total:	\$0.10
				District Total:	\$0.10
				Totals by Year: 2001	\$0.10

Page 1



District	Fund	Account	Description		Year	Period Revenue
PORT OF	SIUSLA	AW .				
	75-0000	PORT OF SIUSLAW				
		75-0000-27101	Revenue		2022	\$25.51
					2021	\$57.04
					2020	\$37.33
					2019	\$34.46
					2018	\$6.16
					2017	\$0.44
					2016	\$0.05
					2013	\$1.39
					2012	\$1.49
					2011	\$1.36
					2010	\$1.32
					2009	\$1.23
					2001	\$0.01
		75-0000-27102	Interest Revenue		2022	\$5.67
					2021	\$5.77
					2020	\$6.59
					2019	\$8.52
					2018	\$2.21
					2017	\$0.15
					2016	\$0.02
					2013	\$0.93
					2012	\$1.11
					2011	\$1.11
					2010	\$1.17
					2009	\$1.18
		75 0000 07400	B (11) 1B		2001	\$0.02
		75-0000-27103	Refund Interest Revenue		2023	\$0.00
				Fund	l Total:	\$202.24
				Distric	t Total:	\$202.24
				Totals by Year:	2023	\$0.00
					2022	\$31.18
					2021	\$62.81
					2020	\$43.92
					2019	\$42.98
					2018	\$8.37
					2017	\$0.59
					2016	\$0.07
					2013	\$2.32
					2013	\$2.60
					2012	\$2.00 \$2.47
					2010	\$2.49
					2009	\$2.41
					2001	\$0.03



District	Fund	Account	Description		Year	Period Revenue
WESTER		AMBULANCE DISTRICT				
	65-0000					
		65-0000-27101	Revenue		2022	\$123.38
					2021	\$275.61
					2020	\$180.25
					2019	\$166.19
					2018	\$29.72
					2017	\$2.10
					2016	\$0.22
					2015	\$0.02
					2014	\$0.02
					2013	\$6.70
					2012	\$7.16
					2011	\$4.84
					2010	\$4.67
					2009	\$4.35
		05 0000 07400	Interest December		2001	\$0.03
		65-0000-27102	Interest Revenue		2022	\$27.43
					2021	\$27.89
					2020	\$31.92
					2019	\$41.11
					2018	\$10.66
					2017	\$0.78
					2016	\$0.10
					2015	\$0.01
					2014 2013	\$0.01
					2013	\$4.49
						\$5.32
					2011	\$3.94
					2010	\$4.14
					2009	\$4.17 \$0.04
		65-0000-27103	Refund Interest Revenue		2001 2023	
		65-0000-27103	Refund interest Revenue		2023	\$0.00
				Fund	Total:	\$967.27
				District	Total:	\$967.27
				Totals by Year:	2023	\$0.00
					2022	\$150.81
					2021	\$303.50
					2020	\$212.17
					2019	\$207.30
					2018	\$40.38
					2017	\$2.88
					2016	\$0.32
					2015	\$0.03
					2014	\$0.03
					2013	\$11.19
					2012	\$12.48
					2011	\$8.78
					2010	\$8.81
					2009	\$8.52
					2001	\$0.07

Page 1



District	Fund	Account	Description		Year	Period Revenue
DEARB(ORN ISLA	AND WATER CONTROL DISTRICT				
	68-9010	DEARBORN ISLAND WATER CONTR	ROL DISTRICT			
		68-9010-27101	Revenue		2020	\$0.54
					2019	\$0.53
					2018	\$0.10
					2013	\$0.04
					2012	\$0.05
					2011	\$0.05
		68-9010-27102	Interest Revenue		2020	\$0.11
					2019	\$0.13
					2018	\$0.03
					2013	\$0.03
					2012	\$0.04
					2011	\$0.04
				Fund	Total:	\$1.69
				District	Total:	\$1.69
				Totals by Year:	2020	\$0.65
					2019	\$0.66
					2018	\$0.13
					2013	\$0.07
					2012	\$0.09
					2011	\$0.09

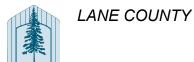


Fund Revenue Distribution For Period From 06-16-2023 To 06-30-2023

T4-000 DEXTER SANITARY DISTRICT T4-000 DEXTER SANITARY DISTRICT T4-000-27101 Revenue 2022 \$1.01 \$2.25 \$2.000 \$1.43 \$2.000 \$1.43 \$2.000 \$1.43 \$2.000 \$1.43 \$2.000 \$1.43 \$2.000 \$1.43 \$2.000 \$1.43 \$2.000 \$1.43 \$2.000 \$1.43 \$2.000	District	Fund	Account	Description		Year	Period Revenue
74-0000-27101 Revenue 2022 \$1.01 \$2.25 \$2.25 \$2.25 \$2.2020 \$1.43 \$2.25 \$2.25 \$2.2020 \$1.43 \$2.25 \$2.2019 \$1.44 \$2.018 \$5.23 \$2.019 \$1.44 \$2.018 \$5.23 \$2.012 \$2.05 \$2.011 \$5.005 \$2.011 \$5.005 \$2.011 \$5.005 \$2.011 \$5.005 \$2.010 \$5.044 \$2.020 \$5.23 \$2.23 \$2.23 \$2.23 \$2.23 \$2.23 \$2.23 \$2.23 \$2.24 \$2.24 \$2.25 \$2.23 \$2.24 \$2.25 \$2.23 \$2.25	DEXTER	SANITA	RY DISTRICT				
Second		74-0000	DEXTER SANITARY DISTRICT				
143 2019 \$1.43 2019 \$1.44 2018 \$0.23 2013 \$0.06 2012 \$0.05 2011 \$0.05 2010 \$0.04 \$0.23 2013 \$0.06 2010 \$0.04 \$0.09 \$0.04 \$0.23 2020 \$0.25 \$0.25 2019 \$0.35 2019 \$0.35 2018 \$0.08 2011 \$0.04 2010 \$0.04 2010 \$0.04 2011 \$0.04 2011 \$0.04 2010 \$0.04 2011 \$0.04 2010 \$0.05 \$0			74-0000-27101	Revenue		2022	\$1.01
144 2018 50.24 2019 51.44 2018 50.26 5						2021	\$2.25
2018 \$0.23 2011 \$0.06 2011 \$0.05 2011 \$0.05 2011 \$0.05 2011 \$0.05 2010 \$0.04 2009 \$0.04 2009 \$0.04 2022 \$0.23 2021 \$0.23 2020 \$0.25 2019 \$0.35 2018 \$0.08 2011 \$0.04 2011 \$0.04 2011 \$0.04 2010 \$0.04 2010 \$0.04 2010 \$0.04 2010 \$0.04 2011 \$0.04 2011 \$0.04 2015 \$0.09 \$0.04 2016 \$0.04 2016 \$0.04 2016 \$0.04 2016 \$0.04 2016 \$0.04 2016 \$0.04 2016 \$0.04 2016 \$0.04 2016 \$0.04 2016 \$0.05							
Company							
2012 \$0.05 2011 \$0.05 2010 \$0.04 2009 \$0.04 2009 \$0.04 2009 \$0.04 2009 \$0.04 2009 \$0.04 2009 \$0.05 2009							
100 100							
Totals by Year: 2010 \$0.04 2009 \$0.04 2009 \$0.04 2009 \$0.04 2009 \$0.04 2009 \$0.04 2002 \$0.23 \$0.23 2020 \$0.25 2019 \$0.35 2018 \$0.08 2013 \$0.04 2011 \$0.04 2010 \$0.04 2010 \$0.04 2010 \$0.04 2010 \$0.04 2010 \$0.04 2010 \$0.04 2010 \$0.04 2010 \$0.04 2010 \$0.04 2010 \$0.04 2010 \$0.04 2010 \$0.04 2010 \$0.04 2010 \$0.04 2010 \$0.05							
Totals by Year: 2009 \$0.04							
74-0000-27102 Interest Revenue 2022 \$0.23 2021 \$0.23 2020 \$0.25 2019 \$0.35 2018 \$0.08 2013 \$0.04 2012 \$0.04 2011 \$0.04 2010 \$0.05 2011 \$0.03 2013 \$0.10 2012 \$0.09							
2021 \$0.23 2020 \$0.25 2019 \$0.35 2018 \$0.08 2013 \$0.04 2011 \$0.04 2010 \$0.04 2009 \$0.04 2010 \$0.04 2010 \$0.04 2010 \$0.04 2010 \$0.04 2010 \$0.04 2010 \$1.68 2010 \$1.68 2011 \$0.31 2012 \$0.09 2011 \$0.09							
2020 \$0.25			74-0000-27102	Interest Revenue			
2019 \$0.35							
2018 \$0.08 2013 \$0.04 2012 \$0.04 2011 \$0.04 2010 \$0.04 2009 \$0.04 2009 \$0.04 2009 \$0.04 2009 \$0.04 2009 \$0.04 2009 \$0.04 2009 \$0.04 2009 \$0.04 2009 \$0.04 2009 \$0.04 2009 \$0.04 2009 \$0.04 2009 \$0.04 2009 \$0.04 2009 \$0.04 2009 \$0.04 2009 \$0.04 2009 \$0.09 2013 \$0.010 2012 \$0.099 2011 \$0.099 2009 2009 \$0.09 \$0.09							
2013 \$0.04 2012 \$0.04 2011 \$0.04 2010 \$0.04 2009 \$0.04 2009 \$0.04 2009 \$0.04 \$0.04 \$0.04 \$0.04 \$0.05 \$0.							
2012 \$0.04 2011 \$0.04 2010 \$0.04 2009 \$0.04 2009 \$0.04 2009 \$0.04 2009 \$0.04 \$7.95 \$7.95 \$7.							
2011 \$0.04 2010 \$0.04 2009 \$0.04 2009 \$0.04 Fund Total: \$7.94 District Total: \$7.94 Totals by Year: 2022 \$1.24 2021 \$2.48 2020 \$1.68 2019 \$1.79 2018 \$0.31 2013 \$0.10 2012 \$0.09 2011 \$0.09							
2010 \$0.04 2009 \$0.04							
Totals by Year: 2009 \$0.04							
Fund Total: \$7.94 District Total: \$7.94 Totals by Year: 2022 \$1.24 2021 \$2.48 2020 \$1.68 2019 \$1.79 2018 \$0.31 2013 \$0.10 2012 \$0.09 2011 \$0.09							
District Total: \$7.94 Totals by Year: 2022 \$1.24 2021 \$2.48 2020 \$1.68 2019 \$1.79 2018 \$0.31 2013 \$0.10 2012 \$0.09 2011 \$0.09						2009	\$0.04
Totals by Year: 2022 \$1.24 2021 \$2.48 2020 \$1.68 2019 \$1.79 2018 \$0.31 2013 \$0.10 2012 \$0.09 2011 \$0.09					Fund	d Total:	\$7.94
2021 \$2.48 2020 \$1.68 2019 \$1.79 2018 \$0.31 2013 \$0.10 2012 \$0.09 2011 \$0.09					Distric	t Total:	\$7.94
2020 \$1.68 2019 \$1.79 2018 \$0.31 2013 \$0.10 2012 \$0.09 2011 \$0.09					Totals by Year:		
2019 \$1.79 2018 \$0.31 2013 \$0.10 2012 \$0.09 2011 \$0.09						2021	\$2.48
2018 \$0.31 2013 \$0.10 2012 \$0.09 2011 \$0.09						2020	\$1.68
2013 \$0.10 2012 \$0.09 2011 \$0.09						2019	\$1.79
2012 \$0.09 2011 \$0.09						2018	\$0.31
2012 \$0.09 2011 \$0.09						2013	\$0.10
2011 \$0.09							

\$0.08

2009




Fund Revenue Distribution For Period

From 06-16-2023 To 06-30-2023


Diedwied			Page singles		Vasa	David David
District	runa	Account	Description		Year	Period Revenue
FERTILE		CT IMPROVEMENT				
	68-6830					
		68-6830-27101	Revenue		2021	\$0.26
					2020	\$0.18
					2019	\$0.16
					2018	\$0.03
					2013	\$0.01
					2012	\$0.01
					2011	\$0.01
					2010	\$0.01
					2009	\$0.01
		68-6830-27102	Interest Revenue		2021	\$0.02
					2020	\$0.02
					2019	\$0.03
					2018	\$0.01
					2013	\$0.01
					2012	\$0.01
					2011	\$0.01
					2010	\$0.01
					2009	\$0.01
				Fund	d Total:	\$0.81
				Distric	t Total:	\$0.81
				Totals by Year:	2021	\$0.28
					2020	\$0.20
					2019	\$0.19
					2018	\$0.04
					2013	\$0.02
					2012	\$0.02
					2011	\$0.02
					2010	\$0.02
					2009	\$0.02



District	Fund Account	Description		Year	Period Revenue
MSPAR	RK COMMUNITY RELATIONS PROGRA	AM			
	57-0000 M S PARK COMMUNITY F	RELATIONS FEE			
	57-0000-27101	Revenue		2022	\$3.33
				2021	\$7.75
				2020	\$5.12
				2019	\$4.84
				2018	\$0.92
				2017	\$0.06
				2016	\$0.01
				2013	\$0.26
				2012	\$0.29
				2011	\$0.28
				2010	\$0.27
				2009	\$0.27
	F7 0000 07400	Internet Devenue		2001	\$0.01
	57-0000-27102	Interest Revenue		2022 2021	\$0.74 \$0.80
				2021	\$0.80 \$0.92
				2020	\$0.92 \$1.20
				2018	\$0.32
				2017	\$0.02
				2013	\$0.18
				2012	\$0.22
				2011	\$0.22
				2010	\$0.24
				2009	\$0.25
				2001	\$0.01
			Fund	Total:	\$28.53
			District	Total:	\$28.53
			Totals by Year:	2022	\$4.07
				2021	\$8.55
				2020	\$6.04
				2019	\$6.04
				2018	\$1.24
				2017	\$0.08
				2016	\$0.01
				2013	\$0.44
				2012	\$0.51
				2011	\$0.50
				2010	\$0.51
				2009	\$0.52
				2001	\$0.02



District Fund Account Description Year **Period Revenue UPPER WILLAMETTE SOIL & WATER** 68-6885 UPPER WILLAMETTE SOIL & WATER 68-6885-27101 Revenue 2022 \$169.60 2021 \$377.65 68-6885-27102 Interest Revenue 2022 \$37.73 2021 \$38.23 **Fund Total:** \$623.21 District Total: \$623.21 Totals by Year: 2022 \$207.33 \$415.88 2021




District	Fund	Account	Description		Year	Period Revenue
COBURG	G URBAN	I RENEWAL DISTRICT				
	50-5006	COBURG URBAN RENEWAL AGENC	(
		50-5006-27101	Revenue		2022	\$30.05
					2021	\$61.26
					2020	\$44.19
					2019	\$41.43
					2018	\$7.64
					2017	\$0.51
					2016	\$0.05
					2013	\$1.07
					2012	\$1.80
					2011	\$1.70
					2010	\$1.68
		FO FOOC 07400	Interest Devenue		2009	\$1.75
		50-5006-27102	Interest Revenue		2022	\$6.69
					2021	\$6.21
					2020 2019	\$7.83 \$10.36
					2019	\$10.26 \$2.75
					2017	\$0.20
					2017	\$0.02
					2013	\$0.72
					2012	\$1.33
					2011	\$1.39
					2010	\$1.48
					2009	\$1.68
		50-5006-27103	Refund Interest Revenue		2023	\$0.00
				Fund	d Total:	\$233.69
				Distric		\$233.69
				Totals by Year:	2023	\$0.00
					2022	\$36.74
					2021	\$67.47
					2020	\$52.02
					2019	\$51.69
					2018	\$10.39
					2017	\$0.71
					2016	\$0.07
					2013	\$1.79
					2013	\$3.13
						\$3.13 \$3.09
					2011	
					2010	\$3.16
					2009	\$3.43



Fund Revenue Distribution For Period

From 06-16-2023 To 06-30-2023

District	Fund	Account	Description	Year	Period Revenue
COTTAC	SE GROV	E URBAN RENEWAL			
	50-5011	COTTAGE GROVE URBAN RENEWA	L		
		50-5011-27101	Revenue	2001	\$0.05
		50-5011-27102	Interest Revenue	2001	\$0.07
				Fund Total:	\$0.12
				District Total:	\$0.12
				Totals by Year: 2001	\$0.12



District F	und	Account	Description	Year	Period Revenue
CRESWEL	L URB	AN RENEWAL DISTRICT			
5	0-5160	CRESWELL URBAN RENEWAL			
		50-5160-27101	Revenue	2022	\$5.64
				2021	\$5.22
				2020	\$2.03
		50-5160-27102	Interest Revenue	2022	\$1.25
				2021	\$0.52
				2020	\$0.36
				Fund Total:	\$15.02
				District Total:	\$15.02
				Totals by Year: 2022	\$6.89
				2021	\$5.74
				2020	\$2.39



District	Fund	Account	Description		Year	Period Revenue
EUGENE		RENEWAL DOWNTOWN				
	50-503					
		50-5031-27101	Revenue		2022	\$192.60
					2021	\$421.34
					2020	\$283.11
					2019	\$258.30
					2018	\$49.10
					2017	\$3.14
					2016	\$0.34
					2015	\$0.03
					2014	\$0.03
					2013	\$9.60
					2012	\$10.23
					2011	\$9.95
					2010	\$9.43
					2009	\$8.72
		50 5004 07400	Interest December		2001	\$0.17
		50-5031-27102	Interest Revenue		2022	\$42.85
					2021	\$42.64
					2020	\$50.12
					2019	\$63.87
					2018	\$17.61
					2017	\$1.15
					2016	\$0.15
					2015	\$0.01
					2014 2013	\$0.02
					2013	\$6.43
						\$7.62
					2011	\$8.11
					2010	\$8.36 \$8.35
					2009	\$0.26
		50-5031-27103	Refund Interest Revenue		2001 2023	\$0.26 \$0.00
		50-5031-27103	Refund interest Revenue		2023	\$0.00
				Func	l Total:	\$1,513.64
				Distric	t Total:	\$1,513.64
				Totals by Year:	2023	\$0.00
					2022	\$235.45
					2021	\$463.98
					2020	\$333.23
					2019	\$322.17
					2018	\$66.71
					2017	\$4.29
					2017	\$0.49
					2015	\$0.04
					2014	\$0.05
					2013	\$16.03
					2012	\$17.85
					2011	\$18.06
					2010	\$17.79
					2009	\$17.07
					2001	\$0.43



District	Fund	Account	Description		Year	Period Revenue
EUGENE		I RENEWAL RIVERFRONT				
	50-5033					
		50-5033-27101	Revenue		2022	\$236.37
					2021	\$501.13
					2020	\$336.45
					2019	\$280.21
					2018	\$45.55
					2017	\$3.22
					2016	\$0.32
					2015	\$0.02
					2014	\$0.02
					2013	\$6.33
					2012	\$5.30
					2011	\$4.59
					2010	\$4.16
					2009	\$3.74
		50 5000 07400	Internat December		2001	\$0.05
		50-5033-27102	Interest Revenue		2022	\$52.59
					2021	\$50.73
					2020	\$59.57
					2019	\$69.30
					2018	\$16.34
					2017	\$1.18
					2016	\$0.14
					2015	\$0.01
					2014 2013	\$0.01
					2013	\$4.24
						\$3.94
					2011	\$3.74
					2010	\$3.69 \$3.59
					2009	\$3.59 \$0.08
		50-5033-27103	Refund Interest Revenue		2001 2023	\$0.08 \$0.01
		50-5033-27103	Refund interest Revenue		2023	φυ.υ ι
				Fund	Total:	\$1,696.62
				District	: Total:	\$1,696.62
				Totals by Year:	2023	\$0.01
					2022	\$288.96
					2021	\$551.86
					2020	\$396.02
					2019	\$349.51
					2018	\$61.89
					2017	\$4.40
					2016	\$0.46
					2015	\$0.03
					2014	\$0.03
					2013	\$10.57
					2012	\$9.24
					2011	\$8.33
					2010	\$7.85
					2009	\$7.33
					2001	\$0.13



District	Fund	Account	Description	Year	Period Revenue
SPRING		CONOMIC DEVELOPMENT AGENCY			
	50-505	6 SPRINGFIELD DOWNTOWN URBAN	I RENEWAL		
		50-5056-27101	Revenue	2022	\$111.69
				2021	\$140.26
				2020	\$92.41
				2019	\$81.78
				2018	\$14.83
				2017	\$0.77
				2016	\$0.06
				2014	\$0.01
				2013	\$1.38
				2012	\$0.84
				2011	\$0.91
				2010	\$0.92
				2009	\$1.12
		50-5056-27102	Interest Revenue	2022	\$24.82
				2021	\$14.19
				2020	\$16.37
				2019	\$20.21
				2018	\$5.32
				2017	\$0.27
				2016	\$0.03
				2013	\$0.92
				2012	\$0.63
				2011	\$0.74
				2010	\$0.82
				2009	\$1.07
		50-5056-27103	Refund Interest Revenue	2023	\$0.00
		- 0.500000000000000000000000000000000000		Fund Total:	\$532.37
	50-505		_		
		50-5057-27101	Revenue	2022	\$100.95
				2021	\$193.57
				2020	\$117.01
				2019	\$104.40
				2018	\$19.87
				2017	\$1.28
				2016	\$0.14
				2015	\$0.01
				2014	\$0.01
				2013	\$3.69
				2012	\$3.97
				2011	\$1.49
				2010	\$1.39
		E0 E0E7 27102	Interest Daysers	2009	\$1.44
		50-5057-27102	Interest Revenue	2022	\$22.45 \$10.60
				2021	\$19.60
				2020	\$20.73
				2019	\$25.81
				2018	\$7.12
				2017	\$0.48
				2016	\$0.06
				2015 2014	\$0.01 \$0.01
				2014	φυ.υ1



Fund Revenue Distribution For Period

From 06-16-2023 To 06-30-2023

District Fund	Account	Description	Year	Period Revenue
	50-5057-27102	Interest Revenue	2013	\$2.47
			2012	\$2.95
			2011	\$1.22
			2010	\$1.24
			2009	\$1.38
	50-5057-27103	Refund Interest Revenue	2023	\$0.00
			Fund Total:	\$654.75
			District Total:	\$1,187.12
			Totals by Year: 2023	\$0.00
			2022	\$259.91
			2021	\$367.62
			2020	\$246.52
			2019	\$232.20
			2018	\$47.14
			2017	\$2.80
			2016	\$0.29
			2015	\$0.02
			2014	\$0.03
			2013	\$8.46
			2012	\$8.39
			2011	\$4.36
			2010	\$4.37
			2009	\$5.01



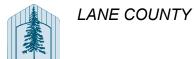
District	Fund	Account	Description		Year	Period Revenue
URBAN	RENEWA	AL AGENCY OF CITY OF FLORENCE				
	50-5043					
		50-5043-27101	Revenue		2022	\$52.50
					2021	\$99.06
					2020	\$61.96
					2019	\$56.51
					2018	\$10.01
					2017	\$0.63
					2016	\$0.06
					2013	\$1.48
					2012	\$1.40
					2011	\$1.50
					2010	\$1.35
					2009	\$1.22
		50-5043-27102	Interest Revenue		2022	\$11.67
					2021	\$10.02
					2020	\$10.97
					2019	\$13.97
					2018	\$3.59
					2017	\$0.23
					2016	\$0.03
					2013	\$1.00
					2012	\$1.04
					2011	\$1.22
					2010	\$1.20
		50 50 40 07400	56 114 15		2009	\$1.17
		50-5043-27103	Refund Interest Revenue		2023	\$0.00
				Fund	d Total:	\$343.79
				Distric	t Total:	\$343.79
				Totals by Year:	2023	\$0.00
					2022	\$64.17
					2021	\$109.08
					2020	\$72.93
					2019	\$70.48
					2018	\$13.60
					2017	\$0.86
					2016	\$0.09
					2013	\$2.48
					2012	\$2.44
					2011	\$2.72
					2010	\$2.55
					2009	\$2.39



District	Fund	Account	Description		Year	Period Revenue
VENETA	URBAN	RENEWAL AGENCY				
	50-5061	VENETA URBAN RENEWAL AGENCY				
		50-5061-27101	Revenue		2022	\$65.15
					2021	\$143.77
					2020	\$87.46
					2019	\$80.00
					2018	\$13.99
					2017	\$0.98
					2016	\$0.10
					2015	\$0.01
					2014	\$0.01
					2013	\$3.36
					2012	\$3.63
					2011	\$3.40
					2010	\$3.25
					2009	\$3.19
					2001	\$0.03
		50-5061-27102	Interest Revenue		2022	\$14.50
					2021	\$14.56
					2020	\$15.49
					2019	\$19.78
					2018	\$5.02
					2017	\$0.35
					2016	\$0.05
					2014	\$0.01
					2013	\$2.26
					2012	\$2.70
					2011	\$2.77
					2010	\$2.88
					2009	\$3.05
					2001	\$0.05
		50-5061-27103	Refund Interest Revenue		2023	\$0.00
				Func	l Total:	\$491.80
				Distric	_	\$491.80
				Totals by Year:	2023	\$0.00
					2022	\$79.65
					2021	\$158.33
					2020	\$102.95
					2019	\$99.78
					2018	\$19.01
					2017	\$1.33
					2016	\$0.15
					2015	\$0.01
					2014	\$0.02
					2014	\$5.62
					2013	\$6.33
					2011	\$6.17
					2010	\$6.13
					2009	\$6.24
					2001	\$0.08



District	Fund	Account	Description	Year	Period Revenue
CRESW	ELL WA1	ER CONTROL DISTRICT			
	67-6707	CRESWELL WATER CO	NTROL DISTRICT		
		67-6707-27101	Revenue	2022	\$0.34
				2021	\$0.87
				2020	\$0.38
				2019	\$0.37
				2018	\$0.02
		67-6707-27102	Interest Revenue	2022	\$0.08
				2021	\$0.08
				2020	\$0.07
				2019	\$0.11
				Fund Total:	\$2.32
				District Total:	\$2.32
				Totals by Year: 2022	\$0.42
				2021	\$0.95
				2020	\$0.45
				2019	\$0.48
				2018	\$0.02



District	Fund	Account	Description	Year	Period Revenue
JUNCTIO	ON CITY	WATER CONTROL-SPECIA	AL.		
	68-6836	JUNCTION CITY WATE	R CONTROL - SPECIAL DISTRICT		
		68-6836-27101	Revenue	2022	\$2.82
				2021	\$5.81
				2020	\$3.94
				2019	\$3.78
				2018	\$0.75
				2017	\$0.05
				2016	\$0.01
				2013	\$0.11
				2012	\$0.10
				2011	\$0.09
				2010	\$0.11
		00 0000 07400	luture of December	2009	\$0.12
		68-6836-27102	Interest Revenue	2022 2021	\$0.62 \$0.59
				2021	\$0.68
				2019	\$0.08
				2018	\$0.93
				2017	\$0.02
				2013	\$0.07
				2012	\$0.07
				2011	\$0.07
				2010	\$0.10
				2009	\$0.11
				Fund Total	\$21.22
				District Total	\$21.22
				Totals by Year: 2022	\$3.44
				2021	\$6.40
				2020	\$4.62
				2019	\$4.71
				2018	\$1.02
				2017	\$0.07
				2016	\$0.01
				2013	\$0.18
				2012	\$0.17
				2011	\$0.16
				2010	\$0.21
				2009	\$0.23



RIVER ROAD WATER CONTROL SUBDISTRICT 1 68-6845-27101 Revenue 2022 31.00 68-6845-27101 Revenue 2022 32.35 2020 31.54 2021 32.35 2020 31.54 2021 32.35 2020 31.54 2021 30.05 2	District	Fund	Account	Description		Year	Period Revenue
68-6845-27101 Revenue 2022 \$1.00 2020 \$1.54 2019 \$1.42 2019 \$1.42 2018 \$0.26 2017 \$0.02 2013 \$0.05 2011 \$0.05 2012 \$0.27 2019 \$0.35 2018 \$0.09 2013 \$0.04 2010 \$0.05 2010 \$0.05 2010 \$0.05 2010 \$0.05 2010 \$0.05 2010 \$0.05 2010 \$0.05 2010 \$0.05 2010 \$0.05 2010 \$0.05 2011 \$0.09 2011 \$0.09 2011 \$0.09 2011 \$0.09	RIVER R	ROAD WA	ATER CONTROL SUBDISTRICT 1				
Section Sect		68-684		SUBDISTRICT 1			
\$1.54 2020 \$1.54 2019 \$1.42 2018 \$0.26 2017 \$0.02 2013 \$0.05 2011 \$0.05 2010 \$0.05			68-6845-27101	Revenue			
Section Sect							
2018 \$0.26 2017 \$0.02 \$0.05							
2017 \$0.02 2013 \$0.05 2011 \$0.05 2011 \$0.05 2011 \$0.05 2010 \$0.05 2011 \$0.05 2010 \$0.05 2011 \$0.05 2010 \$0.05 2011 \$0.25 \$0.27 2020 \$0.27 2019 \$0.35 2018 \$0.09 \$0.05 2011 \$0.04 2010 \$0.05 2010 \$0.05 2009 \$0.05 2010 \$0.05 201							
2013 \$0.05							
Company							
Company							
Company							
Second							
68-6845-27102 Interest Revenue 2022 \$0.23 2021 \$0.25 2020 \$0.27 2020 \$0.27 2021 \$0.25 2020 \$0.27 2021 \$0.35 2018 \$0.09 2013 \$0.04 2012 \$0.04 2011 \$0.05 2009 \$0.05 2009 \$0.05 2009 \$0.05 2009 \$0.05 2001 \$8.25 Fund Total: \$8.25 Totals by Year: 2022 \$1.23 2021 \$2.60 2020 \$1.81 2019 \$1.77 2018 \$0.35 2017 \$0.02 2013 \$0.09 2012 \$0.09 2013 \$0.09 2014 \$0.09 2015 \$0.09 2016 \$0.05 2017 \$0.02 2017 \$0.02 2018 \$0.35 2017 \$0.02 2019 \$0.09 2010 \$0.09 2011 \$0.09							
2021 \$0.25 2020 \$0.27 2019 \$0.35 2018 \$0.09 2013 \$0.04 2012 \$0.04 2010 \$0.05 2009							
2020 \$0.27			68-6845-27102	Interest Revenue			
2019 \$0.35							
2018 \$0.09 2013 \$0.04 2012 \$0.04 2011 \$0.04 2011 \$0.05 \$							
2013 \$0.04							
2012 \$0.04 2011 \$0.04 2010 \$0.05 2009 \$0.05 2009 \$0.05 2009 \$0.05 2009 \$0.05 2009 \$0.05 2009 \$0.05 2009 \$0.05 2009 \$0.05 2009 \$0.05 2009 \$0.05 2009 \$0.05 2009 \$0.05 2009 \$0.05 2009 \$0.05 2009 \$0.05 2009 \$0.09 \$0.09 2009 \$0.09 2009 \$0.09 2009 \$0.09 2009 \$0.09 \$0.09 2009 \$0.09							
2011 \$0.04							
2010 \$0.05							
Totals by Year: 2022 \$1.23							
Fund Total: \$8.25 District Total: \$8.25 Totals by Year: 2022 \$1.23 2021 \$2.60 2020 \$1.81 2019 \$1.77 2018 \$0.35 2017 \$0.02 2013 \$0.09 2012 \$0.09 2011 \$0.09 2010 \$0.10							
District Total: \$8.25 Totals by Year: 2022 \$1.23 2021 \$2.60 2020 \$1.81 2019 \$1.77 2018 \$0.35 2017 \$0.02 2013 \$0.09 2012 \$0.09 2011 \$0.09 2010 \$0.10						2009	\$0.05
Totals by Year: 2022 \$1.23 2021 \$2.60 2020 \$1.81 2019 \$1.77 2018 \$0.35 2017 \$0.02 2013 \$0.09 2012 \$0.09 2011 \$0.09 2010 \$0.10					Fund	Total:	\$8.25
2021 \$2.60 2020 \$1.81 2019 \$1.77 2018 \$0.35 2017 \$0.02 2013 \$0.09 2012 \$0.09 2011 \$0.09 2010 \$0.10					District	Total:	\$8.25
2020 \$1.81 2019 \$1.77 2018 \$0.35 2017 \$0.02 2013 \$0.09 2012 \$0.09 2011 \$0.09 2010 \$0.10					Totals by Year:	2022	\$1.23
2019 \$1.77 2018 \$0.35 2017 \$0.02 2013 \$0.09 2012 \$0.09 2011 \$0.09 2010 \$0.10						2021	\$2.60
2018 \$0.35 2017 \$0.02 2013 \$0.09 2012 \$0.09 2011 \$0.09 2010 \$0.10						2020	\$1.81
2017 \$0.02 2013 \$0.09 2012 \$0.09 2011 \$0.09 2010 \$0.10						2019	\$1.77
2013 \$0.09 2012 \$0.09 2011 \$0.09 2010 \$0.10						2018	\$0.35
2012 \$0.09 2011 \$0.09 2010 \$0.10						2017	\$0.02
2012 \$0.09 2011 \$0.09 2010 \$0.10						2013	
2011 \$0.09 2010 \$0.10							
2010 \$0.10							
						2009	\$0.10



Fund Revenue Distribution For Period From 06-16-2023 To 06-30-2023

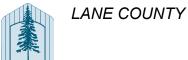
OREGON	`		10111 00-10-2023 10 00-30-2023			
District	Fund	Account	Description		Year	Period Revenue
BLUE RI	IVER WA	TER DISTRICT				
	67-6705	BLUE RIVER WATER DISTRICT				
		67-6705-27101	Revenue		2022	\$1.39
					2021	\$2.73
					2020	\$2.56
					2019	\$2.36
					2018	\$0.44
					2017	\$0.03
					2013	\$0.09
					2012	\$0.10
					2011	\$0.09
					2010	\$0.09
					2009	\$0.08
		67-6705-27102	Interest Revenue		2022	\$0.31
					2021	\$0.27
					2020 2019	\$0.43 \$0.60
					2019	\$0.60 \$0.16
					2013	\$0.16 \$0.06
					2013	\$0.08
					2012	\$0.07
					2010	\$0.08
					2009	\$0.08
					_	
				Fund	l Total:	\$12.10
				District	t Total:	\$12.10
				Totals by Year:	2022	\$1.70
					2021	\$3.00
					2020	\$2.99
					2019	\$2.96
					2018	\$0.60
					2017	\$0.03
					2013	\$0.15
					2012	\$0.18
					2011	\$0.16
					2010	\$0.17
					_0.0	43.17

\$0.16

2009



District	Fund	Account	Description		Year	Period Revenue
GLENW	OOD WA	TER DISTRICT				
	67-6710	GLENWOOD WATER DISTRICT				
		67-6710-27101	Revenue		2022	\$12.60
					2021	\$29.20
					2020	\$19.95
					2019	\$18.98
					2018	\$3.53
					2017	\$0.26
					2016	\$0.03
					2013	\$0.94
					2012	\$1.03
					2011	\$0.95
					2010	\$0.93
					2009	\$0.91
					2001	\$0.02
		67-6710-27102	Interest Revenue		2022	\$2.80
					2021	\$2.96
					2020	\$3.55
					2019	\$4.69
					2018	\$1.28
					2017	\$0.10
					2016	\$0.01
					2013	\$0.63
					2012	\$0.76
					2011	\$0.78
					2010	\$0.83
					2009	\$0.87
					2001	\$0.03
				Func	l Total:	\$108.62
				Distric	t Total:	\$108.62
				Totals by Year:	2022	\$15.40
					2021	\$32.16
					2020	\$23.50
					2019	\$23.67
					2018	\$4.81
					2017	\$0.36
					2016	\$0.04
					2013	\$1.57
					2012	\$1.79
					2012	\$1.73
					2010	\$1.76
					2009	\$1.78
					2001	\$0.05



HECETA WATER PUD	District	Fund	Account	Description		Year	Period Revenue
67-6715-27101 Revenue 2013 \$0.44 2012 \$0.52 2011 \$0.48 2010 \$0.47 2009 \$0.45 2001 \$0.01 67-6715-27102 Interest Revenue 2013 \$0.30 2012 \$0.39 2011 \$0.39 2011 \$0.39 2010 \$0.41 2009 \$0.43 2009 \$0.43 2001 \$0.01 Fund Total: \$4.30 Proposition Total: \$4.30 Totals by Year: 2013 \$0.74 2012 \$0.91 2011 \$0.87 2010 \$0.88 2010 \$0.88 2009 \$0.88	HECETA	WATER	PUD				
2012 \$0.52		67-6715	HECETA WATER PUD				
2011 \$0.48 2010 \$0.47 2009 \$0.45 2001 \$0.01 \$0.01 \$0.01 \$0.01 \$0.01 \$0.01 \$0.01 \$0.01 \$0.01 \$0.01 \$0.02 \$0.039 \$0.01			67-6715-27101	Revenue		2013	\$0.44
2010 \$0.47						2012	\$0.52
1						2011	\$0.48
1001 1000						2010	\$0.47
Interest Revenue 2013 \$0.30						2009	\$0.45
2012 \$0.39 2011 \$0.39 2010 \$0.41 2009 \$0.43 2001 \$0.01 Fund Total:						2001	\$0.01
2011 \$0.39			67-6715-27102	Interest Revenue		2013	\$0.30
2010 \$0.41 2009 \$0.43 2001 \$0.01						2012	\$0.39
2009 \$0.43 2001 \$0.01						2011	
Totals by Year: 2013 \$0.01						2010	\$0.41
Fund Total: \$4.30 District Total: \$4.30 Totals by Year: 2013 \$0.74 2012 \$0.91 2011 \$0.87 2010 \$0.88 2009 \$0.88						2009	
District Total: \$4.30 Totals by Year: 2013 \$0.74 2012 \$0.91 2011 \$0.87 2010 \$0.88 2009 \$0.88						2001	\$0.01
Totals by Year: 2013 \$0.74 2012 \$0.91 2011 \$0.87 2010 \$0.88 2009 \$0.88					Fund	l Total:	\$4.30
2012 \$0.91 2011 \$0.87 2010 \$0.88 2009 \$0.88					District	t Total:	\$4.30
2011 \$0.87 2010 \$0.88 2009 \$0.88					Totals by Year:	2013	\$0.74
2010 \$0.88 2009 \$0.88						2012	\$0.91
2009 \$0.88						2011	\$0.87
						2010	\$0.88
						2009	\$0.88
						2001	



District	Fund	Account	Description		Year	Period Revenue
JUNCTIO	ON CITY	WATER CONTROL DI	STRICT			
	68-6835	JUNCTION CITY W	ATER CONTROL DISTRICT			
		68-6835-27101	Revenue		2022	\$22.84
					2021	\$49.61
					2020	\$32.43
					2019	\$30.51
					2018	\$5.33
					2017	\$0.37
					2016	\$0.04
					2013	\$0.99
					2012	\$1.04
					2011	\$1.04
					2010	\$1.02
					2009	\$0.97
					2001	\$0.02
		68-6835-27102	Interest Revenue		2022	\$5.08
					2021	\$5.02
					2020	\$5.75
					2019	\$7.55
					2018	\$1.91
					2017	\$0.13
					2016	\$0.02
					2013	\$0.67
					2012	\$0.78
					2011	\$0.85
					2010	\$0.91
					2009	\$0.93
					2001	\$0.02
		68-6835-27103	Refund Interest Revenue		2023	\$0.00
				Fund	d Total:	\$175.83
				Distric	t Total:	\$175.83
				Totals by Year:	2023	\$0.00
					2022	\$27.92
					2021	\$54.63
					2020	\$38.18
					2019	\$38.06
					2018	\$7.24
					2017	\$0.50
					2016	\$0.06
					2013	\$1.66
					2012	\$1.82
					2011	\$1.89
					2010	\$1.93
					2009	\$1.90
					2001	\$0.04



### Canal Ca	District	Fund	Account	Description		Year	Period Revenue
67-6725-27101 Revenue 2022 \$0.95	MARCO	LA WATE	ER DISTRICT				
1		67-672	MARCOLA WATER DISTRICT				
\$1,43 2019 \$1,31 2018 \$0,024 2017 \$0,025 2013 \$0,005 2011 \$0,005 2011 \$0,005 2011 \$0,005 2011 \$0,005 2010 \$0,004 67-6725-27102 Interest Revenue 2022 \$0,222 2021 \$0,233 2001 \$0,004 67-6725-27102 Interest Revenue 2022 \$0,222 2021 \$0,233 2020 \$0,225 2019 \$0,004 2010 2011 \$0,004 2010 2011 \$0,004 2011 \$0,004 2010 2010 \$0,004 2011 \$0,004 2010 2010 \$0,004 2011 \$0,004 2011 \$0,004 2010 2011 \$0,004 2011 \$0,004 2010 2010 \$0,004 2011 \$0,004 2010 2010 \$0,004 2011 \$0,004 2010 2010 \$0,004 2010 2010 \$0,004 2010 2010 \$0,004 2010 2010 \$0,004 2010 2010 \$0,004 2010 2010 \$0,004 2010 2010 \$0,004 2010 2010 \$0,004 2010 2010 \$0,004 2010 2010 \$0,004 2010 \$0,004 2010 \$0,004 2010 \$0,004 2010 \$0,004 2010 \$0,004 2010 \$0,004 2010 \$0,004 2010 \$0,004 2010 \$0,008 2011 \$0,008 2012 \$0,008 2012 \$0,008 2012 \$0,008 2011 \$0,009			67-6725-27101	Revenue			
2019 \$1.31 2018 \$0.24 2017 \$0.002 2013 \$0.05 2012 \$0.05 2011 \$0.05 2010 \$0.04 2009 \$0.04 \$0.04 \$0.05 2012 \$0.05 \$0.04 \$0.05 \$0.04 \$0.05 \$0.04 \$0.05 \$0.04 \$0.05 \$0.04 \$0.05 \$0.04 \$0.05 \$0.04 \$0.05 \$0.04 \$0.05 \$0.0							
2018 \$0.24 2017 \$0.02 2013 \$0.05 2012 \$0.05 2011 \$0.05 2011 \$0.05 2010 \$0.04 \$0.04 \$0.05 \$0.04 \$0.05 \$0.04 \$0.05 \$0.04 \$0.05 \$0.04 \$0.05 \$0.04 \$0.05 \$0.							
2017 \$0.02 2013 \$0.05 2011 \$0.05 2010 \$0.04 2010 \$0.05							
2013 \$0.05 2012 \$0.05 2011 \$0.05 2010 \$0.04 2010 \$0.04 2009 \$0.04 2009 \$0.04 2009 \$0.04 2009 \$0.04 2022 \$0.22 \$0.22 2021 \$0.23 2020 \$0.25 2019 \$0.32 2013 \$0.03 2012 \$0.03 2011 \$0.04 2009 \$0.04 2010 \$0.04 2009 \$0.04 2009 \$0.04 2009 \$0.04 2009 \$0.04 2009 \$0.04 2009 \$0.04 2009 \$0.04 2009 \$0.04 2009 \$0.04 2009 \$0.04 2009 \$0.04 2009 \$0.04 2009 \$0.04 2009 \$0.04 2009 \$0.05 2009 \$0.0							
Company							
Section Sect							
Company Comp							
Interest Revenue 2009 \$0.04							
67-6725-27102 Interest Revenue 2022 \$0.22							
2021 \$0.23 2020 \$0.25 2019 \$0.32 2018 \$0.09 2013 \$0.03 2012 \$0.03 2011 \$0.04 2010 \$0.04 2000 \$0.04 2000 \$0.04 2000 \$0.04 2001 \$7.68 Totals by Year: 2022 \$1.17 2021 \$2.44 2020 \$1.68 2019 \$1.63 2018 \$0.33 2017 \$0.02 2013 \$0.08 2012 \$0.08 2011 \$0.09 2011 \$0.09 2011 \$0.09 2010 \$0.08 2010 \$0.08 2010							
2020 \$0.25			67-6725-27102	Interest Revenue			
2019 \$0.32							
2018 \$0.09 2013 \$0.03 \$0.03 2012 \$0.03 2011 \$0.04 2010 \$0.04 2009 \$0.04 2009 \$0.04 \$0.04 2009 \$0.04 \$0.05 \$0.0							
2013 \$0.03 2012 \$0.03 2011 \$0.04 2010 \$0.04 2009 \$0.04 2009 \$0.04 2009 \$0.04 2009 \$0.04 2009 \$0.04 2009 \$0.04 2009 \$0.04 2009 \$0.04 2009 \$0.04 2009 \$0.04 2009 \$0.04 2009 \$0.04 2009 \$0.04 2009 \$0.08 2019 \$0.08 2019 \$0.08 2017 \$0.02 2013 \$0.08 2012 \$0.08 2012 \$0.08 2011 \$0.09 2010 \$0.09 2010 \$0.08 2010 \$0.08 2010 \$0.08 2010 \$0.08 2010 \$0.08 2010 \$0.08 2010 \$0.08 2010 \$0.08 2010 \$0.08 2010 \$0.08 2010 \$0.08 2010 \$0.08 2010 \$0.08 2010 \$0.08 2010 \$0.08 2010 \$0.08 2010 \$0.08 2010 \$0.08 \$0.08 2010 \$0.08 \$0.08 2010 \$0.08 \$0.08 \$0.08 \$0.08 \$0.08 \$0.08 \$0.08 \$0.08 \$0.08 \$0.08 \$0.08 \$0.09 \$0.08 \$0							
2012 \$0.03							
2011 \$0.04							
2010 \$0.04 2009 \$0.04							
Totals by Year: 2022 \$1.17							
Fund Total: \$7.68 District Total: \$7.68							
District Total: \$7.68 Totals by Year: 2022 \$1.17 2021 \$2.44 2020 \$1.68 2019 \$1.63 2018 \$0.33 2017 \$0.02 2013 \$0.08 2012 \$0.08 2011 \$0.09 2010 \$0.08						2009	φ0.04
Totals by Year: 2022 \$1.17 2021 \$2.44 2020 \$1.68 2019 \$1.63 2018 \$0.33 2017 \$0.02 2013 \$0.08 2012 \$0.08 2011 \$0.09 2010 \$0.08					Fund	d Total:	\$7.68
2021 \$2.44 2020 \$1.68 2019 \$1.63 2018 \$0.33 2017 \$0.02 2013 \$0.08 2012 \$0.08 2011 \$0.09 2010 \$0.08					Distric	t Total:	\$7.68
2020 \$1.68 2019 \$1.63 2018 \$0.33 2017 \$0.02 2013 \$0.08 2012 \$0.08 2011 \$0.09 2010 \$0.08					Totals by Year:	2022	\$1.17
2019 \$1.63 2018 \$0.33 2017 \$0.02 2013 \$0.08 2012 \$0.08 2011 \$0.09 2010 \$0.08						2021	\$2.44
2018 \$0.33 2017 \$0.02 2013 \$0.08 2012 \$0.08 2011 \$0.09 2010 \$0.08						2020	\$1.68
2017 \$0.02 2013 \$0.08 2012 \$0.08 2011 \$0.09 2010 \$0.08						2019	\$1.63
2013 \$0.08 2012 \$0.08 2011 \$0.09 2010 \$0.08						2018	\$0.33
2013 \$0.08 2012 \$0.08 2011 \$0.09 2010 \$0.08						2017	\$0.02
2012 \$0.08 2011 \$0.09 2010 \$0.08							
2011 \$0.09 2010 \$0.08							
2010 \$0.08							
						2009	\$0.08



Fund Revenue Distribution For Period

From 06-16-2023 To 06-30-2023

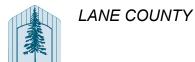
District	Fund Account	Description		Year	Period Revenue
MCKENZ	ZIE PALISADES WATER SUPPLY COF	RP			
	67-6727 MCKENZIE PALISADES V	VATER SUPPLY CORP			
	67-6727-27101	Revenue		2022	\$0.43
				2021	\$1.10
				2020	\$0.72
				2019	\$0.67
				2018	\$0.12
				2013	\$0.02
				2012	\$0.01
				2011	\$0.01
				2010	\$0.01
	67 6707 07400	Interest Devenue		2009	\$0.01
	67-6727-27102	Interest Revenue		2022 2021	\$0.12 \$0.11
				2021	\$0.13
				2020	\$0.13 \$0.17
				2018	\$0.04
				2013	\$0.01
				2012	\$0.01
				2011	\$0.01
				2010	\$0.01
				2009	\$0.01
			Fund	Total:	\$3.72
			District	Total:	\$3.72
			Totals by Year:	2022	\$0.55
				2021	\$1.21
				2020	\$0.85
				2019	\$0.84
				2018	\$0.16
				2013	\$0.03
				2012	\$0.02
				2011	\$0.02
				2010	\$0.02
				2009	\$0.02



District	Fund	Account	Description		Year	Period Revenue
RAINBO	W WATE	R & FIRE DISTRICT				
	67-6735	RAINBOW WATER & FIRE DISTRICT				
		67-6735-27101	Revenue		2022	\$116.59
					2021	\$262.31
					2020	\$173.17
					2019	\$160.04
					2018	\$28.31
					2017	\$2.05
					2016	\$0.22
					2015	\$0.02
					2014	\$0.02
					2013	\$6.40 \$6.90
					2012 2011	\$6.29
					2010	\$5.73
					2009	\$5.39
					2001	\$0.07
		67-6735-27102	Interest Revenue		2022	\$25.94
		0. 0.00 202			2021	\$26.55
					2020	\$30.66
					2019	\$39.59
					2018	\$10.16
					2017	\$0.76
					2016	\$0.10
					2015	\$0.01
					2014	\$0.01
					2013	\$4.29
					2012	\$5.13
					2011	\$5.12
					2010	\$5.07
					2009	\$5.16
					2001	\$0.10
		67-6735-27103	Refund Interest Revenue		2023	\$0.00
				Fund	l Total:	\$932.16
				Distric	t Total:	\$932.16
				Totals by Year:	2023	\$0.00
					2022	\$142.53
					2021	\$288.86
					2020	\$203.83
					2019	\$199.63
					2018	\$38.47
					2017	\$2.81
					2016	\$0.32
					2015	\$0.03
					2014	\$0.03
					2013	\$10.69
					2012	\$12.03
					2011	\$11.41
					2010	\$10.80
					2009	\$10.55
					2001	\$0.17
					2001	ψ0.17



District	Fund	Account	Description		Year	Period Revenue
RIVER F	ROAD WA	ATER DISTRICT				
	67-6740	RIVER ROAD WATER DISTRICT				
		67-6740-27101	Revenue		2022	\$77.68
					2021	\$175.00
					2020	\$116.16
					2019	\$107.23
					2018	\$19.47
					2017	\$1.38
					2016	\$0.15
					2015	\$0.01 \$0.01
					2014 2013	\$0.01 \$4.39
					2013	\$4.67
					2012	\$4.21
					2010	\$4.02
					2009	\$3.74
					2001	\$0.05
		67-6740-27102	Interest Revenue		2022	\$17.28
		0. 0. 10 2. 102			2021	\$17.71
					2020	\$20.58
					2019	\$26.52
					2018	\$6.98
					2017	\$0.51
					2016	\$0.06
					2015	\$0.01
					2014	\$0.01
					2013	\$2.95
					2012	\$3.47
					2011	\$3.43
					2010	\$3.56
					2009	\$3.58
					2001	\$0.08
		67-6740-27103	Refund Interest Revenue		2023	\$0.00
				Fund	d Total:	\$624.90
				Distric	t Total:	\$624.90
				Totals by Year:	2023	\$0.00
					2022	\$94.96
					2021	\$192.71
					2020	\$136.74
					2019	\$133.75
					2018	\$26.45
					2017	\$1.89
					2016	\$0.21
					2015	\$0.02
					2014	\$0.02
					2013	\$7.34
					2012	\$8.14
					2011	\$7.64
					2010	\$7.58
					2009	\$7.32
					2003	\$0.13
					2001	φυ. 13



Section	District	Fund	Account	Description		Year	Period Revenue
67-6900-27101 Revenue 2022 \$4.1 2021 \$9.4 2020 \$6.2 2019 \$5.7 2018 \$1.0 2017 \$0.0 2016 \$0.0 2017 \$0.0 2016 \$0.0 2011 \$0.2 2012 \$0.2 2011 \$0.2 2011 \$0.2 2011 \$0.2 2011 \$0.2 2011 \$0.2 2011 \$0.2 2011 \$0.2 2011 \$0.2 2011 \$0.2 2011 \$0.2 2011 \$0.2 2011 \$0.2 2011 \$0.2 2011 \$0.2 2011 \$0.2 2011 \$0.2 2011 \$0.2 2011 \$0.9 2020 \$1.1 2011 \$0.1 2019 \$1.4 2018 \$0.3 2017 \$0.0 2013 \$0.1 2012 \$0.1 2011 \$0.1 2012 \$0.1 2013 \$0.3 2013 \$0.3	SHANGE						
Section		67-6900					
\$6.2 2019 \$5.7 2018 \$1.0 2017 \$0.0 2016 \$0.0 2017 \$0.0 2016 \$0.0 2017 \$0.0 2016 \$0.0 2013 \$0.2 2012 \$0.2 2011 \$0.2 2019 \$1.4 2018 \$0.3 2011 \$0.1 2011 \$0.1 2011 \$0.1 2011 \$0.1 2011 \$0.1 2011 \$0.1 2011 \$0.1 2011 \$0.1 2011 \$0.1 2011 \$0.2 2011 \$0.1 2011 \$0.2 2			67-6900-27101	Revenue			\$4.16
2019 \$5.7							\$9.41
2018 \$1.0 2017 \$0.0 2016 \$0.0 2013 \$0.2 2012 \$0.2 2011 \$0.2 2011 \$0.2 2011 \$0.2 2011 \$0.2 2011 \$0.2 2012 \$0.9 \$0.9 \$0.2 \$0.9 \$0.9 \$0.2 \$0.9							\$6.22
2017 \$0.0							\$5.78
2016 \$0.0 2013 \$0.2 2012 \$0.2 2011 \$0.2 2011 \$0.2 2011 \$0.2 2011 \$0.2 2011 \$0.2 2010 \$0.2 \$0.9							
2013 \$0.2							
2012 \$0.2 2011 \$0.2 2010 \$0.2 2010 \$0.2 2010 \$0.2 2010 \$0.2 \$0.9 \$0.2 \$0.9 \$0.2 \$0.9 \$0.2 \$0.9 \$0.2 \$0.9 \$0.2 \$0.9 \$0.2 \$0.9 \$0.2 \$0.9 \$0.2 \$0.9 \$0.2 \$0.9 \$0.2 \$0.9 \$0.2 \$0.1 \$0.1 \$0.1 \$0.1 \$0.1 \$0.1 \$0.1 \$0.1 \$0.2 \$0.1 \$0.2 \$0.3							\$0.01
Continue							
Company							
67-6900-27102 Interest Revenue 2022 \$0.9 2021 \$0.9 2020 \$1.1 2019 \$1.4 2018 \$0.3 2017 \$0.0 2013 \$0.1 2012 \$0.1 2010 \$0.2 2011 \$0.1 2010 \$0.2 2011 \$0.1 2010 \$0.2 2011 \$0.1 2010 \$0.2 2011 \$0.1 2010 \$0.2 2011 \$0.1 2010 \$0.2 2011 \$0.1 2010 \$0.2 2011 \$0.1 2010 \$0.2 2011 \$0.1 2010 \$0.2 2011 \$0.1 2010 \$0.2 2011 \$0.1 2010 \$0.2 2011 \$0.1 2010 \$0.2 2011 \$0.3 2020 \$7.3 2019 \$7.2 2018 \$1.4 2017 \$0.0 2016 \$0.00 2016 \$0.00 2013 \$0.3 2012 \$0.4							
2021 \$0.9 2020 \$1.1 2019 \$1.4 2018 \$0.3 2017 \$0.0 2013 \$0.1 2012 \$0.1 2011 \$0.1 2010 \$0.2 Fund Total: \$33.1 District Total: \$33.1 Totals by Year: 2022 \$5.0 2020 \$7.3 2019 \$7.2 2018 \$1.4 2017 \$0.0 2016 \$0.0 2013 \$0.3 2012 \$0.4 2013 \$0.3 2012 \$0.4 2014 \$0.0 2013 \$0.3 2012 \$0.4 2016 \$0.0 2013 \$0.3 2012 \$0.4 \$0.0							
2020 \$1.10			67-6900-27102	Interest Revenue			
2019 \$1.4							
2018 \$0.3 2017 \$0.0 2013 \$0.1 2012 \$0.1 2011 \$0.1 2010 \$0.2 \$0.2 \$0.2 \$0.2 \$0.3 \$0.3 \$0.2 \$0.3 \$0.4 \$0.4 \$0.5							
2017 \$0.00							
2013 \$0.10							
2012 \$0.10 \$0.10 \$0.20							
2011 \$0.10 \$0.20							
Totals by Year: 2022 \$5.0							
Fund Total: \$33.1 District Total: \$33.1 Totals by Year: 2022 \$5.0 2021 \$10.3 2020 \$7.3 2019 \$7.2 2018 \$1.4 2017 \$0.0 2016 \$0.0 2013 \$0.3 2012 \$0.4							
District Total: \$33.1 Totals by Year: 2022						_	
Totals by Year: 2022 \$5.00 2021 \$10.3 2020 \$7.3 2019 \$7.2 2018 \$1.4 2017 \$0.00 2016 \$0.00 2013 \$0.3 2012 \$0.4					Fund	d Total:	\$33.17
2021 \$10.3 2020 \$7.3 2019 \$7.2 2018 \$1.4 2017 \$0.0 2016 \$0.0 2013 \$0.3 2012 \$0.4					Distric	t Total:	\$33.17
2020 \$7.3 2019 \$7.2 2018 \$1.4 2017 \$0.0 2016 \$0.0 2013 \$0.3 2012 \$0.4					Totals by Year:	2022	\$5.09
2019 \$7.2 2018 \$1.4 2017 \$0.0 2016 \$0.0 2013 \$0.3 2012 \$0.4						2021	\$10.35
2018 \$1.4 2017 \$0.0 2016 \$0.0 2013 \$0.3 2012 \$0.4						2020	\$7.32
2017 \$0.0 2016 \$0.0 2013 \$0.3 2012 \$0.4						2019	\$7.23
2017 \$0.0 2016 \$0.0 2013 \$0.3 2012 \$0.4						2018	\$1.42
2016 \$0.0 2013 \$0.3 2012 \$0.4						2017	\$0.09
2013 \$0.3 2012 \$0.4							\$0.01
2012 \$0.4							\$0.39
							\$0.43
=							\$0.42
2010 \$0.4							\$0.42



OREGOIN					
District	Fund	Account	Description	Year	Period Revenue
				Report Total:	\$817,361.90
				Totals by Year: 2023	\$402,642.03
				2022	\$66,558.18
				2021	\$117,957.23
				2020	\$89,012.41
				2019	\$90,040.67
				2018	\$20,415.02
				2017	\$1,325.24
				2016	\$149.60
				2015	\$12.93
				2014	\$13.77
				2013	\$5,481.88
				2012	\$5,944.75
				2011	\$5,745.57
				2010	\$5,900.31

(End of Report)

2009

2001

\$6,062.31

\$100.00